

Market Operations Report

Rana Mukerji

SENIOR VICE PRESIDENT - MARKET STRUCTURES, NYISO

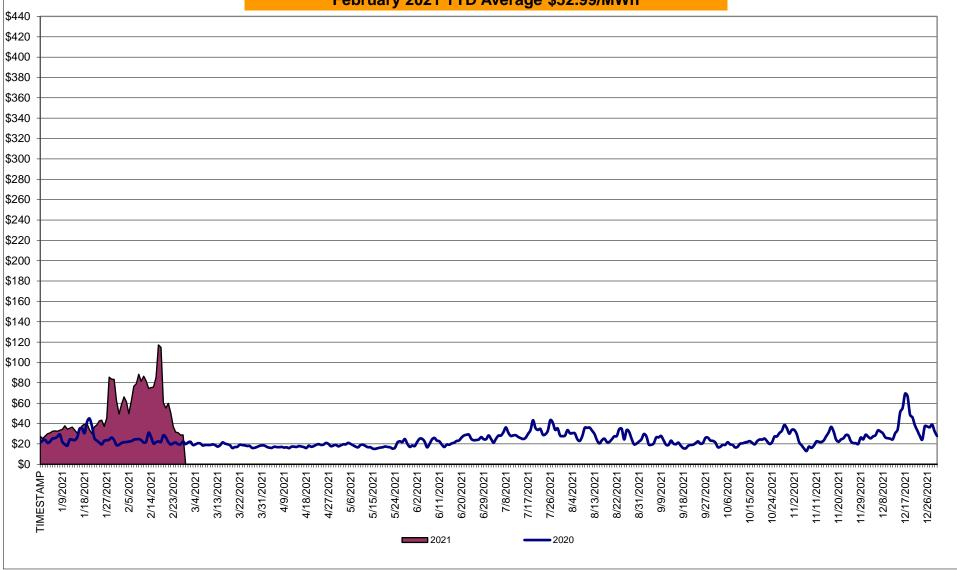
Business Issues Committee Meeting

March 17, 2021 Rensselaer, NY

Market Performance Highlights February 2021

- LBMP for February is \$63.70/MWh; higher than \$37.83/MWh in January 2021 and \$21.11/MWh in February 2020.
 - Day Ahead Load Weighted LBMPs and Real Time Load Weighted LBMPs are higher compared to January.
- February 2021 average year-to-date monthly cost of \$52.90/MWh is a 108% increase from \$25.40/MWh in February 2020.
- Average daily sendout is 434 GWh/day in February; higher than 427 GWh/day in January 2021 and 417 GWh/day in February 2020.
- Natural gas prices and distillate prices are higher compared to the previous month.
 - Natural Gas (Transco Z6 NY) was \$5.22/MMBtu, up from \$2.94/MMBtu in January.
 - Natural gas prices are up 179.8% year-over-year.
 - Jet Kerosene Gulf Coast was \$11.79/MMBtu, up from \$10.45/MMBtu in January.
 - Ultra Low Sulfur No.2 Diesel NY Harbor was \$12.71/MMBtu, up from \$11.17/MMBtu in January.
 - Distillate prices are up 6.2% year-over-year.
- Uplift per MWh is higher compared to the previous month.
 - Uplift (not including NYISO cost of operations) is (\$0.15)/MWh; higher than (\$0.31)/MWh in January.
 - Local Reliability Share is \$0.15/MWh, higher than \$0.09/MWh in January.
 - Statewide Share is (\$0.30)/MWh, higher than (\$0.40)/MWh in January.
 - TSA \$ per NYC MWh is \$0.00/MWh.
 - Total uplift costs (Schedule 1 components including NYISO Cost of Operations) are higher than January.

Daily NYISO Average Cost/MWh (Energy & Ancillary Services)* 2020 Annual Average \$25.62/MWh February 2020 YTD Average \$25.03/MWh February 2021 YTD Average \$52.99/MWh

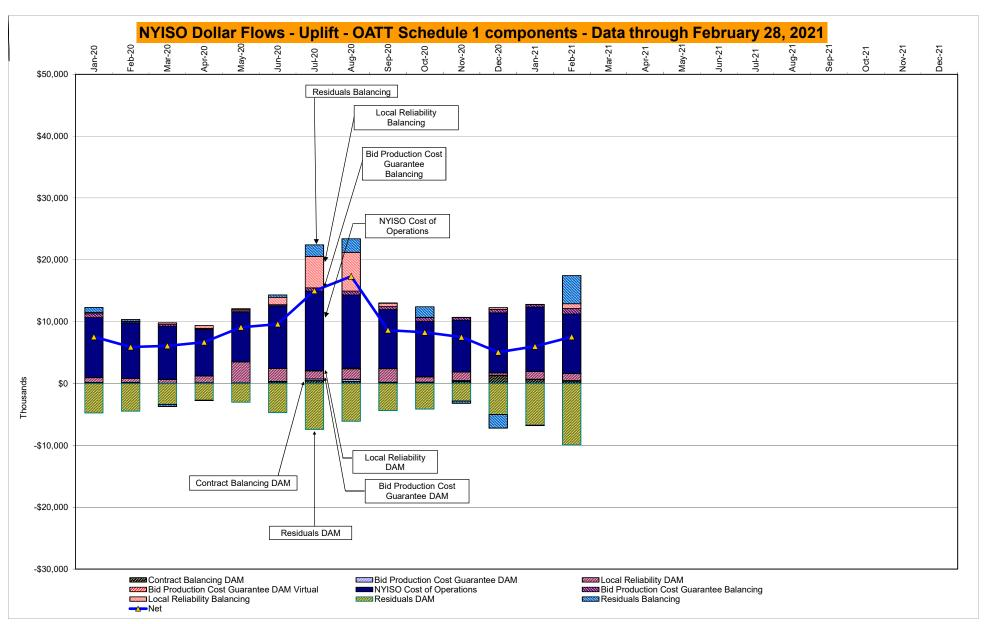


^{*} Excludes ICAP payments.

NYISO Average Cost/MWh (Energy and Ancillary Services) * from the LBMP Customer point of view

2021	<u>January</u>	<u>February</u>	<u>March</u>	<u>April</u>	<u>May</u>	<u>June</u>	<u>July</u>	<u>August</u>	<u>September</u>	<u>October</u>	<u>November</u>	<u>December</u>
LBMP	37.83	63.70		-	-		-	_	-			
NTAC	1.35	1.20										
Reserve	0.49	0.81										
Regulation	0.07	0.13										
NYISO Cost of Operations	0.74	0.74										
FERC Fee Recovery	0.08	0.09										
Uplift	(0.31)	(0.15)										
Uplift: Local Reliability Share	0.09	0.15										
Uplift: Statewide Share	(0.40)	(0.30)										
Voltage Support and Black Start _	0.43	0.43										
Avg Monthly Cost	40.61	66.87										
Avg YTD Cost	40.61	52.90										
TSA \$ per NYC MWh	0.00	0.00										
2020	<u>January</u>	February	<u>March</u>	<u>April</u>	<u>May</u>	<u>June</u>	<u>July</u>	<u>August</u>	September	<u>October</u>	November	December
LBMP	24.77	21.11	17.11	15.77	16.14	21.36	28.86	26.13	20.52	20.90	22.57	33.70
NTAC	0.91	0.70	0.86	0.91	1.05	0.95	1.24	1.03	0.78	0.84	1.05	1.35
Reserve	0.46	0.43	0.47	0.50	0.53	0.45	0.39	0.39	0.42	0.61	0.51	0.49
Regulation	0.09	0.08	0.09	0.08	0.10	0.08	0.06	0.07	0.09	0.11	0.09	0.08
NYISO Cost of Operations	0.68	0.69	0.68	0.66	0.71	0.74	0.76	0.75	0.74	0.73	0.69	0.70
FERC Fee Recovery	0.08	0.09	0.09	0.10	0.11	0.09	0.06	0.07	0.09	0.10	0.10	0.08
Uplift	(0.15)	(0.23)	(0.19)	(80.0)	0.09	(0.05)	0.07	0.17	(0.07)	(0.05)	(0.07)	(0.33)
Uplift: Local Reliability Share	0.07	0.06	0.07	0.14	0.32	0.24	0.38	0.50	0.22	0.08	0.12	0.05
Uplift: Statewide Share	(0.22)	(0.29)	(0.26)	(0.21)	(0.23)	(0.29)	(0.31)	(0.33)	(0.28)	(0.13)	(0.19)	(0.38)
Voltage Support and Black Start _	0.44	0.44	0.44	0.43	0.45	0.45	0.46	0.46	0.45	0.45	0.44	0.45
Avg Monthly Cost	27.29	23.32	19.55	18.38	19.16	24.09	31.91	29.07	23.03	23.70	25.40	36.52
Avg YTD Cost	27.29	25.40	23.48	22.38	21.82	22.21	24.11	24.88	24.69	24.62	24.68	25.70

^{*} Excludes ICAP payments. Market Mitigation and Analysis Prepared: 3/8/2021 12:27 PM



DAM Contract Balancing amounts are for payments made to generating units to make them whole for being dispatched below their Day-Ahead schedule, as a result of out-of-merit dispatches.

DAM Bid Production Cost Guarantees for Virtual Transactions are included in the chart and are shown from the inception of Virtual Transactions. These values are small and cannot be identified on the chart.

DAM residuals consist of both energy and loss revenue collections and payments. By design, there is a net over collection of revenues due to the difference between the marginal losses paid to generation and the average losses charged to loads.

NYISO Markets Transactions

<u>2021</u>	<u>January</u>	<u>February</u>	<u>March</u>	<u>April</u>	<u>May</u>	<u>June</u>	<u>July</u>	<u>August</u>	<u>September</u>	<u>October</u>	<u>November</u>	<u>December</u>
Day Ahead Market MWh	14,108,848	13,325,329										
DAM LSE Internal LBMP Energy Sales	60%	59%										
DAM External TC LBMP Energy Sales	5%	4%										
DAM Bilateral - Internal Bilaterals	31%	30%										
DAM Bilateral - Importl/Non-LBMP Market Bilaterals	1%	4%										
DAM Bilateral - Export/Non-LBMP Market Bilaterals	2%	2%										
DAM Bilateral - Wheel Through Bilaterals	2%	2%										
Balancing Energy Market MWh	29,179	-308,157										
Balancing Energy LSE Internal LBMP Energy Sales	-215%	-151%										
Balancing Energy External TC LBMP Energy Sales	374%	59%										
Balancing Energy Bilateral - Internal Bilaterals	49%	4%										
Balancing Energy Bilateral - Importl/Non-LBMP Market Bilaterals	0%	0%										
Balancing Energy Bilateral - Export/Non-LBMP Market Bilaterals	50%	5%										
Balancing Energy Bilateral - Wheel Through Bilaterals	-158%	-17%										
Transactions Summary												
LBMP	65%	62%										
Internal Bilaterals	31%	31%										
Import Bilaterals	1%	4%										
Export Bilaterals	2%	2%										
Wheels Through	2%	2%										
Market Share of Total Load												
Day Ahead Market	99.8%	102.4%										
Balancing Energy +	0.2%	-2.4%										
Total MWH												
Average Daily Energy Sendout/Month GWh	427	434										
Average Daily Energy Gendouvivionin GWII	721	707										
<u>2020</u>	<u>January</u>	<u>February</u>	<u>March</u>	<u>April</u>	<u>May</u>	<u>June</u>	<u>July</u>	August	September	<u>October</u>	November	December
2020 Day Ahead Market MWh	<u>January</u> 14,194,609	<u>February</u> 13,172,669	<u>March</u> 12,495,999	<u>April</u> 11,372,390	<u>May</u> 11,462,320	<u>June</u> 13,825,178	<u>July</u> 16,629,337	<u>August</u> 15,671,629	<u>September</u> 13,122,542	October 12,338,638	November 12,157,281	<u>December</u> 13,748,181
Day Ahead Market MWh					 -		 -		13,122,542			
Day Ahead Market MWh DAM LSE Internal LBMP Energy Sales	14,194,609	13,172,669	12,495,999	11,372,390	11,462,320	13,825,178	16,629,337	15,671,629		12,338,638	12,157,281	13,748,181
Day Ahead Market MWh	14,194,609 56% 6%	13,172,669 56%	12,495,999 59%	11,372,390 54%	11,462,320 55%	13,825,178 58% 3%	16,629,337 65% 2%	15,671,629 63%	13,122,542 60%	12,338,638 56%	12,157,281 57%	13,748,181 59% 5%
Day Ahead Market MWh DAM LSE Internal LBMP Energy Sales DAM External TC LBMP Energy Sales DAM Bilateral - Internal Bilaterals	14,194,609 56%	13,172,669 56% 5%	12,495,999 59% 5%	11,372,390 54% 7%	11,462,320 55% 4%	13,825,178 58%	16,629,337 65%	15,671,629 63% 4%	13,122,542 60% 4%	12,338,638 56% 5%	12,157,281 57% 5%	13,748,181 59% 5% 31%
Day Ahead Market MWh DAM LSE Internal LBMP Energy Sales DAM External TC LBMP Energy Sales DAM Bilateral - Internal Bilaterals DAM Bilateral - Importl/Non-LBMP Market Bilaterals	14,194,609 56% 6% 30% 5%	13,172,669 56% 5% 30% 5%	12,495,999 59% 5% 27% 6%	11,372,390 54% 7% 30% 6%	11,462,320 55% 4% 31% 6%	13,825,178 58% 3% 29% 5%	16,629,337 65% 2% 26% 3%	15,671,629 63% 4% 27% 3%	13,122,542 60% 4% 30% 2%	12,338,638 56% 5% 32% 3%	12,157,281 57% 5% 33% 3%	13,748,181 59% 5% 31% 2%
Day Ahead Market MWh DAM LSE Internal LBMP Energy Sales DAM External TC LBMP Energy Sales DAM Bilateral - Internal Bilaterals DAM Bilateral - Importl/Non-LBMP Market Bilaterals DAM Bilateral - Export/Non-LBMP Market Bilaterals	14,194,609 56% 6% 30% 5% 2%	13,172,669 56% 5% 30% 5% 2%	12,495,999 59% 5% 27% 6% 2%	11,372,390 54% 7% 30% 6% 2%	11,462,320 55% 4% 31% 6% 2%	13,825,178 58% 3% 29% 5% 2%	16,629,337 65% 2% 26% 3% 1%	15,671,629 63% 4% 27% 3% 2%	13,122,542 60% 4% 30% 2% 2%	12,338,638 56% 5% 32% 3% 2%	12,157,281 57% 5% 33% 3% 2%	13,748,181 59% 5% 31% 2% 2%
Day Ahead Market MWh DAM LSE Internal LBMP Energy Sales DAM External TC LBMP Energy Sales DAM Bilateral - Internal Bilaterals DAM Bilateral - Importl/Non-LBMP Market Bilaterals DAM Bilateral - Export/Non-LBMP Market Bilaterals DAM Bilateral - Wheel Through Bilaterals	14,194,609 56% 6% 30% 5% 2% 1%	13,172,669 56% 5% 30% 5% 2% 1%	12,495,999 59% 5% 27% 6% 2% 1%	11,372,390 54% 7% 30% 6% 2% 1%	11,462,320 55% 4% 31% 6% 2% 1%	13,825,178 58% 3% 29% 5% 2% 2%	16,629,337 65% 2% 26% 3% 1% 2%	15,671,629 63% 4% 27% 3% 2% 2%	13,122,542 60% 4% 30% 2% 2% 2%	12,338,638 56% 5% 32% 3% 2% 2%	12,157,281 57% 5% 33% 3% 2% 0%	13,748,181 59% 5% 31% 2% 2% 2%
Day Ahead Market MWh DAM LSE Internal LBMP Energy Sales DAM External TC LBMP Energy Sales DAM Bilateral - Internal Bilaterals DAM Bilateral - Importl/Non-LBMP Market Bilaterals DAM Bilateral - Export/Non-LBMP Market Bilaterals DAM Bilateral - Wheel Through Bilaterals Balancing Energy Market MWh	14,194,609 56% 6% 30% 5% 2% 1% -26,753	13,172,669 56% 5% 30% 5% 2% 1% -142,168	12,495,999 59% 5% 27% 6% 2% 1% 144,076	11,372,390 54% 7% 30% 6% 2% 1% 22,599	11,462,320 55% 4% 31% 6% 2% 1% -137,565	13,825,178 58% 3% 29% 5% 2% 2% -180,149	16,629,337 65% 2% 26% 3% 1% 2% 403,914	15,671,629 63% 4% 27% 3% 2% 2% 212,307	13,122,542 60% 4% 30% 2% 2% 2% -173,115	12,338,638 56% 5% 32% 3% 2% 2% -89,451	12,157,281 57% 5% 33% 3% 2% 0% -54,598	13,748,181 59% 5% 31% 2% 2% 2% 156,891
Day Ahead Market MWh DAM LSE Internal LBMP Energy Sales DAM External TC LBMP Energy Sales DAM Bilateral - Internal Bilaterals DAM Bilateral - Importl/Non-LBMP Market Bilaterals DAM Bilateral - Export/Non-LBMP Market Bilaterals DAM Bilateral - Wheel Through Bilaterals Balancing Energy Market MWh Balancing Energy LSE Internal LBMP Energy Sales	14,194,609 56% 6% 30% 5% 2% 1% -26,753 -1080%	13,172,669 56% 5% 30% 5% 2% 1% -142,168 -221%	12,495,999 59% 5% 27% 6% 2% 1% 144,076 -85%	11,372,390 54% 7% 30% 6% 2% 1% 22,599 -884%	11,462,320 55% 4% 31% 6% 2% 1% -137,565 -187%	13,825,178 58% 3% 29% 5% 2% 2% -180,149 -134%	16,629,337 65% 2% 26% 3% 1% 2% 403,914 85%	15,671,629 63% 4% 27% 3% 2% 2% 212,307 99%	13,122,542 60% 4% 30% 2% 2% 2% -173,115 -95%	12,338,638 56% 5% 32% 3% 2% 2% -89,451 -220%	12,157,281 57% 5% 33% 3% 2% 0% -54,598 -459%	13,748,181 59% 5% 31% 2% 2% 2% 2% 156,891 -12%
Day Ahead Market MWh DAM LSE Internal LBMP Energy Sales DAM External TC LBMP Energy Sales DAM Bilateral - Internal Bilaterals DAM Bilateral - Importl/Non-LBMP Market Bilaterals DAM Bilateral - Export/Non-LBMP Market Bilaterals DAM Bilateral - Wheel Through Bilaterals Balancing Energy Market MWh Balancing Energy LSE Internal LBMP Energy Sales Balancing Energy External TC LBMP Energy Sales	14,194,609 56% 6% 30% 5% 2% 1% -26,753 -1080% 1156%	13,172,669 56% 5% 30% 5% 2% 1% -142,168 -221% 181%	12,495,999 59% 5% 27% 6% 2% 1% 144,076 -85% 240%	11,372,390 54% 7% 30% 6% 2% 1% 22,599 -884% 1233%	11,462,320 55% 4% 31% 6% 2% 1% -137,565 -187% 137%	13,825,178 58% 3% 29% 5% 2% 2% -180,149 -134% 99%	16,629,337 65% 2% 26% 3% 1% 2% 403,914 85% 35%	15,671,629 63% 4% 27% 3% 2% 2% 212,307 99% 43%	13,122,542 60% 4% 30% 2% 2% 2% -173,115 -95% 104%	12,338,638 56% 5% 32% 3% 2% 2% 2% -89,451 -220% 187%	12,157,281 57% 5% 33% 3% 2% 0% -54,598 -459% 382%	13,748,181 59% 5% 31% 2% 2% 2% 156,891 -12% 107%
Day Ahead Market MWh DAM LSE Internal LBMP Energy Sales DAM External TC LBMP Energy Sales DAM Bilateral - Internal Bilaterals DAM Bilateral - Importl/Non-LBMP Market Bilaterals DAM Bilateral - Export/Non-LBMP Market Bilaterals DAM Bilateral - Wheel Through Bilaterals Balancing Energy Market MWh Balancing Energy LSE Internal LBMP Energy Sales Balancing Energy External TC LBMP Energy Sales Balancing Energy Bilateral - Internal Bilaterals	14,194,609 56% 6% 30% 5% 2% 1% -26,753 -1080% 1156% 62%	13,172,669 56% 5% 30% 5% 2% 1% -142,168 -221% 181% 5%	12,495,999 59% 5% 27% 6% 2% 1% 144,076 -85% 240% 12%	11,372,390 54% 7% 30% 6% 2% 1% 22,599 -884% 1233% 55%	11,462,320 55% 4% 31% 6% 2% 1% -137,565 -187% 137% 12%	13,825,178 58% 3% 29% 5% 2% 2% -180,149 -134% 99% 7%	16,629,337 65% 2% 26% 3% 1% 2% 403,914 85% 35% 2%	15,671,629 63% 4% 27% 3% 2% 2% 212,307 99% 43% 1%	13,122,542 60% 4% 30% 2% 2% 2% -173,115 -95% 104% 0%	12,338,638 56% 5% 32% 3% 2% 2% -89,451 -220% 187% 4%	12,157,281 57% 5% 33% 3% 2% 0% -54,598 -459% 382% 3%	13,748,181 59% 5% 31% 2% 2% 2% 2% 156,891 -12% 107% 7%
Day Ahead Market MWh DAM LSE Internal LBMP Energy Sales DAM External TC LBMP Energy Sales DAM Bilateral - Internal Bilaterals DAM Bilateral - Importl/Non-LBMP Market Bilaterals DAM Bilateral - Export/Non-LBMP Market Bilaterals DAM Bilateral - Wheel Through Bilaterals Balancing Energy Market MWh Balancing Energy LSE Internal LBMP Energy Sales Balancing Energy External TC LBMP Energy Sales Balancing Energy Bilateral - Internal Bilaterals Balancing Energy Bilateral - Importl/Non-LBMP Market Bilaterals	14,194,609 56% 6% 30% 5% 2% 1% -26,753 -1080% 1156% 62% 0%	13,172,669 56% 5% 30% 5% 2% 1% -142,168 -221% 181% 5% 0%	12,495,999 59% 5% 27% 6% 2% 1% 144,076 -85% 240% 12% 0%	11,372,390 54% 7% 30% 6% 2% 1% 22,599 -884% 1233% 55% 0%	11,462,320 55% 4% 31% 6% 2% 1% -137,565 -187% 137% 12% 0%	13,825,178 58% 3% 29% 5% 2% 2% -180,149 -134% 99% 7% 0%	16,629,337 65% 2% 26% 3% 1% 2% 403,914 85% 35% 2% 0%	15,671,629 63% 4% 27% 3% 2% 2% 212,307 99% 43% 1% 0%	13,122,542 60% 4% 30% 2% 2% 2% -173,115 -95% 104% 0%	12,338,638 56% 5% 32% 3% 2% 2% 2% -89,451 -220% 187% 4% 20%	12,157,281 57% 5% 33% 3% 2% 0% -54,598 -459% 382% 3% 9%	13,748,181 59% 5% 31% 2% 2% 2% 156,891 -12% 107% 7% 6%
Day Ahead Market MWh DAM LSE Internal LBMP Energy Sales DAM External TC LBMP Energy Sales DAM Bilateral - Internal Bilaterals DAM Bilateral - Importl/Non-LBMP Market Bilaterals DAM Bilateral - Export/Non-LBMP Market Bilaterals DAM Bilateral - Wheel Through Bilaterals Balancing Energy Market MWh Balancing Energy LSE Internal LBMP Energy Sales Balancing Energy External TC LBMP Energy Sales Balancing Energy Bilateral - Internal Bilaterals Balancing Energy Bilateral - Importl/Non-LBMP Market Bilaterals Balancing Energy Bilateral - Export/Non-LBMP Market Bilaterals	14,194,609 56% 6% 30% 5% 2% 1% -26,753 -1080% 1156% 62% 0% 127%	13,172,669 56% 5% 30% 5% 2% 1% -142,168 -221% 181% 5% 0% 16%	12,495,999 59% 5% 27% 6% 2% 1% 144,076 -85% 240% 12% 0% 18%	11,372,390 54% 7% 30% 6% 2% 1% 22,599 -884% 1233% 55% 0% 92%	11,462,320 55% 4% 31% 6% 2% 1% -137,565 -187% 137% 12% 0% 12%	13,825,178 58% 3% 29% 5% 2% 2% -180,149 -134% 99% 7% 0% 5%	16,629,337 65% 2% 26% 3% 1% 2% 403,914 85% 35% 2% 0% 2%	15,671,629 63% 4% 27% 3% 2% 2% 212,307 99% 43% 1% 0% 4%	13,122,542 60% 4% 30% 2% 2% 2% -173,115 -95% 104% 0% 0% 7%	12,338,638 56% 5% 32% 3% 2% 2% -89,451 -220% 187% 4% 20% 17%	12,157,281 57% 5% 33% 3% 2% 0% -54,598 -459% 382% 3% 9% 33%	13,748,181 59% 5% 31% 2% 2% 2% 156,891 -12% 107% 7% 6% 11%
Day Ahead Market MWh DAM LSE Internal LBMP Energy Sales DAM External TC LBMP Energy Sales DAM Bilateral - Internal Bilaterals DAM Bilateral - Importl/Non-LBMP Market Bilaterals DAM Bilateral - Export/Non-LBMP Market Bilaterals DAM Bilateral - Wheel Through Bilaterals Balancing Energy Market MWh Balancing Energy LSE Internal LBMP Energy Sales Balancing Energy External TC LBMP Energy Sales Balancing Energy Bilateral - Internal Bilaterals Balancing Energy Bilateral - Importl/Non-LBMP Market Bilaterals Balancing Energy Bilateral - Export/Non-LBMP Market Bilaterals Balancing Energy Bilateral - Wheel Through Bilaterals	14,194,609 56% 6% 30% 5% 2% 1% -26,753 -1080% 1156% 62% 0%	13,172,669 56% 5% 30% 5% 2% 1% -142,168 -221% 181% 5% 0%	12,495,999 59% 5% 27% 6% 2% 1% 144,076 -85% 240% 12% 0%	11,372,390 54% 7% 30% 6% 2% 1% 22,599 -884% 1233% 55% 0%	11,462,320 55% 4% 31% 6% 2% 1% -137,565 -187% 137% 12% 0%	13,825,178 58% 3% 29% 5% 2% 2% -180,149 -134% 99% 7% 0%	16,629,337 65% 2% 26% 3% 1% 2% 403,914 85% 35% 2% 0%	15,671,629 63% 4% 27% 3% 2% 2% 212,307 99% 43% 1% 0%	13,122,542 60% 4% 30% 2% 2% 2% -173,115 -95% 104% 0%	12,338,638 56% 5% 32% 3% 2% 2% 2% -89,451 -220% 187% 4% 20%	12,157,281 57% 5% 33% 3% 2% 0% -54,598 -459% 382% 3% 9%	13,748,181 59% 5% 31% 2% 2% 2% 156,891 -12% 107% 7% 6%
Day Ahead Market MWh DAM LSE Internal LBMP Energy Sales DAM External TC LBMP Energy Sales DAM Bilateral - Internal Bilaterals DAM Bilateral - Importl/Non-LBMP Market Bilaterals DAM Bilateral - Export/Non-LBMP Market Bilaterals DAM Bilateral - Wheel Through Bilaterals DAM Bilateral - Wheel Through Bilaterals Balancing Energy Market MWh Balancing Energy LSE Internal LBMP Energy Sales Balancing Energy External TC LBMP Energy Sales Balancing Energy Bilateral - Internal Bilaterals Balancing Energy Bilateral - Importl/Non-LBMP Market Bilaterals Balancing Energy Bilateral - Export/Non-LBMP Market Bilaterals Balancing Energy Bilateral - Wheel Through Bilaterals Transactions Summary	14,194,609 56% 6% 30% 5% 2% 1% -26,753 -1080% 1156% 62% 0% 127% -365%	13,172,669 56% 5% 30% 5% 2% 1% -142,168 -221% 181% 5% 0% 16% -81%	12,495,999 59% 5% 27% 6% 2% 1% 144,076 -85% 240% 12% 0% 18% -85%	11,372,390 54% 7% 30% 6% 2% 1% 22,599 -884% 1233% 55% 0% 92% -396%	11,462,320 55% 4% 31% 6% 2% 1% -137,565 -187% 137% 12% 0% 12% -74%	13,825,178 58% 3% 29% 5% 2% 2% -180,149 -134% 99% 7% 0% 5% -77%	16,629,337 65% 2% 26% 3% 1% 2% 403,914 85% 35% 2% 0% 2% -24%	15,671,629 63% 4% 27% 3% 2% 2% 212,307 99% 43% 1% 0% 4% -46%	13,122,542 60% 4% 30% 2% 2% 2% -173,115 -95% 104% 0% 0% 7% -116%	12,338,638 56% 5% 32% 3% 2% 2% -89,451 -220% 187% 4% 20% 17% -107%	12,157,281 57% 5% 33% 3% 2% 0% -54,598 -459% 382% 3% 9% 33% -69%	13,748,181 59% 5% 31% 2% 2% 2% 156,891 -12% 107% 7% 6% 11% -19%
Day Ahead Market MWh DAM LSE Internal LBMP Energy Sales DAM External TC LBMP Energy Sales DAM Bilateral - Internal Bilaterals DAM Bilateral - Importl/Non-LBMP Market Bilaterals DAM Bilateral - Export/Non-LBMP Market Bilaterals DAM Bilateral - Wheel Through Bilaterals Balancing Energy Market MWh Balancing Energy LSE Internal LBMP Energy Sales Balancing Energy External TC LBMP Energy Sales Balancing Energy Bilateral - Internal Bilaterals Balancing Energy Bilateral - Importl/Non-LBMP Market Bilaterals Balancing Energy Bilateral - Export/Non-LBMP Market Bilaterals Balancing Energy Bilateral - Wheel Through Bilaterals Transactions Summary LBMP	14,194,609 56% 6% 30% 5% 2% 1% -26,753 -1080% 1156% 62% 0% 127% -365%	13,172,669 56% 5% 30% 5% 2% 1% -142,168 -221% 181% 5% 0% 16% -81%	12,495,999 59% 5% 27% 6% 2% 1% 144,076 -85% 240% 12% 0% 18% -85%	11,372,390 54% 7% 30% 6% 2% 1% 22,599 -884% 1233% 55% 0% 92% -396%	11,462,320 55% 4% 31% 6% 2% 1% -137,565 -187% 137% 12% 0% 12% -74%	13,825,178 58% 3% 29% 5% 2% 2% -180,149 -134% 99% 7% 0% 5% -77%	16,629,337 65% 2% 26% 3% 1% 2% 403,914 85% 35% 2% 0% 2% -24%	15,671,629 63% 4% 27% 3% 2% 2% 212,307 99% 43% 1% 0% 4% -46%	13,122,542 60% 4% 30% 2% 2% 2% -173,115 -95% 104% 0% 7% -116%	12,338,638 56% 5% 32% 3% 2% 2% -89,451 -220% 187% 4% 20% 17% -107%	12,157,281 57% 5% 33% 3% 2% 0% -54,598 -459% 382% 3% 9% 33% -69%	13,748,181 59% 5% 31% 2% 2% 2% 156,891 -12% 107% 6% 11% -19%
Day Ahead Market MWh DAM LSE Internal LBMP Energy Sales DAM External TC LBMP Energy Sales DAM Bilateral - Internal Bilaterals DAM Bilateral - Importl/Non-LBMP Market Bilaterals DAM Bilateral - Export/Non-LBMP Market Bilaterals DAM Bilateral - Wheel Through Bilaterals Balancing Energy Market MWh Balancing Energy LSE Internal LBMP Energy Sales Balancing Energy External TC LBMP Energy Sales Balancing Energy Bilateral - Internal Bilaterals Balancing Energy Bilateral - Importl/Non-LBMP Market Bilaterals Balancing Energy Bilateral - Export/Non-LBMP Market Bilaterals Balancing Energy Bilateral - Wheel Through Bilaterals Transactions Summary LBMP Internal Bilaterals	14,194,609 56% 6% 30% 5% 2% 1% -26,753 -1080% 1156% 62% 0% 127% -365%	13,172,669 56% 5% 30% 5% 2% 1% -142,168 -221% 181% 5% 0% 16% -81% 62% 31%	12,495,999 59% 5% 27% 6% 2% 1% 144,076 -85% 240% 12% 0% 18% -85%	11,372,390 54% 7% 30% 6% 2% 1% 22,599 -884% 1233% 55% 0% 92% -396% 61% 30%	11,462,320 55% 4% 31% 6% 2% 1% -137,565 -187% 137% 12% 0% 12% -74% 59% 32%	13,825,178 58% 3% 29% 5% 2% 2% -180,149 -134% 99% 7% 0% 5% -77%	16,629,337 65% 2% 26% 3% 1% 2% 403,914 85% 35% 2% 0% 2% -24%	15,671,629 63% 4% 27% 3% 2% 2% 212,307 99% 43% 1% 0% 4% -46%	13,122,542 60% 4% 30% 2% 2% 2% -173,115 -95% 104% 0% 0% 7% -116%	12,338,638 56% 5% 32% 3% 2% 2% -89,451 -220% 187% 4% 20% 17% -107% 61% 32%	12,157,281 57% 5% 33% 3% 2% 0% -54,598 -459% 382% 3% 9% 33% -69% 62% 33%	13,748,181 59% 5% 31% 2% 2% 2% 156,891 -12% 107% 7% 6% 11% -19% 64% 31%
Day Ahead Market MWh DAM LSE Internal LBMP Energy Sales DAM External TC LBMP Energy Sales DAM Bilateral - Internal Bilaterals DAM Bilateral - Importl/Non-LBMP Market Bilaterals DAM Bilateral - Export/Non-LBMP Market Bilaterals DAM Bilateral - Wheel Through Bilaterals Balancing Energy Market MWh Balancing Energy LSE Internal LBMP Energy Sales Balancing Energy External TC LBMP Energy Sales Balancing Energy Bilateral - Internal Bilaterals Balancing Energy Bilateral - Export/Non-LBMP Market Bilaterals Balancing Energy Bilateral - Export/Non-LBMP Market Bilaterals Balancing Energy Bilateral - Wheel Through Bilaterals Transactions Summary LBMP Internal Bilaterals Import Bilaterals	14,194,609 56% 6% 30% 5% 2% 1% -26,753 -1080% 1156% 62% 0% 127% -365% 62% 31% 5%	13,172,669 56% 5% 30% 5% 2% 1% -142,168 -221% 181% 5% 0% 16% -81% 62% 31% 5%	12,495,999 59% 5% 27% 6% 2% 1% 144,076 -85% 240% 12% 0% 18% -85% 65% 27% 6%	11,372,390 54% 7% 30% 6% 2% 1% 22,599 -884% 1233% 55% 0% 92% -396% 61% 30% 6%	11,462,320 55% 4% 31% 6% 2% 1% -137,565 -187% 137% 12% 0% 12% -74% 59% 32% 6%	13,825,178 58% 3% 29% 5% 2% 2% -180,149 -134% 99% 7% 0% 5% -77% 62% 30% 5%	16,629,337 65% 2% 26% 3% 1% 2% 403,914 85% 35% 2% 0% 2% -24% 68% 26% 3%	15,671,629 63% 4% 27% 3% 2% 2% 212,307 99% 43% 1% 0% 4% -46% 67% 27% 3%	13,122,542 60% 4% 30% 2% 2% 2% -173,115 -95% 104% 0% 7% -116% 64% 31% 2%	12,338,638 56% 5% 32% 3% 2% 2% -89,451 -220% 187% 4% 20% 17% -107% 61% 32% 3%	12,157,281 57% 5% 33% 3% 2% 0% -54,598 -459% 382% 3% 9% 33% -69% 62% 33% 33%	13,748,181 59% 5% 31% 2% 2% 2% 156,891 -12% 107% 6% 11% -19% 64% 31% 2%
Day Ahead Market MWh DAM LSE Internal LBMP Energy Sales DAM External TC LBMP Energy Sales DAM Bilateral - Internal Bilaterals DAM Bilateral - Importl/Non-LBMP Market Bilaterals DAM Bilateral - Export/Non-LBMP Market Bilaterals DAM Bilateral - Wheel Through Bilaterals Balancing Energy Market MWh Balancing Energy LSE Internal LBMP Energy Sales Balancing Energy External TC LBMP Energy Sales Balancing Energy Bilateral - Internal Bilaterals Balancing Energy Bilateral - Importl/Non-LBMP Market Bilaterals Balancing Energy Bilateral - Export/Non-LBMP Market Bilaterals Balancing Energy Bilateral - Wheel Through Bilaterals Transactions Summary LBMP Internal Bilaterals Import Bilaterals Export Bilaterals	14,194,609 56% 6% 30% 5% 2% 1% -26,753 -1080% 1156% 62% 0% 127% -365% 62% 31% 5% 2%	13,172,669 56% 5% 30% 5% 2% 1% -142,168 -221% 181% 5% 0% 16% -81% 62% 31% 5% 2%	12,495,999 59% 5% 27% 6% 2% 1% 144,076 -85% 240% 12% 0% 18% -85% 65% 27% 6% 2%	11,372,390 54% 7% 30% 6% 2% 1% 22,599 -884% 1233% 55% 0% 92% -396% 61% 30% 6% 2%	11,462,320 55% 4% 31% 6% 2% 1% -137,565 -187% 137% 12% 0% 12% -74% 59% 32% 6% 2%	13,825,178 58% 3% 29% 5% 2% 2% -180,149 -134% 99% 7% 0% 5% -77% 62% 30% 5% 2%	16,629,337 65% 2% 26% 3% 1% 2% 403,914 85% 35% 2% 0% 2% -24% 68% 26% 3% 1%	15,671,629 63% 4% 27% 3% 2% 2% 212,307 99% 43% 1% 0% 4% -46% 67% 27% 3% 2%	13,122,542 60% 4% 30% 2% 2% 2% -173,115 -95% 104% 0% 7% -116% 64% 31% 2% 2%	12,338,638 56% 5% 32% 3% 2% 2% -89,451 -220% 187% 4% 20% 17% -107% 61% 32% 3% 2%	12,157,281 57% 5% 33% 2% 0% -54,598 -459% 382% 3% 9% 33% -69% 62% 33% 33% 2%	13,748,181 59% 5% 31% 2% 2% 2% 156,891 -12% 107% 7% 6% 11% -19% 64% 31% 2% 2%
Day Ahead Market MWh DAM LSE Internal LBMP Energy Sales DAM External TC LBMP Energy Sales DAM Bilateral - Internal Bilaterals DAM Bilateral - Importl/Non-LBMP Market Bilaterals DAM Bilateral - Export/Non-LBMP Market Bilaterals DAM Bilateral - Wheel Through Bilaterals Balancing Energy Market MWh Balancing Energy LSE Internal LBMP Energy Sales Balancing Energy External TC LBMP Energy Sales Balancing Energy Bilateral - Internal Bilaterals Balancing Energy Bilateral - Export/Non-LBMP Market Bilaterals Balancing Energy Bilateral - Wheel Through Bilaterals Balancing Energy Bilateral - Wheel Through Bilaterals Transactions Summary LBMP Internal Bilaterals Import Bilaterals Export Bilaterals Export Bilaterals Wheels Through	14,194,609 56% 6% 30% 5% 2% 1% -26,753 -1080% 1156% 62% 0% 127% -365% 62% 31% 5%	13,172,669 56% 5% 30% 5% 2% 1% -142,168 -221% 181% 5% 0% 16% -81% 62% 31% 5%	12,495,999 59% 5% 27% 6% 2% 1% 144,076 -85% 240% 12% 0% 18% -85% 65% 27% 6%	11,372,390 54% 7% 30% 6% 2% 1% 22,599 -884% 1233% 55% 0% 92% -396% 61% 30% 6%	11,462,320 55% 4% 31% 6% 2% 1% -137,565 -187% 137% 12% 0% 12% -74% 59% 32% 6%	13,825,178 58% 3% 29% 5% 2% 2% -180,149 -134% 99% 7% 0% 5% -77% 62% 30% 5%	16,629,337 65% 2% 26% 3% 1% 2% 403,914 85% 35% 2% 0% 2% -24% 68% 26% 3%	15,671,629 63% 4% 27% 3% 2% 2% 212,307 99% 43% 1% 0% 4% -46% 67% 27% 3%	13,122,542 60% 4% 30% 2% 2% 2% -173,115 -95% 104% 0% 7% -116% 64% 31% 2%	12,338,638 56% 5% 32% 3% 2% 2% -89,451 -220% 187% 4% 20% 17% -107% 61% 32% 3%	12,157,281 57% 5% 33% 3% 2% 0% -54,598 -459% 382% 3% 9% 33% -69% 62% 33% 33%	13,748,181 59% 5% 31% 2% 2% 2% 156,891 -12% 107% 6% 11% -19% 64% 31% 2%
Day Ahead Market MWh DAM LSE Internal LBMP Energy Sales DAM External TC LBMP Energy Sales DAM Bilateral - Internal Bilaterals DAM Bilateral - Importl/Non-LBMP Market Bilaterals DAM Bilateral - Export/Non-LBMP Market Bilaterals DAM Bilateral - Wheel Through Bilaterals Balancing Energy Market MWh Balancing Energy LSE Internal LBMP Energy Sales Balancing Energy External TC LBMP Energy Sales Balancing Energy Bilateral - Internal Bilaterals Balancing Energy Bilateral - Export/Non-LBMP Market Bilaterals Balancing Energy Bilateral - Export/Non-LBMP Market Bilaterals Balancing Energy Bilateral - Wheel Through Bilaterals Transactions Summary LBMP Internal Bilaterals Import Bilaterals Export Bilaterals Export Bilaterals Mheels Through Market Share of Total Load	14,194,609 56% 6% 30% 5% 2% 1% -26,753 -1080% 1156% 62% 0% 127% -365% 62% 31% 5% 2% 0%	13,172,669 56% 5% 30% 5% 2% 1% -142,168 -221% 181% 5% 0% 16% -81% 62% 31% 5% 2% 1%	12,495,999 59% 5% 27% 6% 2% 1% 144,076 -85% 240% 12% 0% 18% -85% 65% 27% 6% 2% 0%	11,372,390 54% 7% 30% 6% 2% 1% 22,599 -884% 1233% 55% 0% 92% -396% 61% 30% 6% 2% 0%	11,462,320 55% 4% 31% 6% 2% 1% -137,565 -187% 137% 12% 0% 12% -74% 59% 32% 6% 2% 0%	13,825,178 58% 3% 29% 5% 2% 2% -180,149 -134% 99% 7% 0% 5% -77% 62% 30% 5% 2% 1%	16,629,337 65% 2% 26% 3% 1% 2% 403,914 85% 35% 2% 0% -24% 68% 26% 3% 1% 1%	15,671,629 63% 4% 27% 3% 2% 2% 212,307 99% 43% 1% 0% 4% -46% 67% 27% 3% 2% 1%	13,122,542 60% 4% 30% 2% 2% 2% -173,115 -95% 104% 0% 7% -116% 64% 31% 2% 2% 1%	12,338,638 56% 5% 32% 3% 2% 2% -89,451 -220% 187% 4% 20% 17% -107% 61% 32% 3% 2% 2% 2%	12,157,281 57% 5% 33% 2% 0% -54,598 -459% 382% 3% 9% 33% -69% 62% 33% 3% 2% 0%	13,748,181 59% 5% 31% 2% 2% 2% 156,891 -12% 107% 6% 11% -19% 64% 31% 2% 2% 2% 2%
Day Ahead Market MWh DAM LSE Internal LBMP Energy Sales DAM External TC LBMP Energy Sales DAM Bilateral - Internal Bilaterals DAM Bilateral - Export/Non-LBMP Market Bilaterals DAM Bilateral - Export/Non-LBMP Market Bilaterals DAM Bilateral - Wheel Through Bilaterals Balancing Energy Market MWh Balancing Energy LSE Internal LBMP Energy Sales Balancing Energy External TC LBMP Energy Sales Balancing Energy Bilateral - Internal Bilaterals Balancing Energy Bilateral - Importl/Non-LBMP Market Bilaterals Balancing Energy Bilateral - Export/Non-LBMP Market Bilaterals Balancing Energy Bilateral - Wheel Through Bilaterals Transactions Summary LBMP Internal Bilaterals Import Bilaterals Export Bilaterals Export Bilaterals Mheels Through Market Share of Total Load Day Ahead Market	14,194,609 56% 6% 30% 5% 2% 1% -26,753 -1080% 1156% 62% 0% 127% -365% 62% 31% 5% 2% 0%	13,172,669 56% 5% 30% 5% 2% 1% -142,168 -221% 181% 5% 0% 16% -81% 62% 31% 5% 2% 1%	12,495,999 59% 5% 27% 6% 2% 1% 144,076 -85% 240% 12% 0% 18% -85% 65% 27% 6% 27% 6% 2% 0%	11,372,390 54% 7% 30% 6% 2% 1% 22,599 -884% 1233% 55% 0% 92% -396% 61% 30% 6% 2% 0%	11,462,320 55% 4% 31% 6% 2% 1% -137,565 -187% 12% 0% 12% -74% 59% 32% 6% 2% 0% 101.2%	13,825,178 58% 3% 29% 5% 2% 2% -180,149 -134% 99% 7% 0% 5% -77% 62% 30% 5% 2% 1%	16,629,337 65% 2% 26% 3% 1% 2% 403,914 85% 35% 2% 0% 22% -24% 68% 36% 37% 1% 1%	15,671,629 63% 4% 27% 3% 2% 2% 212,307 99% 43% 1% 0% 4% -46% 67% 27% 3% 2% 1%	13,122,542 60% 4% 30% 2% 2% 2% -173,115 -95% 104% 0% 7% -116% 64% 31% 2% 2% 1%	12,338,638 56% 5% 32% 3% 2% 2% -89,451 -220% 187% 4% 20% 17% -107% 61% 32% 3% 2% 2% 2%	12,157,281 57% 5% 33% 2% 0% -54,598 -459% 382% 3% 9% 33% -69% 62% 33% 3% 2% 0%	13,748,181 59% 5% 31% 2% 2% 2% 156,891 -12% 107% 7% 6% 11% -19% 64% 31% 2% 2% 2% 2% 2%
Day Ahead Market MWh DAM LSE Internal LBMP Energy Sales DAM External TC LBMP Energy Sales DAM Bilateral - Internal Bilaterals DAM Bilateral - Importl/Non-LBMP Market Bilaterals DAM Bilateral - Export/Non-LBMP Market Bilaterals DAM Bilateral - Wheel Through Bilaterals Balancing Energy Market MWh Balancing Energy LSE Internal LBMP Energy Sales Balancing Energy External TC LBMP Energy Sales Balancing Energy Bilateral - Internal Bilaterals Balancing Energy Bilateral - Importl/Non-LBMP Market Bilaterals Balancing Energy Bilateral - Export/Non-LBMP Market Bilaterals Balancing Energy Bilateral - Wheel Through Bilaterals Transactions Summary LBMP Internal Bilaterals Import Bilaterals Export Bilaterals Export Bilaterals Wheels Through Market Share of Total Load Day Ahead Market Balancing Energy +	14,194,609 56% 6% 30% 5% 2% 1% -26,753 -1080% 1156% 62% 0% 127% -365% 62% 31% 5% 2% 0% 100.2% -0.2%	13,172,669 56% 5% 30% 5% 2% 1% -142,168 -221% 181% 5% 0% 16% -81% 62% 31% 5% 2% 1% 101.1% -1.1%	12,495,999 59% 5% 27% 6% 2% 1% 144,076 -85% 240% 12% 0% 18% -85% 65% 27% 6% 27% 6% 2% 0% 98.9% 1.1%	11,372,390 54% 7% 30% 6% 2% 1% 22,599 -884% 1233% 55% 0% 92% -396% 61% 30% 6% 2% 0% 99.8% 0.2%	11,462,320 55% 4% 31% 6% 2% 1% -137,565 -187% 137% 12% 0% 12% -74% 59% 32% 6% 2% 0% 101.2% -1.2%	13,825,178 58% 3% 29% 5% 2% 2% -180,149 -134% 99% 7% 0% 5% -77% 62% 30% 5% 2% 1% 101.3% -1.3%	16,629,337 65% 2% 26% 3% 1% 2% 403,914 85% 35% 2% 0% -24% 68% 26% 3% 1% 1%	15,671,629 63% 4% 27% 3% 2% 2% 212,307 99% 43% 1% 0% 44% -46% 27% 3% 27% 3% 2% 1%	13,122,542 60% 4% 30% 2% 2% 2% -173,115 -95% 104% 0% -7% -116% 64% 31% 2% 2% 1%	12,338,638 56% 5% 32% 3% 2% 2% -89,451 -220% 187% 4% 20% 17% -107% 61% 32% 3% 2% 2% 2% 2%	12,157,281 57% 5% 33% 2% 0% -54,598 -459% 382% 3% 9% 33% -69% 62% 33% 3% 2% 0% 100.5% -0.5%	13,748,181 59% 5% 31% 2% 2% 2% 156,891 -12% 107% 6% 11% -19% 64% 31% 2% 2% 2% 2% 2% 1.1%
Day Ahead Market MWh DAM LSE Internal LBMP Energy Sales DAM External TC LBMP Energy Sales DAM Bilateral - Internal Bilaterals DAM Bilateral - Export/Non-LBMP Market Bilaterals DAM Bilateral - Export/Non-LBMP Market Bilaterals DAM Bilateral - Wheel Through Bilaterals Balancing Energy Market MWh Balancing Energy LSE Internal LBMP Energy Sales Balancing Energy External TC LBMP Energy Sales Balancing Energy Bilateral - Internal Bilaterals Balancing Energy Bilateral - Importl/Non-LBMP Market Bilaterals Balancing Energy Bilateral - Export/Non-LBMP Market Bilaterals Balancing Energy Bilateral - Wheel Through Bilaterals Transactions Summary LBMP Internal Bilaterals Import Bilaterals Export Bilaterals Export Bilaterals Mheels Through Market Share of Total Load Day Ahead Market	14,194,609 56% 6% 30% 5% 2% 1% -26,753 -1080% 1156% 62% 0% 127% -365% 62% 31% 5% 2% 0%	13,172,669 56% 5% 30% 5% 2% 1% -142,168 -221% 181% 5% 0% 16% -81% 62% 31% 5% 2% 1%	12,495,999 59% 5% 27% 6% 2% 1% 144,076 -85% 240% 12% 0% 18% -85% 65% 27% 6% 27% 6% 2% 0%	11,372,390 54% 7% 30% 6% 2% 1% 22,599 -884% 1233% 55% 0% 92% -396% 61% 30% 6% 2% 0%	11,462,320 55% 4% 31% 6% 2% 1% -137,565 -187% 12% 0% 12% -74% 59% 32% 6% 2% 0% 101.2%	13,825,178 58% 3% 29% 5% 2% 2% -180,149 -134% 99% 7% 0% 5% -77% 62% 30% 5% 2% 1% 101.3% -1.3%	16,629,337 65% 2% 26% 3% 1% 2% 403,914 85% 35% 2% 0% 22% -24% 68% 36% 37% 1% 1%	15,671,629 63% 4% 27% 3% 2% 2% 212,307 99% 43% 1% 0% 4% -46% 67% 27% 3% 2% 1%	13,122,542 60% 4% 30% 2% 2% 2% -173,115 -95% 104% 0% 7% -116% 64% 31% 2% 2% 1%	12,338,638 56% 5% 32% 3% 2% 2% -89,451 -220% 187% 4% 20% 17% -107% 61% 32% 3% 2% 2% 2%	12,157,281 57% 5% 33% 2% 0% -54,598 -459% 382% 3% 9% 33% -69% 62% 33% 3% 2% 0%	13,748,181 59% 5% 31% 2% 2% 2% 156,891 -12% 107% 7% 6% 11% -19% 64% 31% 2% 2% 2% 2% 2%

⁺ Balancing Energy: Load(MW) purchased at Real Time LBMP.

Virtual Transactions are not reflected in this chart.

Notes: Percent totals may not equal 100% due to rounding.

^{*} The signs for the detail section intuitively reflect the direction of power flow eliminating the use of double negatives when Balancing Energy is negative.

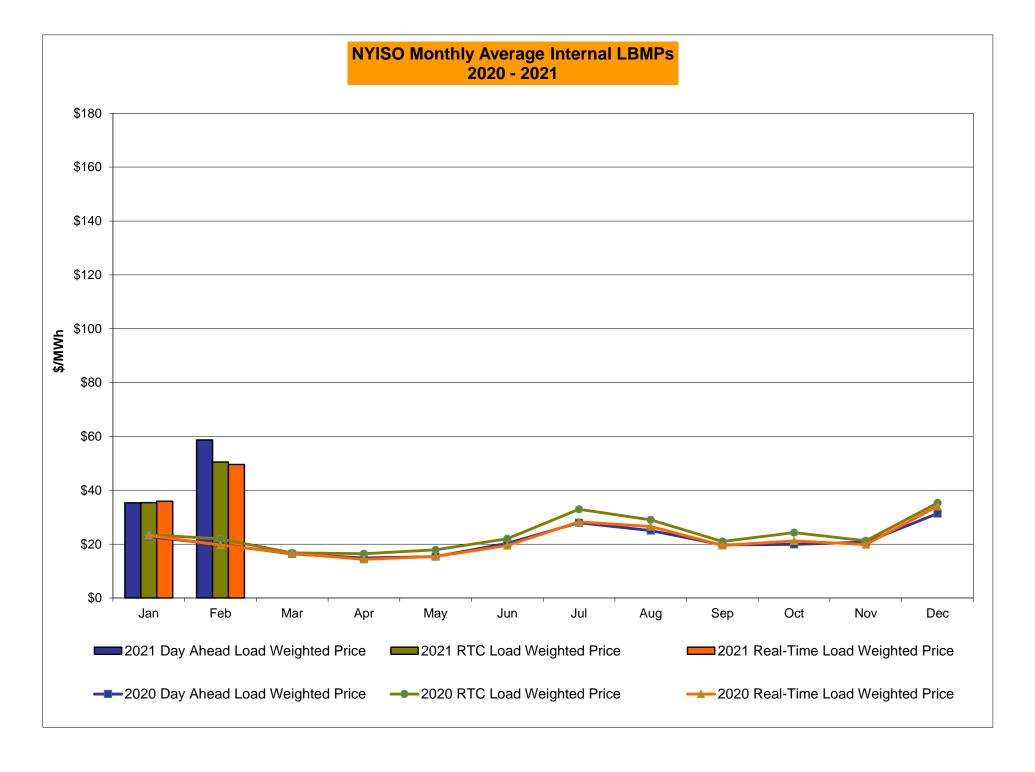
NYISO Markets 2021 Energy Statistics

	<u>January</u>	<u>February</u>	<u>March</u>	<u>April</u>	<u>May</u>	<u>June</u>	<u>July</u>	August September	October November Decem
DAY AHEAD LBMP									
Price *	\$34.37	\$57.30							
Standard Deviation	\$14.58	\$24.48							
Load Weighted Price **	\$35.31	\$58.67							
RTC LBMP									
Price *	\$34.32	\$49.25							
Standard Deviation	\$20.93	\$23.34							
Load Weighted Price **	\$35.40	\$50.48							
REAL TIME LBMP									
Price *	\$34.59	\$48.22							
Standard Deviation	\$29.47	\$26.46							
Load Weighted Price **	\$35.89	\$49.57							
Average Daily Energy Sendout/Month GWh	427	434							

NYISO Markets 2020 Energy Statistics

DAY AHEAD LBMP	<u>January</u>	<u>February</u>	March	<u>April</u>	May	<u>June</u>	<u>July</u>	<u>August</u>	<u>September</u>	October	November [<u>December</u>
Price *	\$22.11	\$19.48	\$16.07	\$14.67	\$14.97	\$19.15	\$26.30	\$23.61	\$18.88	\$19.40	\$20.07	\$30.45
Standard Deviation	\$7.43	\$4.45	\$3.21	\$2.71	\$3.55	\$6.40	\$10.45	\$8.56	\$5.41	\$6.36	\$7.15	\$12.35
Load Weighted Price **	\$22.77	\$19.84	\$16.36	\$14.86	\$15.37	\$20.28	\$27.94	\$25.01	\$19.72	\$19.91	\$20.75	\$31.36
RTC LBMP												
Price *	\$22.86	\$21.48	\$16.48	\$16.23	\$17.46	\$20.84	\$30.70	\$26.86	\$19.90	\$23.35	\$20.39	\$34.01
Standard Deviation	\$9.33	\$53.30	\$4.84	\$5.17	\$8.61	\$11.26	\$17.92	\$17.17	\$11.37	\$14.44	\$14.19	\$25.41
Load Weighted Price **	\$23.50	\$21.94	\$16.74	\$16.44	\$17.89	\$22.01	\$32.92	\$29.01	\$20.99	\$24.25	\$21.23	\$35.28
REAL TIME LBMP												
Price *	\$22.53	\$19.29	\$16.24	\$14.14	\$14.90	\$18.35	\$26.56	\$24.68	\$18.63	\$20.44	\$18.96	\$32.72
Standard Deviation	\$11.90	\$8.68	\$7.48	\$6.98	\$8.35	\$9.33	\$16.45	\$13.95	\$7.15	\$12.01	\$12.66	\$24.29
Load Weighted Price **	\$23.20	\$19.68	\$16.58	\$14.35	\$15.42	\$19.46	\$28.27	\$26.53	\$19.54	\$21.15	\$19.84	\$34.04
Average Daily Energy Sendout/Month GWh	423	417	375	344	345	430	530	489	408	367	377	417

^{*} Average zonal load weighted prices.
** Average zonal load weighted prices, load weighted in each hour.

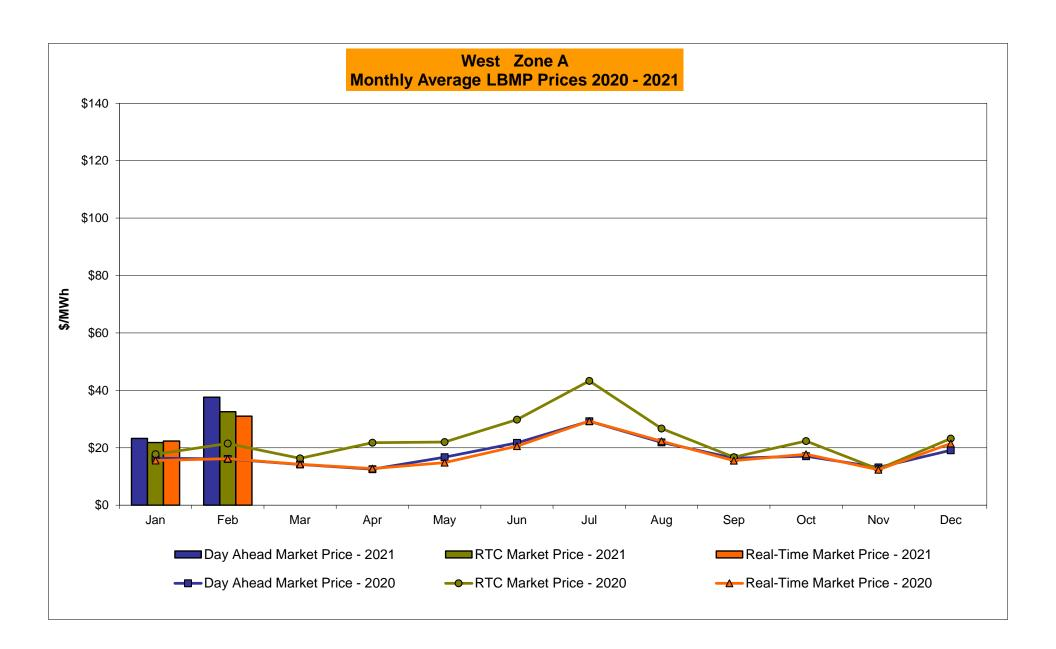


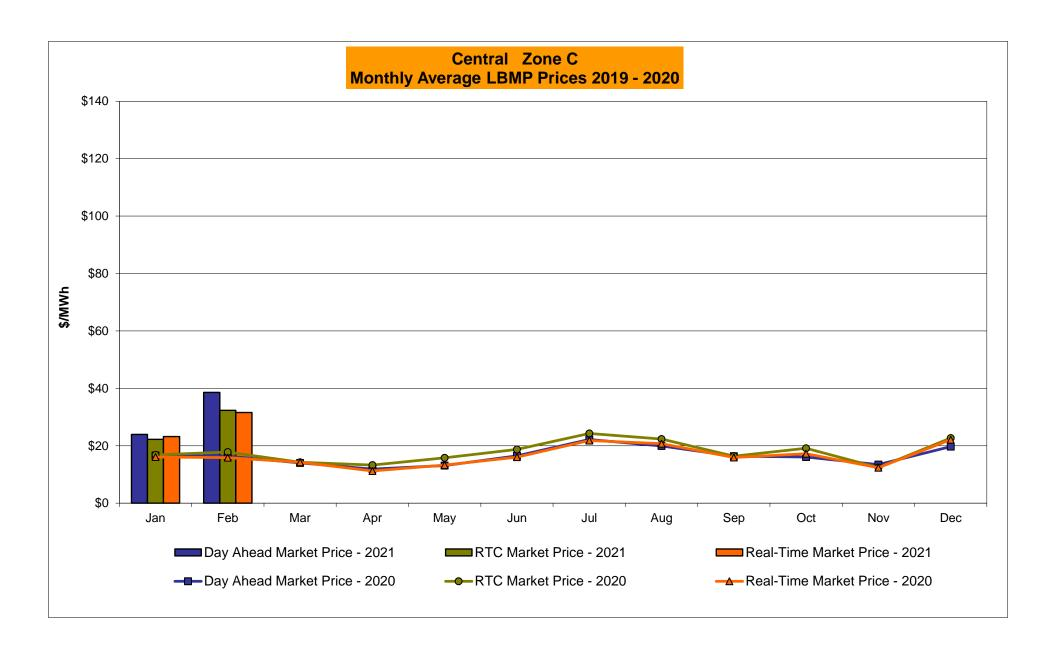
February 2021 Zonal LBMP Statistics for NYISO (\$/MWh)

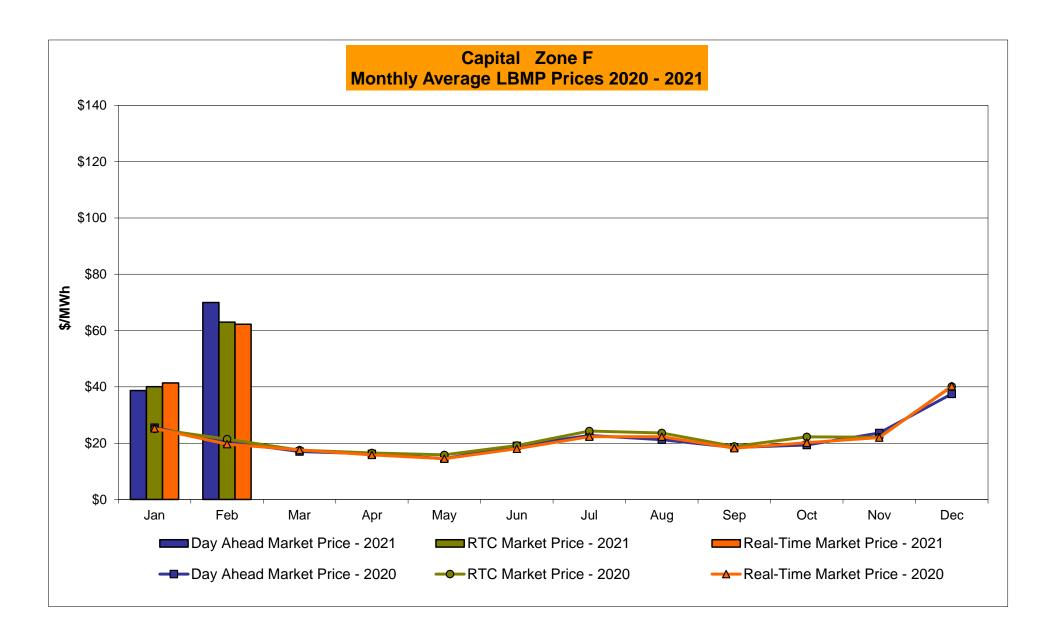
	WEST	GENESEE	NORTH	CENTRAL	MOHAWK VALLEY	CAPITAL	HUDSON VALLEY	MILLWOOD	DUNWOODIE	NEW YORK CITY	LONG ISLAND
	Zone A	Zone B	Zone D	Zone C	Zone E	Zone F	Zone G	Zone H	Zone I	Zone J	Zone K
DAY AHEAD LBMP											
Unweighted Price *	37.61	36.66	33.28	38.58	40.09	69.97	61.05	62.22	62.10	64.78	81.92
Standard Deviation	23.49	23.77	25.34	24.17	25.05	25.34	23.81	24.94	24.91	26.71	30.43
RTC LBMP											
Unweighted Price *	32.54	30.56	28.35	32.32	34.02	62.96	50.83	51.59	51.48	52.63	78.62
Standard Deviation	25.19	23.40	26.02	23.77	24.80	31.93	22.00	22.24	22.28	23.95	67.98
REAL TIME LBMP											
Unweighted Price *	31.01	29.94	27.13	31.56	32.89	62.24	51.31	52.11	52.01	53.34	73.20
Standard Deviation	35.46	35.99	40.09	35.41	36.15	42.55	26.49	26.86	26.85	28.46	45.62
		HADBU	HADBO			CDOSS					
	ONTADIO	HYDRO	HYDRO		NEW/	CROSS	NODTUDODT				
	ONTARIO	QUEBEC	QUEBEC	P.IM	NEW ENGLAND	SOUND	NORTHPORT-	NEPTLINE	I INDEN VET	HUDSON	Dennison
	ONTARIO IESO	QUEBEC		РЈМ	NEW ENGLAND	SOUND CABLE	NORWALK	NEPTUNE Controllable	LINDEN VFT	HUDSON	Dennison Controllable
		QUEBEC	QUEBEC	PJM <u>Zone P</u>		SOUND		NEPTUNE Controllable Line	LINDEN VFT Controllable Line	HUDSON Controllable Line	Dennison Controllable Line
DAY AHEAD LBMP	IESO	QUEBEC (Wheel)	QUEBEC (Import/Export)		ENGLAND	SOUND CABLE Controllable	NORWALK Controllable	Controllable	<u>Controllable</u>	<u>Controllable</u>	Controllable
DAY AHEAD LBMP Unweighted Price *	IESO	QUEBEC (Wheel)	QUEBEC (Import/Export)		ENGLAND	SOUND CABLE Controllable	NORWALK Controllable	Controllable	<u>Controllable</u>	<u>Controllable</u>	Controllable
	IESO Zone O	QUEBEC (Wheel) Zone M	QUEBEC (Import/Export) Zone M	Zone P	ENGLAND Zone N	SOUND CABLE Controllable Line	NORWALK Controllable Line	Controllable Line	Controllable Line	Controllable Line	Controllable Line
Unweighted Price *	Zone O 35.83	QUEBEC (Wheel) Zone M 33.11	QUEBEC (Import/Export) Zone M 33.11	Zone P 35.83	Zone N 71.01	SOUND CABLE Controllable Line 49.79	NORWALK Controllable Line 81.92	Controllable Line 76.46	Controllable Line 32.68	Controllable Line 62.82	Controllable Line 81.46
Unweighted Price * Standard Deviation	Zone O 35.83	QUEBEC (Wheel) Zone M 33.11	QUEBEC (Import/Export) Zone M 33.11	Zone P 35.83	Zone N 71.01	SOUND CABLE Controllable Line 49.79	NORWALK Controllable Line 81.92	Controllable Line 76.46	Controllable Line 32.68	Controllable Line 62.82	Controllable Line 81.46
Unweighted Price * Standard Deviation RTC LBMP	Zone O 35.83 22.72	QUEBEC (Wheel) Zone M 33.11 25.15	QUEBEC (Import/Export) Zone M 33.11 25.15	Zone P 35.83 22.72	Zone N 71.01 26.57	SOUND CABLE Controllable Line 49.79 22.31	NORWALK Controllable Line 81.92 30.41	Controllable Line 76.46 29.39	Controllable Line 32.68 24.84	Controllable Line 62.82 25.76	Controllable Line 81.46 30.17
Unweighted Price * Standard Deviation RTC LBMP Unweighted Price * Standard Deviation REAL TIME LBMP	28.66 21.13	QUEBEC (Wheel) Zone M 33.11 25.15 24.20 26.44	QUEBEC (Import/Export) Zone M 33.11 25.15 24.20 26.44	Zone P 35.83 22.72 28.66 21.13	Zone N 71.01 26.57 69.42 32.85	SOUND CABLE Controllable Line 49.79 22.31 41.66 20.71	NORWALK Controllable Line 81.92 30.41 78.53 68.08	76.46 29.39 77.77 67.71	28.09 25.60	Controllable Line 62.82 25.76 51.98 23.81	81.46 30.17 78.28 67.87
Unweighted Price * Standard Deviation RTC LBMP Unweighted Price * Standard Deviation	28.66	QUEBEC (Wheel) Zone M 33.11 25.15	QUEBEC (Import/Export) Zone M 33.11 25.15	Zone P 35.83 22.72	Zone N 71.01 26.57	SOUND CABLE Controllable Line 49.79 22.31	NORWALK Controllable Line 81.92 30.41	76.46 29.39	28.09	Controllable Line 62.82 25.76	200 Eline 81.46 30.17 88.28

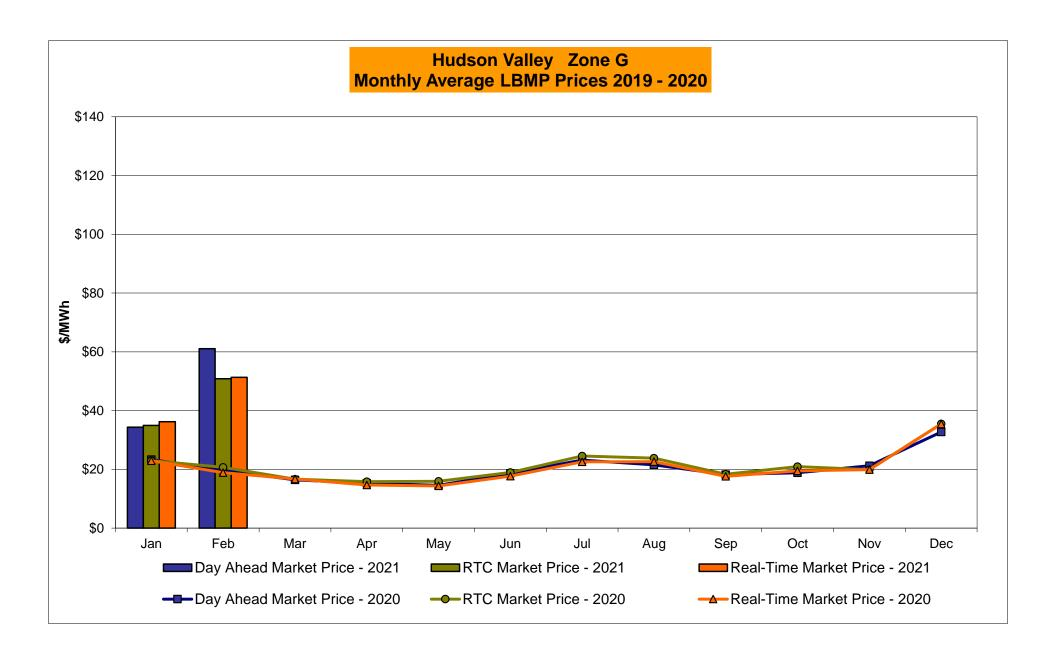
Market Mitigation and Analysis Prepared: 3/8/2021 12:24 PM

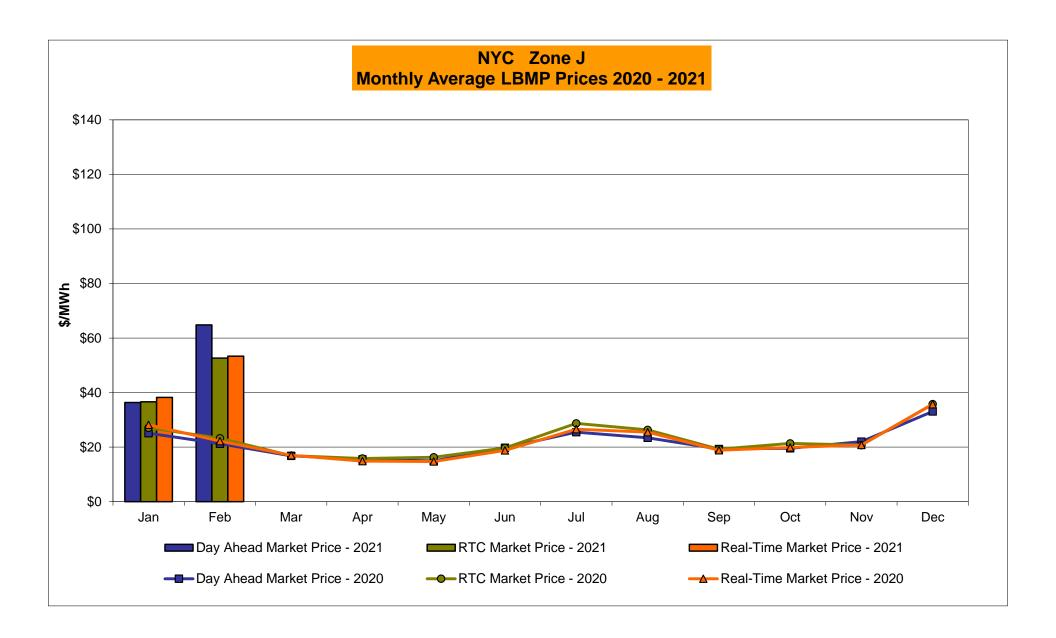
^{*} Straight LBMP averages

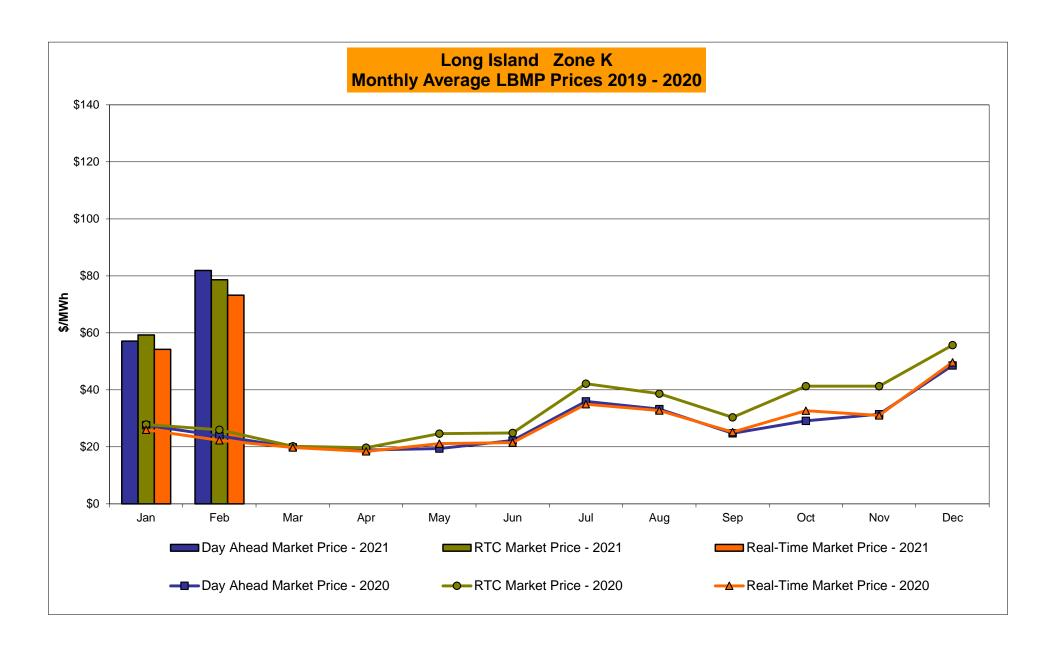


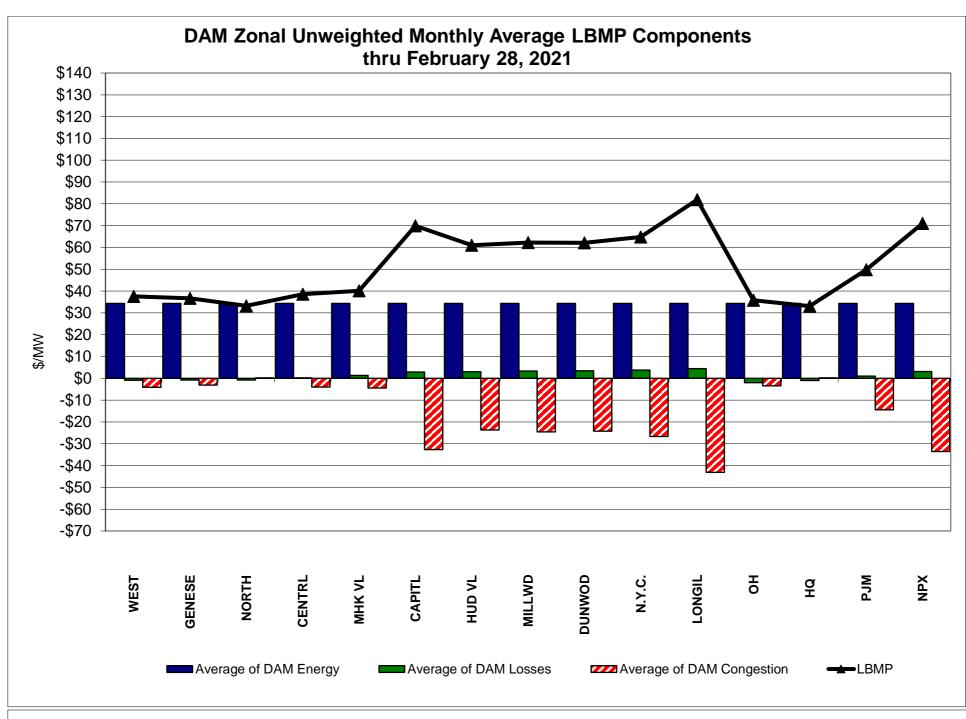


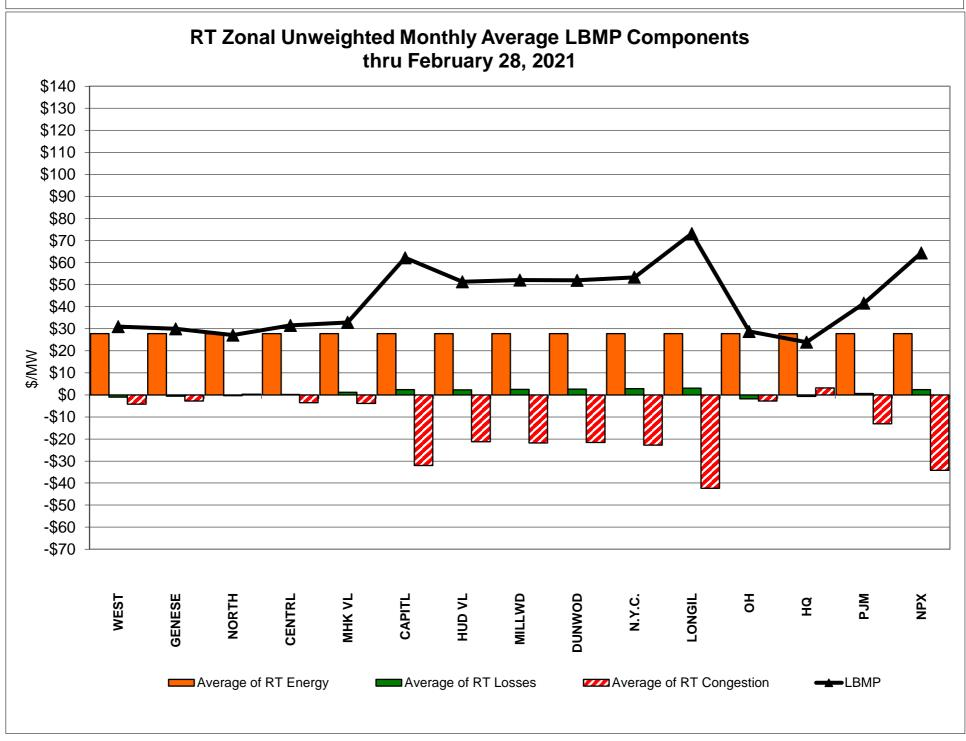




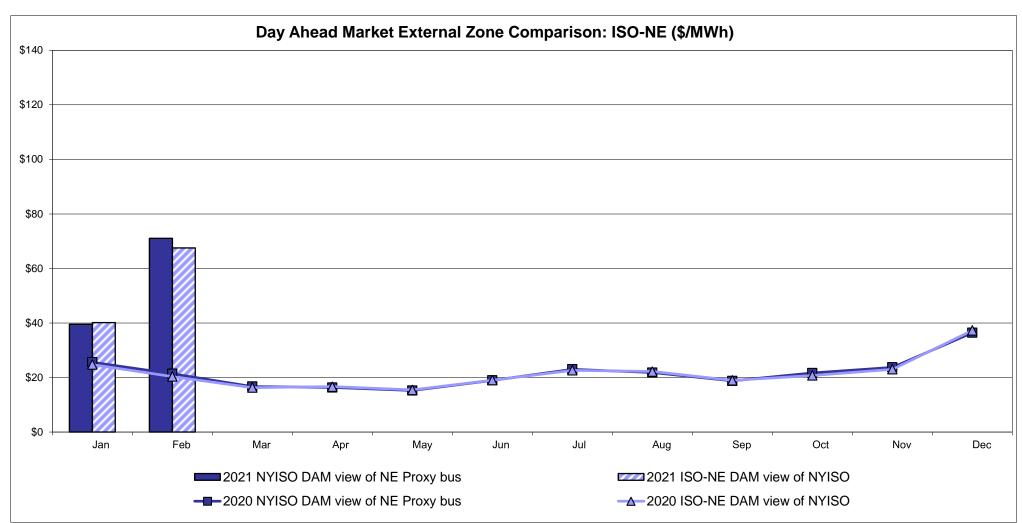


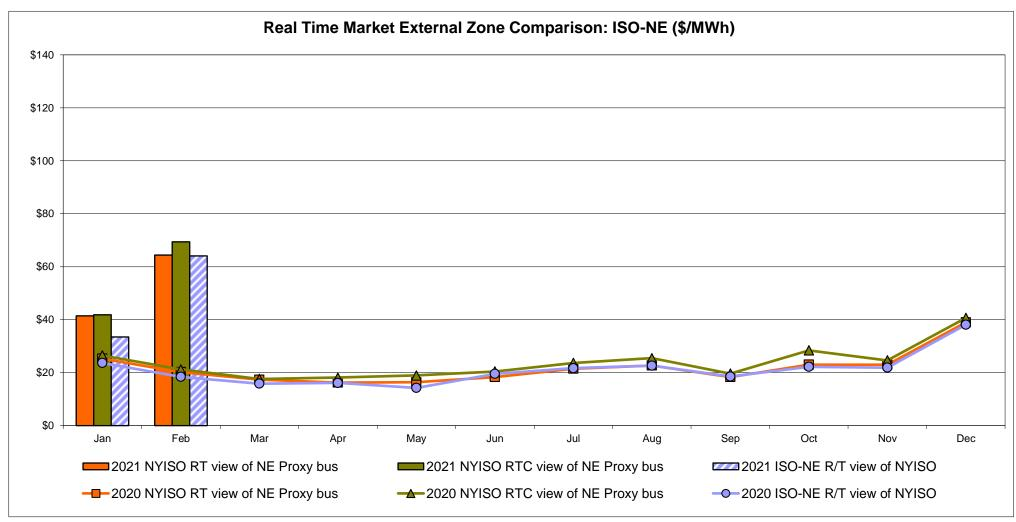




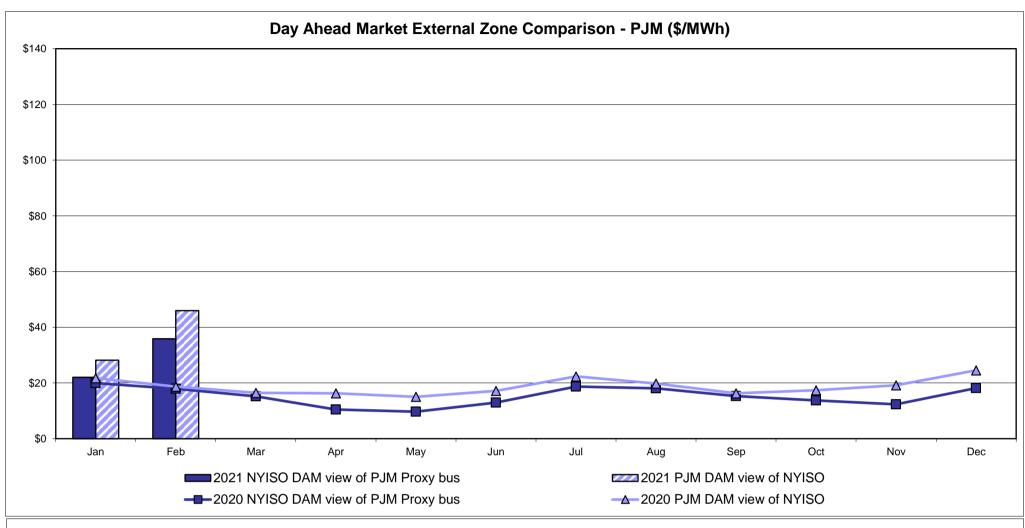


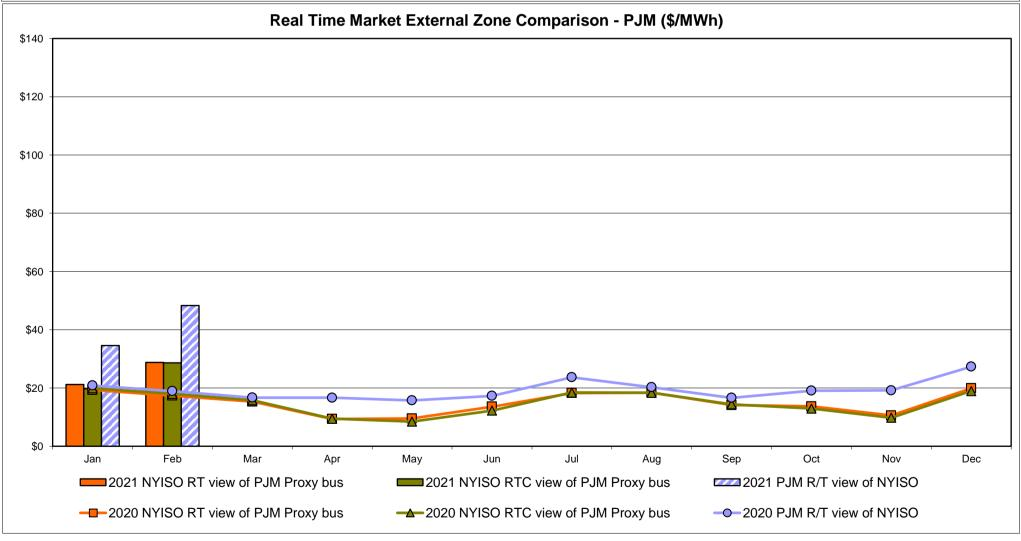
External Comparison ISO-New England



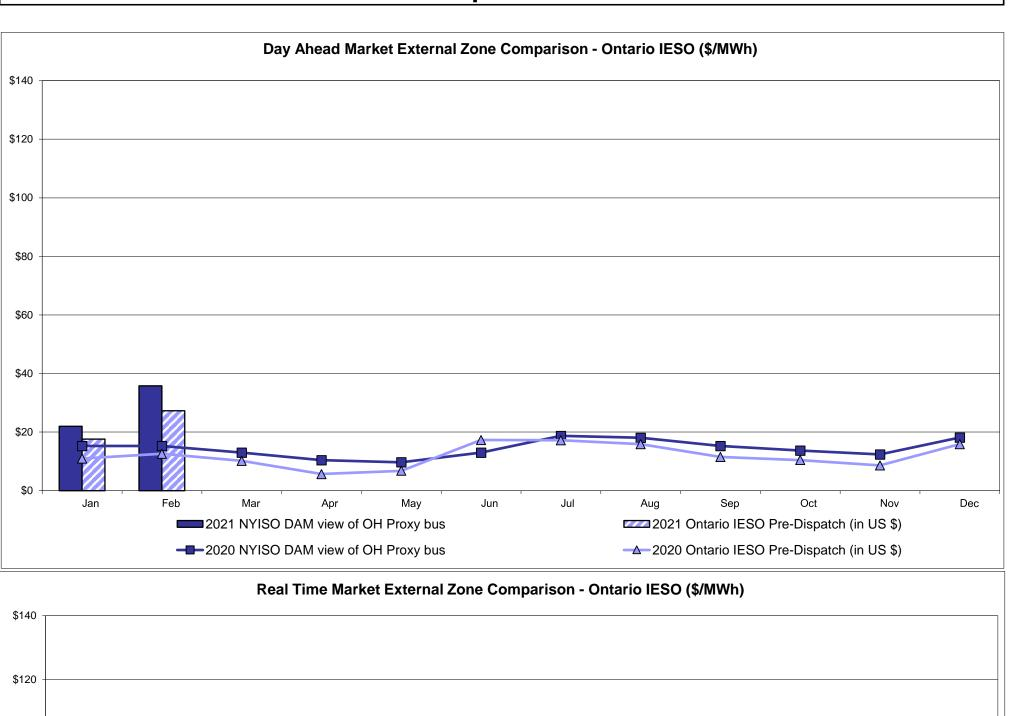


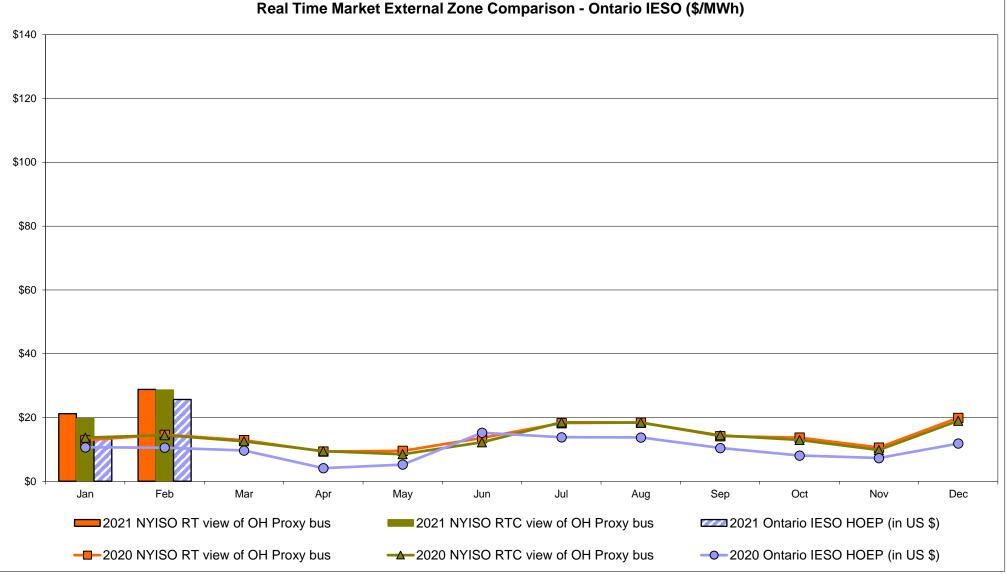
External Comparison PJM





External Comparison Ontario IESO

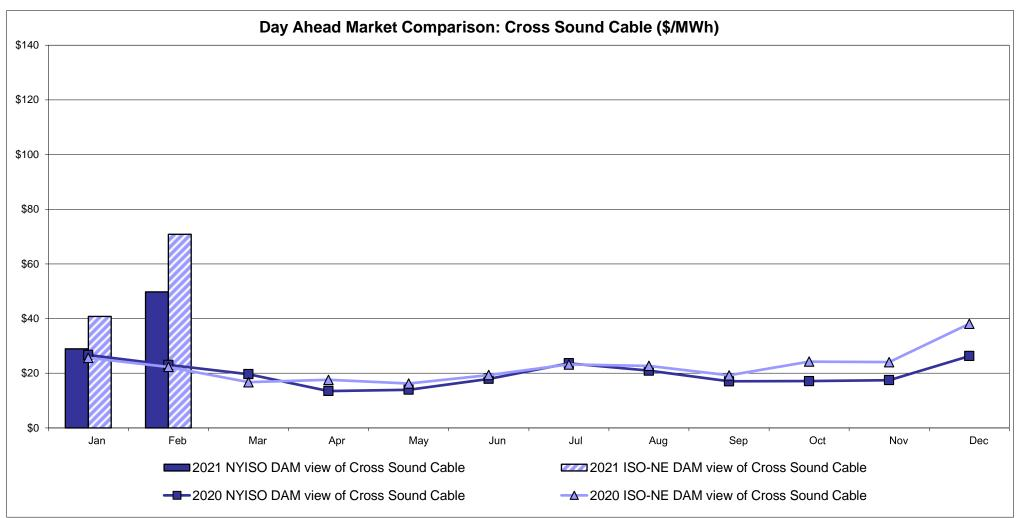


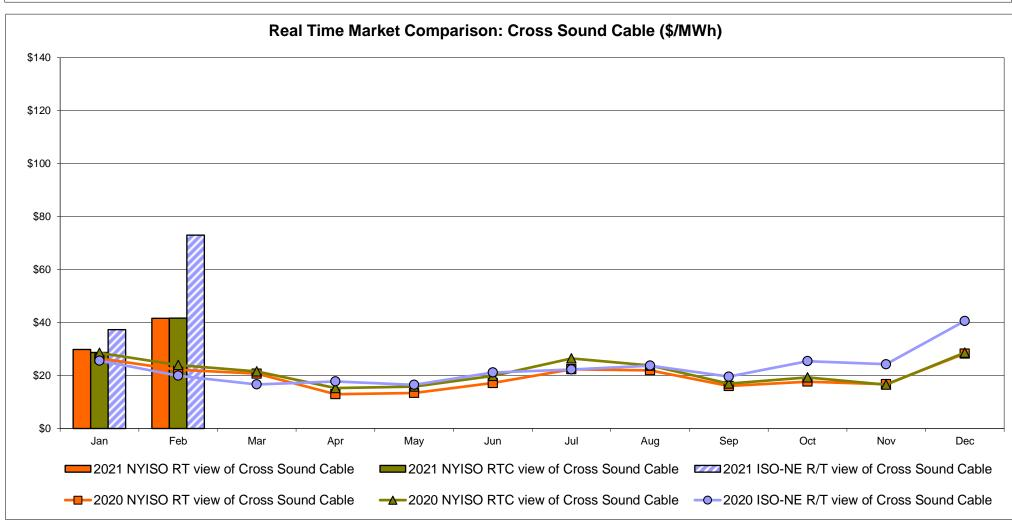


Notes: Exchange factor used for February 2021 was 0.787649653434152 to US

HOEP: Hourly Ontario Energy Price Pre-Dispatch: Projected Energy Price

External Controllable Line: Cross Sound Cable (New England)





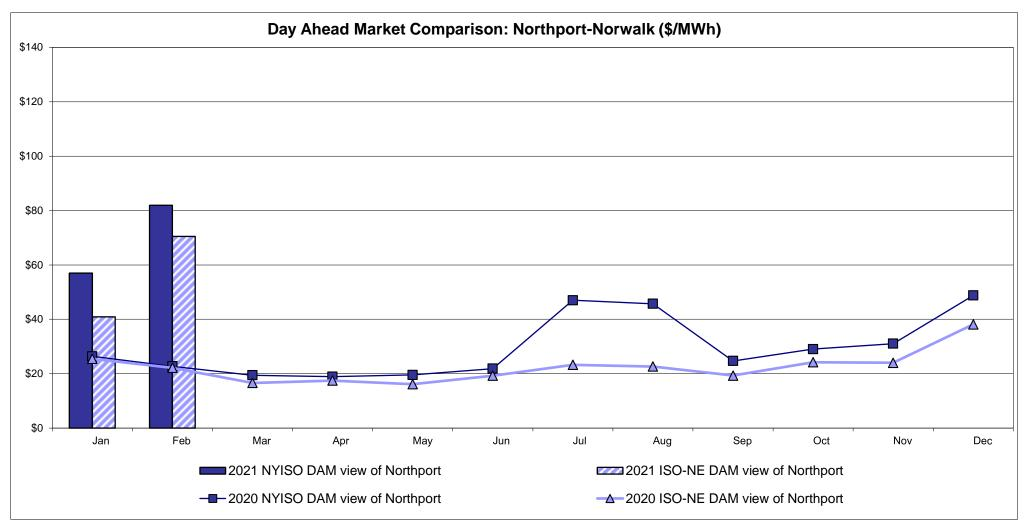
Note:

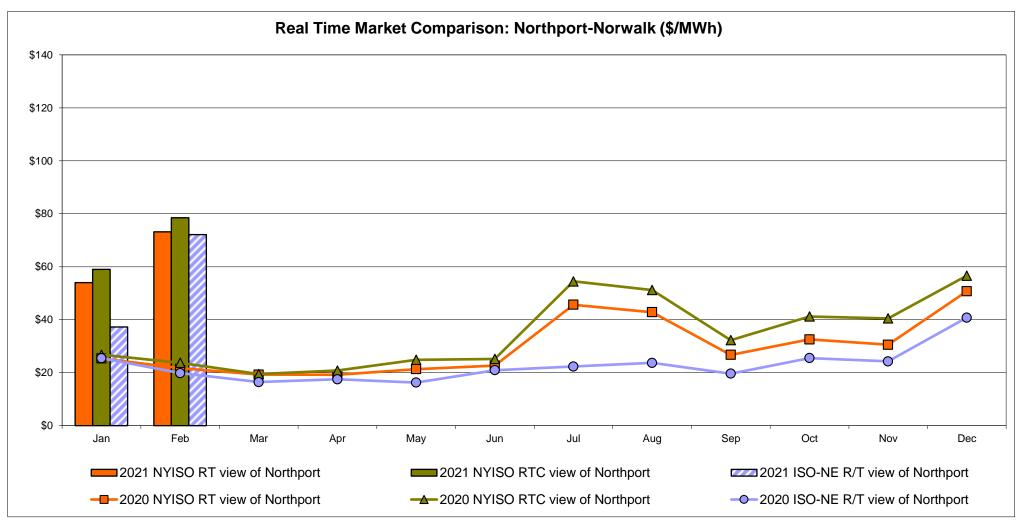
ISO-NE Forecast is an advisory posting @ 18:00 day before.

The DAM and R/T prices at the Shorham 13899 interface are used for ISO-NE.

The DAM and R/T prices at the CSC interface are used for NYISO.

External Controllable Line: Northport - Norwalk (New England)





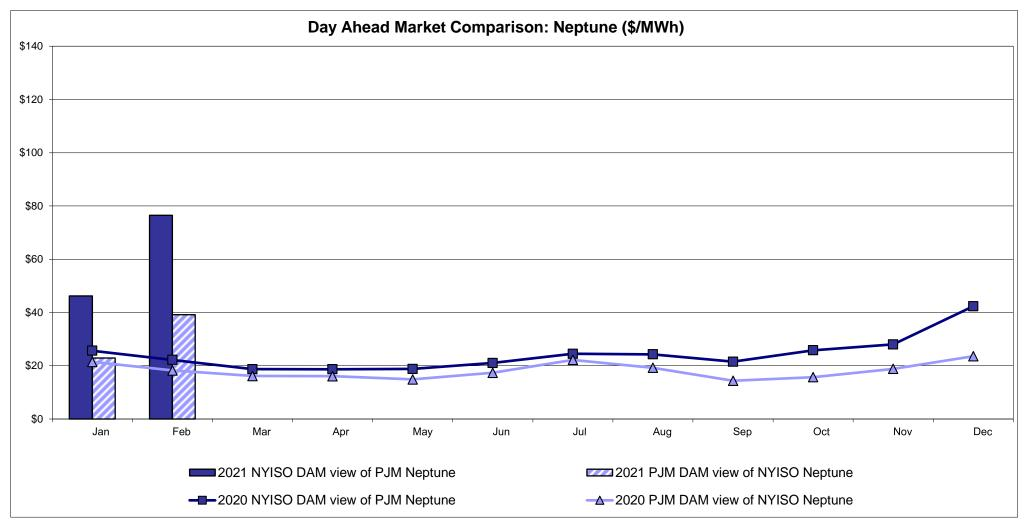
Note:

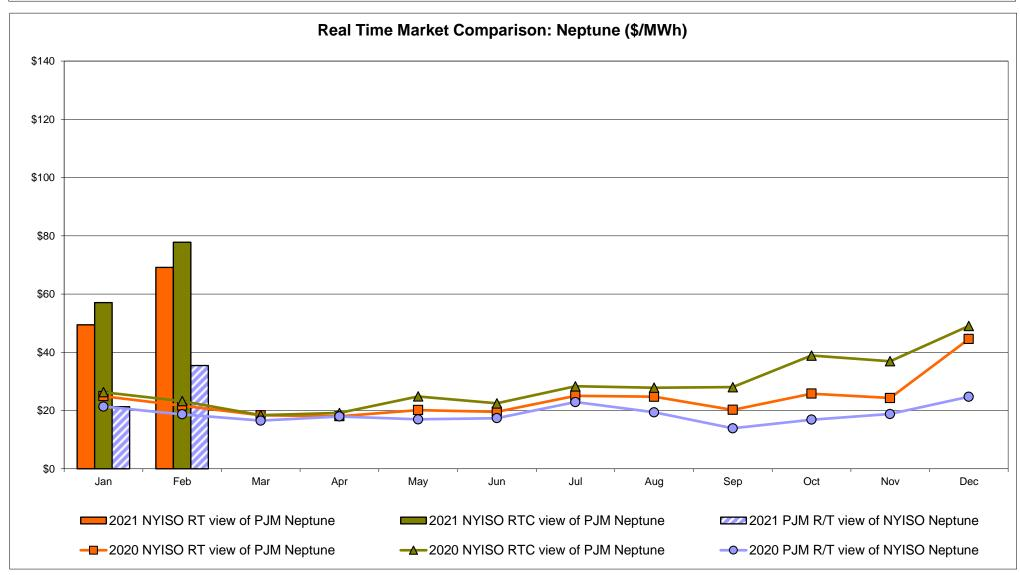
ISO-NE Forecast is an advisory posting @ 18:00 day before.

The DAM and R/T prices at the Northport 138 interface are used for ISO-NE.

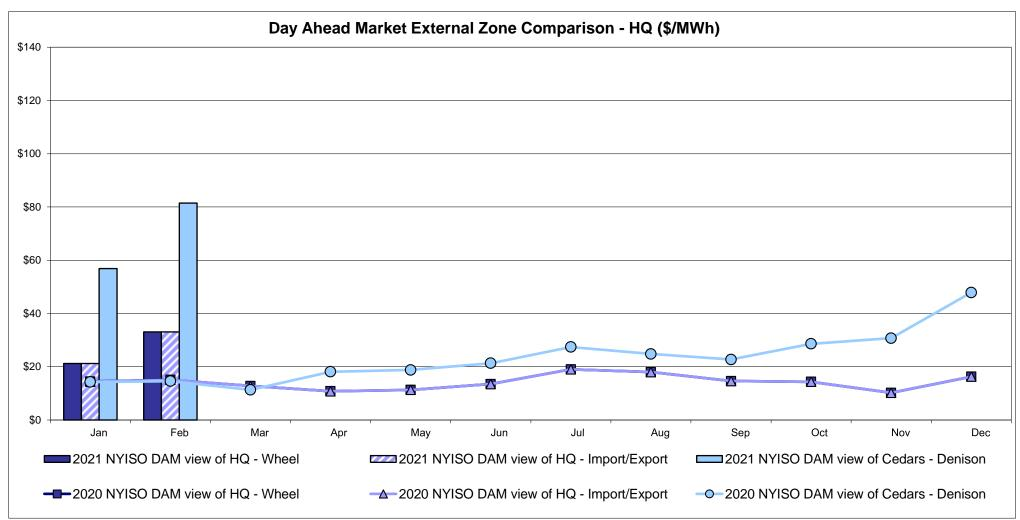
The DAM and R/T prices at the 1385 interface are used for NYISO.

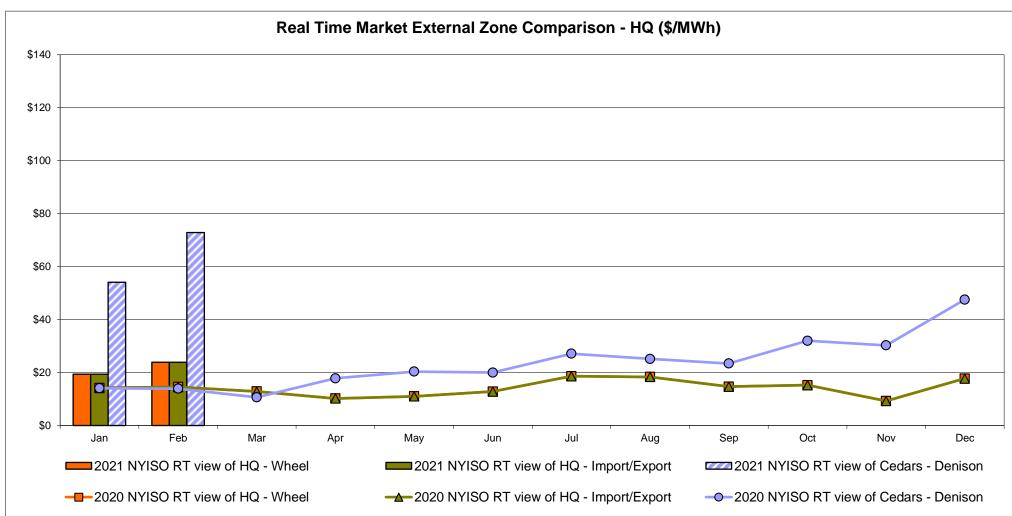
External Controllable Line: Neptune (PJM)





External Comparison Hydro-Quebec

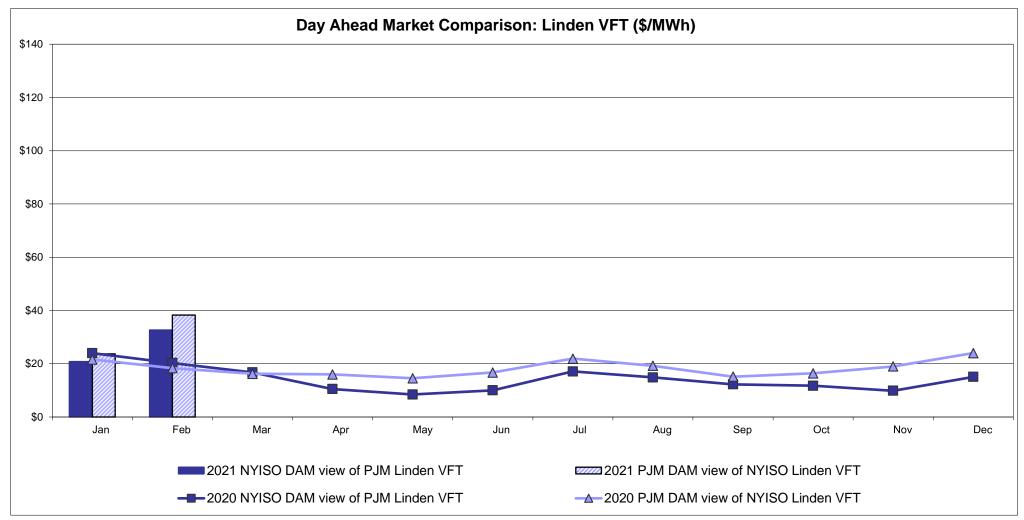


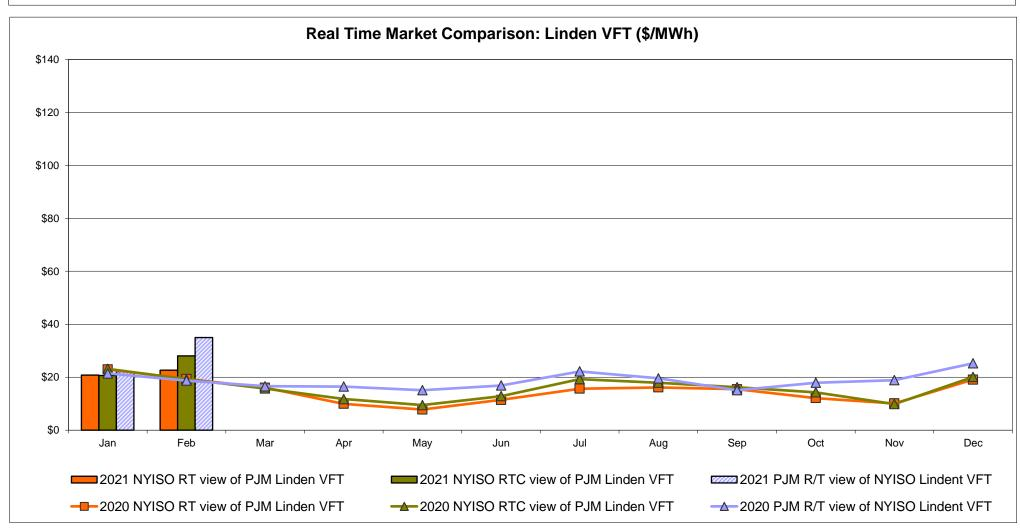


Note:

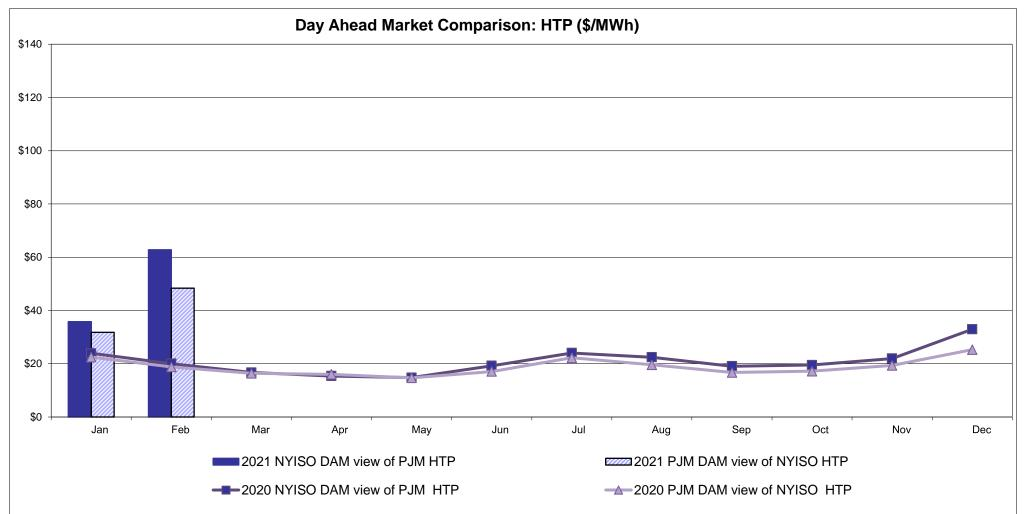
Hydro-Quebec Prices are unavailable.

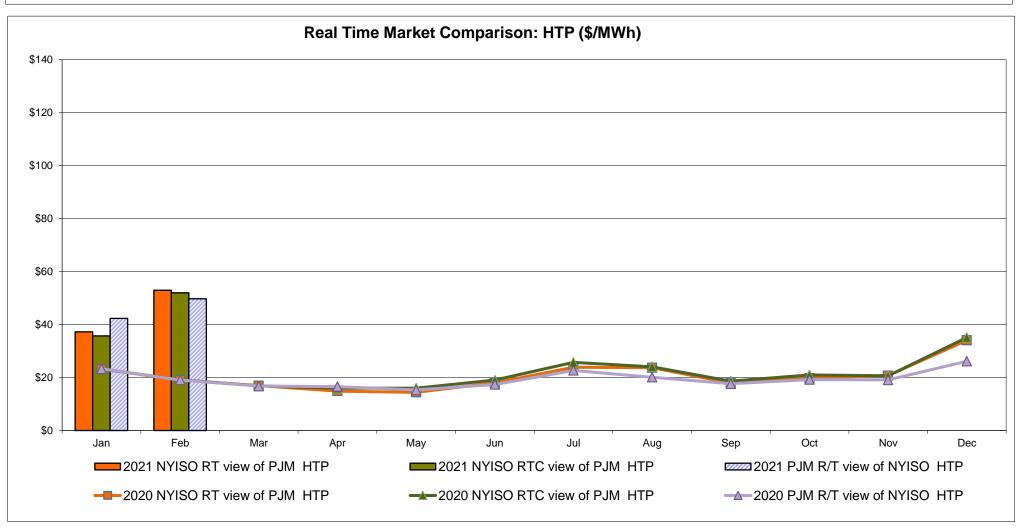
External Controllable Line: Linden VFT (PJM)





External Controllable Line: Hudson (PJM)

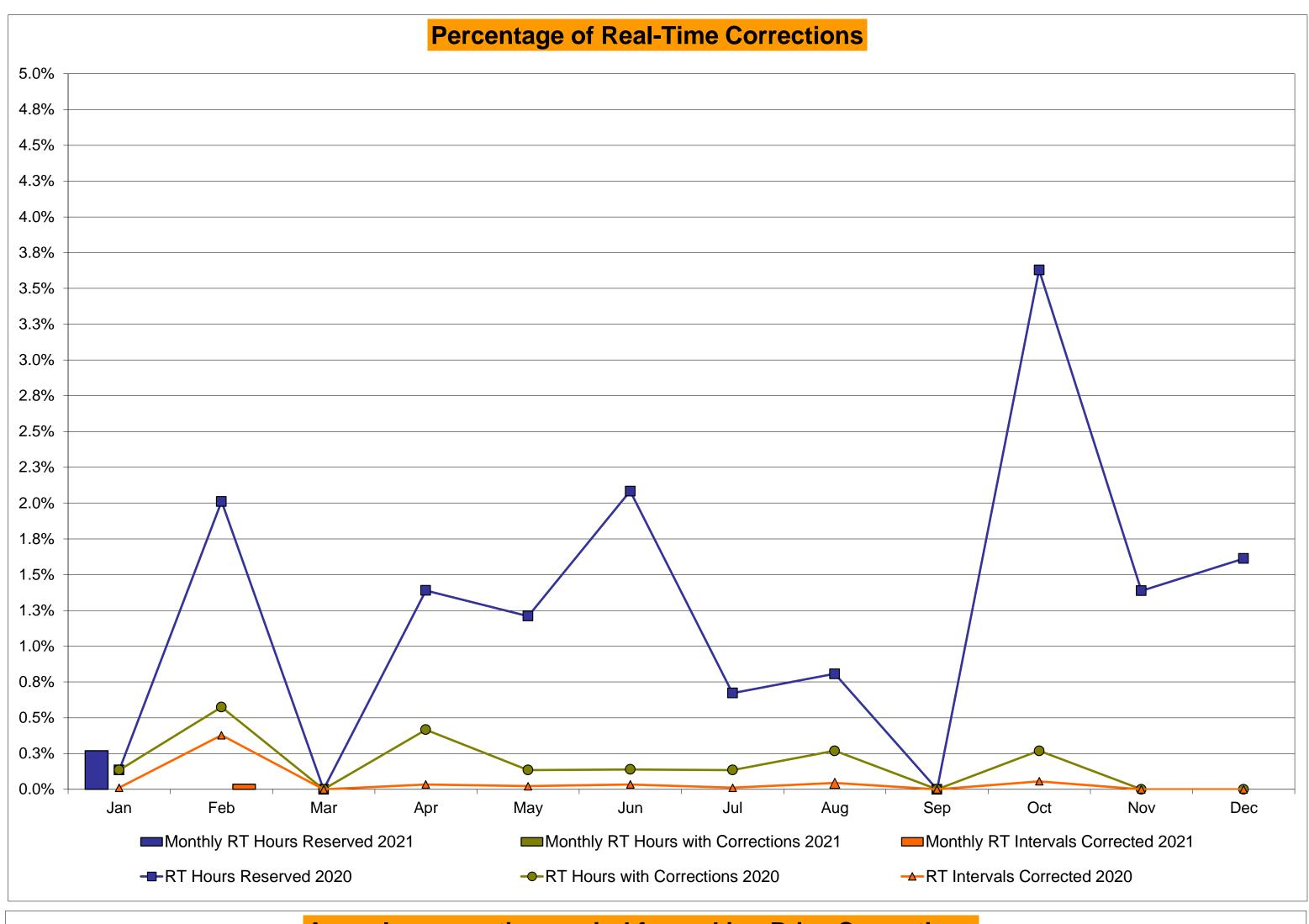




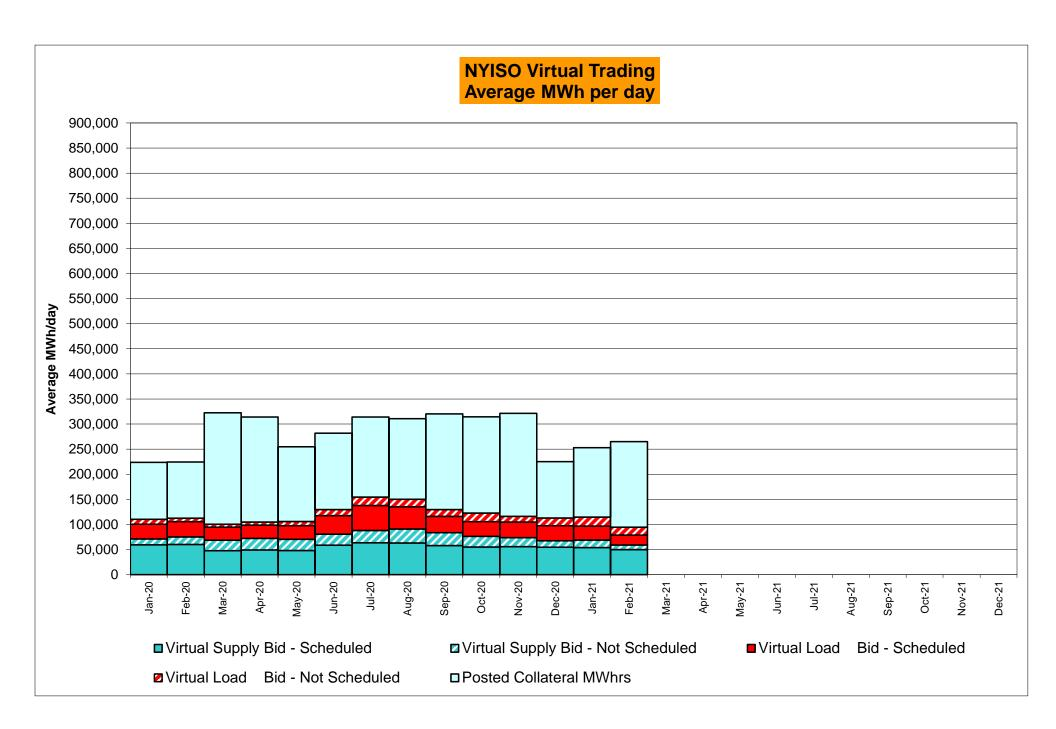
NYISO Real Time Price Correction Statistics

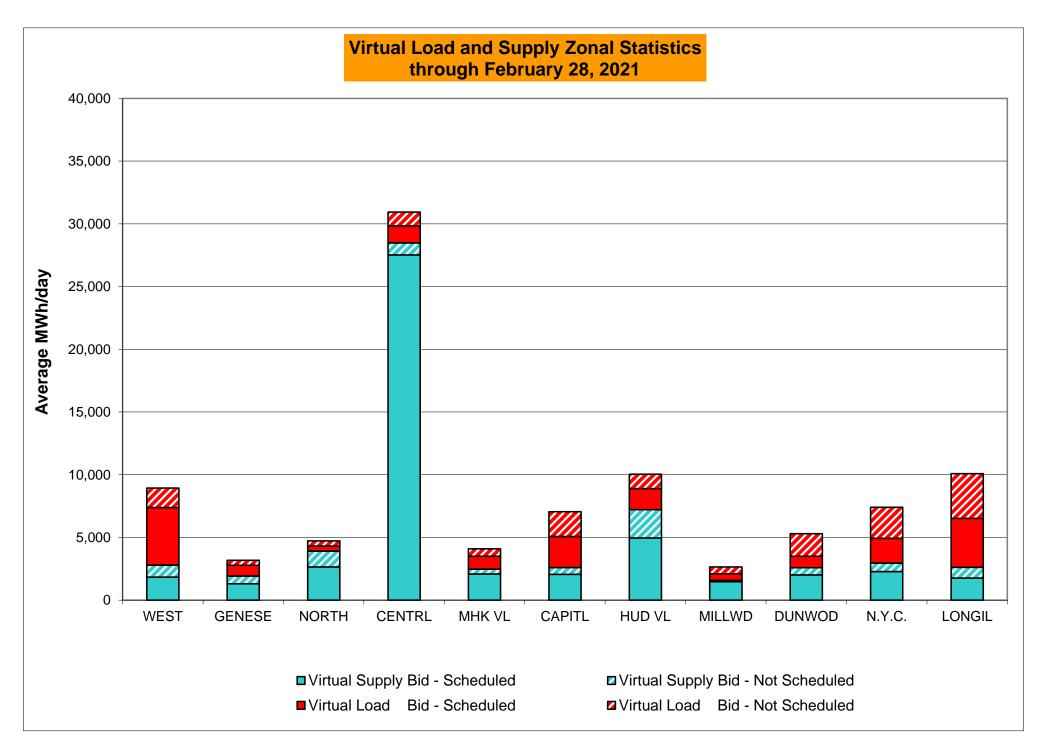
					<u> </u>								
<u>2021</u>		<u>January</u>	<u>February</u>	<u>March</u>	<u>April</u>	<u>May</u>	<u>June</u>	<u>July</u>	<u>August</u>	September	October	November	<u>December</u>
Hour Corrections													
Number of hours with corrections	in the month	0	1										
Number of hours	in the month	744	672										
% of hours with corrections	in the month	0.00%	0.15%										
% of hours with corrections	year-to-date	0.00%	0.07%										
Interval Corrections													
Number of intervals corrected	in the month	0	3										
Number of intervals	in the month	9,095	8,236										
% of intervals corrected	in the month	0.00%	0.04%										
% of intervals corrected	vear-to-date	0.00%	0.02%										
Hours Reserved	,												
Number of hours reserved	in the month	2	12										
Number of hours	in the month	744	672										
% of hours reserved	in the month	0.27%	1.79%										
% of hours reserved	year-to-date	0.27%	0.99%										
Days to Correction *	ycai-to-datc	0.2170	0.5570										
Avg. number of days to correction	in the month	0.00	3.00										
Avg. number of days to correction	year-to-date	0.00	3.00										
Days Without Corrections	your to date	0.00	0.00										
Days without corrections	in the month	31	27										
Days without corrections	year-to-date	31	58										
,	,												
2020		<u>January</u>	<u>February</u>	<u>March</u>	<u>April</u>	May	<u>June</u>	<u>July</u>	August	September	<u>October</u>	November	December
2020 Hour Corrections		<u>January</u>	February	<u>March</u>	<u>April</u>	<u>May</u>	<u>June</u>	<u>July</u>	<u>August</u>	September	October	November	<u>December</u>
	in the month	<u>January</u> 1	<u>February</u> 4	<u>March</u> 0	<u>April</u> 3	<u>May</u> 1	<u>June</u> 1	<u>July</u> 1	August 2	September 0	October 2	November 0	December 0
Hour Corrections	in the month					<u>-</u>	<u></u>						
Hour Corrections Number of hours with corrections		1	4	0	3	1	1	1	2	0	2	0	0
Hour Corrections Number of hours with corrections Number of hours % of hours with corrections	in the month in the month	1 744	4 696 0.57%	0 743 0.00%	3 720	1 744 0.13%	1 720 0.14%	1 744 0.13%	2 744 0.27%	0 720	2 744 0.27%	0 721 0.00%	0 744 0.00%
Hour Corrections Number of hours with corrections Number of hours	in the month	1 744 0.13%	4 696	0 743	3 720 0.42%	1 744	1 720	1 744	2 744	0 720 0.00%	2 744	0 721	0 744
Hour Corrections Number of hours with corrections Number of hours % of hours with corrections % of hours with corrections	in the month in the month	1 744 0.13%	4 696 0.57%	0 743 0.00%	3 720 0.42%	1 744 0.13%	1 720 0.14%	1 744 0.13%	2 744 0.27%	0 720 0.00%	2 744 0.27%	0 721 0.00%	0 744 0.00%
Hour Corrections Number of hours with corrections Number of hours % of hours with corrections % of hours with corrections Interval Corrections	in the month in the month year-to-date	1 744 0.13% 0.13%	4 696 0.57% 0.35%	0 743 0.00% 0.23%	3 720 0.42% 0.28%	1 744 0.13% 0.25%	1 720 0.14% 0.23%	1 744 0.13% 0.22%	2 744 0.27% 0.22%	0 720 0.00% 0.20%	2 744 0.27% 0.20%	0 721 0.00% 0.19%	0 744 0.00% 0.17%
Hour Corrections Number of hours with corrections Number of hours % of hours with corrections % of hours with corrections Interval Corrections Number of intervals corrected	in the month in the month year-to-date	1 744 0.13% 0.13%	4 696 0.57% 0.35%	0 743 0.00% 0.23%	3 720 0.42% 0.28%	1 744 0.13% 0.25%	1 720 0.14% 0.23%	1 744 0.13% 0.22%	2 744 0.27% 0.22%	0 720 0.00% 0.20%	2 744 0.27% 0.20%	0 721 0.00% 0.19%	0 744 0.00% 0.17%
Hour Corrections Number of hours with corrections Number of hours % of hours with corrections % of hours with corrections Interval Corrections Number of intervals corrected Number of intervals % of intervals corrected	in the month in the month year-to-date in the month in the month in the month	1 744 0.13% 0.13% 1 9,088 0.01%	4 696 0.57% 0.35% 32 8,460 0.38%	0 743 0.00% 0.23% 0 9,011 0.00%	3 720 0.42% 0.28% 3 8,776 0.03%	1 744 0.13% 0.25% 2 9,030 0.02%	1 720 0.14% 0.23% 3 8,826 0.03%	1 744 0.13% 0.22% 1 9,128 0.01%	2 744 0.27% 0.22% 4 9,156 0.04%	0 720 0.00% 0.20% 0 8,810 0.00%	2 744 0.27% 0.20% 5 9,048 0.06%	0 721 0.00% 0.19% 0 8,790 0.00%	0 744 0.00% 0.17% 0 9,083 0.00%
Hour Corrections Number of hours with corrections Number of hours % of hours with corrections % of hours with corrections Interval Corrections Number of intervals corrected Number of intervals % of intervals corrected % of intervals corrected	in the month in the month year-to-date in the month in the month	1 744 0.13% 0.13%	4 696 0.57% 0.35% 32 8,460	0 743 0.00% 0.23% 0 9,011	3 720 0.42% 0.28%	1 744 0.13% 0.25% 2 9,030	1 720 0.14% 0.23%	1 744 0.13% 0.22% 1 9,128	2 744 0.27% 0.22% 4 9,156	0 720 0.00% 0.20%	2 744 0.27% 0.20% 5 9,048	0 721 0.00% 0.19% 0 8,790	0 744 0.00% 0.17% 0 9,083
Hour Corrections Number of hours with corrections Number of hours % of hours with corrections % of hours with corrections Interval Corrections Number of intervals corrected Number of intervals % of intervals corrected % of intervals corrected Hours Reserved	in the month in the month year-to-date in the month in the month in the month year-to-date	1 744 0.13% 0.13% 1 9,088 0.01% 0.01%	4 696 0.57% 0.35% 32 8,460 0.38% 0.19%	0 743 0.00% 0.23% 0 9,011 0.00% 0.12%	3 720 0.42% 0.28% 3 8,776 0.03% 0.10%	1 744 0.13% 0.25% 2 9,030 0.02% 0.09%	1 720 0.14% 0.23% 3 8,826 0.03% 0.08%	1 744 0.13% 0.22% 1 9,128 0.01% 0.07%	2 744 0.27% 0.22% 4 9,156 0.04% 0.06%	0 720 0.00% 0.20% 0 8,810 0.00% 0.06%	2 744 0.27% 0.20% 5 9,048 0.06% 0.06%	0 721 0.00% 0.19% 0 8,790 0.00% 0.05%	0 744 0.00% 0.17% 0 9,083 0.00% 0.05%
Hour Corrections Number of hours with corrections Number of hours % of hours with corrections % of hours with corrections Interval Corrections Number of intervals corrected Number of intervals % of intervals corrected % of intervals corrected Hours Reserved Number of hours reserved	in the month in the month year-to-date in the month in the month in the month year-to-date in the month	1 744 0.13% 0.13% 0.13% 1 9,088 0.01% 0.01%	4 696 0.57% 0.35% 32 8,460 0.38% 0.19%	0 743 0.00% 0.23% 0 9,011 0.00% 0.12%	3 720 0.42% 0.28% 3 8,776 0.03% 0.10%	1 744 0.13% 0.25% 2 9,030 0.02% 0.09%	1 720 0.14% 0.23% 3 8,826 0.03% 0.08%	1 744 0.13% 0.22% 1 9,128 0.01% 0.07%	2 744 0.27% 0.22% 4 9,156 0.04% 0.06%	0 720 0.00% 0.20% 0 8,810 0.00% 0.06%	2 744 0.27% 0.20% 5 9,048 0.06% 0.06%	0 721 0.00% 0.19% 0 8,790 0.00% 0.05%	0 744 0.00% 0.17% 0 9,083 0.00% 0.05%
Hour Corrections Number of hours with corrections Number of hours % of hours with corrections % of hours with corrections Interval Corrections Number of intervals corrected Number of intervals % of intervals corrected % of intervals corrected Hours Reserved Number of hours reserved Number of hours	in the month in the month year-to-date in the month in the month in the month year-to-date in the month in the month year-to-date	1 744 0.13% 0.13% 0.13% 1 9,088 0.01% 0.01%	4 696 0.57% 0.35% 32 8,460 0.38% 0.19%	0 743 0.00% 0.23% 0 9,011 0.00% 0.12%	3 720 0.42% 0.28% 0.28% 3 8,776 0.03% 0.10%	1 744 0.13% 0.25% 2 9,030 0.02% 0.09%	1 720 0.14% 0.23% 3 8,826 0.03% 0.08%	1 744 0.13% 0.22% 1 9,128 0.01% 0.07% 5 744	2 744 0.27% 0.22% 4 9,156 0.04% 0.06%	0 720 0.00% 0.20% 0 8,810 0.00% 0.06%	2 744 0.27% 0.20% 5 9,048 0.06% 0.06%	0 721 0.00% 0.19% 0 8,790 0.00% 0.05%	0 744 0.00% 0.17% 0 9,083 0.00% 0.05%
Hour Corrections Number of hours with corrections Number of hours % of hours with corrections % of hours with corrections Interval Corrections Number of intervals corrected Number of intervals % of intervals corrected % of intervals corrected Hours Reserved Number of hours reserved Number of hours % of hours reserved	in the month in the month year-to-date in the month in the month in the month year-to-date in the month	1 744 0.13% 0.13% 1 9,088 0.01% 0.01% 1 744 0.13%	4 696 0.57% 0.35% 32 8,460 0.38% 0.19% 14 696 2.01%	0 743 0.00% 0.23% 0 9,011 0.00% 0.12% 0 743 0.00%	3 720 0.42% 0.28% 3 8,776 0.03% 0.10% 10 720 1.39%	1 744 0.13% 0.25% 2 9,030 0.02% 0.09% 9 744 1.21%	1 720 0.14% 0.23% 3 8,826 0.03% 0.08% 15 720 2.08%	1 744 0.13% 0.22% 1 9,128 0.01% 0.07% 5 744 0.67%	2 744 0.27% 0.22% 4 9,156 0.04% 0.06% 6 744 0.81%	0 720 0.00% 0.20% 0 8,810 0.00% 0.06% 0 720 0.00%	2 744 0.27% 0.20% 5 9,048 0.06% 0.06% 27 744 3.63%	0 721 0.00% 0.19% 0 8,790 0.00% 0.05% 10 721 1.39%	0 744 0.00% 0.17% 0 9,083 0.00% 0.05% 12 744 1.61%
Hour Corrections Number of hours with corrections Number of hours % of hours with corrections % of hours with corrections Interval Corrections Number of intervals corrected Number of intervals % of intervals corrected % of intervals corrected Hours Reserved Number of hours reserved Number of hours % of hours reserved	in the month in the month year-to-date in the month in the month in the month year-to-date in the month in the month year-to-date	1 744 0.13% 0.13% 0.13% 1 9,088 0.01% 0.01%	4 696 0.57% 0.35% 32 8,460 0.38% 0.19%	0 743 0.00% 0.23% 0 9,011 0.00% 0.12%	3 720 0.42% 0.28% 0.28% 3 8,776 0.03% 0.10%	1 744 0.13% 0.25% 2 9,030 0.02% 0.09%	1 720 0.14% 0.23% 3 8,826 0.03% 0.08%	1 744 0.13% 0.22% 1 9,128 0.01% 0.07% 5 744	2 744 0.27% 0.22% 4 9,156 0.04% 0.06%	0 720 0.00% 0.20% 0 8,810 0.00% 0.06%	2 744 0.27% 0.20% 5 9,048 0.06% 0.06%	0 721 0.00% 0.19% 0 8,790 0.00% 0.05%	0 744 0.00% 0.17% 0 9,083 0.00% 0.05%
Hour Corrections Number of hours with corrections Number of hours % of hours with corrections % of hours with corrections Interval Corrections Number of intervals corrected Number of intervals % of intervals corrected % of intervals corrected Hours Reserved Number of hours reserved Number of hours % of hours reserved % of hours reserved Days to Correction *	in the month in the month year-to-date in the month in the month in the month year-to-date in the month in the month in the month in the month year-to-date	1 744 0.13% 0.13% 1 9,088 0.01% 0.01% 1 744 0.13% 0.13%	4 696 0.57% 0.35% 32 8,460 0.38% 0.19% 14 696 2.01% 1.04%	0 743 0.00% 0.23% 0 9,011 0.00% 0.12% 0 743 0.00% 0.69%	3 720 0.42% 0.28% 3 8,776 0.03% 0.10% 10 720 1.39% 0.86%	1 744 0.13% 0.25% 2 9,030 0.02% 0.09% 9 744 1.21% 0.93%	1 720 0.14% 0.23% 3 8,826 0.03% 0.08% 15 720 2.08% 1.12%	1 744 0.13% 0.22% 1 9,128 0.01% 0.07% 5 744 0.67% 1.06%	2 744 0.27% 0.22% 4 9,156 0.04% 0.06% 6 744 0.81% 1.02%	0 720 0.00% 0.20% 0 8,810 0.00% 0.06% 0 720 0.00% 0.91%	2 744 0.27% 0.20% 5 9,048 0.06% 0.06% 27 744 3.63% 1.19%	0 721 0.00% 0.19% 0 8,790 0.00% 0.05% 10 721 1.39% 1.21%	0 744 0.00% 0.17% 0 9,083 0.00% 0.05% 12 744 1.61% 1.24%
Hour Corrections Number of hours with corrections Number of hours % of hours with corrections % of hours with corrections Interval Corrections Number of intervals corrected Number of intervals % of intervals corrected % of intervals corrected Hours Reserved Number of hours reserved Number of hours % of hours reserved % of hours reserved Days to Correction * Avg. number of days to corrections	in the month in the month year-to-date in the month in the month in the month year-to-date in the month year-to-date in the month	1 744 0.13% 0.13% 1 9,088 0.01% 0.01% 1 744 0.13% 0.13%	4 696 0.57% 0.35% 32 8,460 0.38% 0.19% 14 696 2.01% 1.04%	0 743 0.00% 0.23% 0 9,011 0.00% 0.12% 0 743 0.00% 0.69%	3 720 0.42% 0.28% 3 8,776 0.03% 0.10% 10 720 1.39% 0.86% 3.00	1 744 0.13% 0.25% 2 9,030 0.02% 0.09% 9 744 1.21% 0.93%	1 720 0.14% 0.23% 3 8,826 0.03% 0.08% 15 720 2.08% 1.12%	1 744 0.13% 0.22% 1 9,128 0.01% 0.07% 5 744 0.67% 1.06%	2 744 0.27% 0.22% 4 9,156 0.04% 0.06% 6 744 0.81% 1.02% 3.00	0 720 0.00% 0.20% 0 8,810 0.00% 0.06% 0 720 0.00% 0.91%	2 744 0.27% 0.20% 5 9,048 0.06% 0.06% 27 744 3.63% 1.19% 3.00	0 721 0.00% 0.19% 0 8,790 0.00% 0.05% 10 721 1.39% 1.21%	0 744 0.00% 0.17% 0 9,083 0.00% 0.05% 12 744 1.61% 1.24%
Hour Corrections Number of hours with corrections Number of hours % of hours with corrections % of hours with corrections Interval Corrections Number of intervals corrected Number of intervals % of intervals corrected % of intervals corrected Hours Reserved Number of hours reserved Number of hours % of hours reserved % of hours reserved Days to Correction Avg. number of days to correction	in the month in the month year-to-date in the month in the month in the month year-to-date in the month in the month in the month in the month year-to-date	1 744 0.13% 0.13% 1 9,088 0.01% 0.01% 1 744 0.13% 0.13%	4 696 0.57% 0.35% 32 8,460 0.38% 0.19% 14 696 2.01% 1.04%	0 743 0.00% 0.23% 0 9,011 0.00% 0.12% 0 743 0.00% 0.69%	3 720 0.42% 0.28% 3 8,776 0.03% 0.10% 10 720 1.39% 0.86%	1 744 0.13% 0.25% 2 9,030 0.02% 0.09% 9 744 1.21% 0.93%	1 720 0.14% 0.23% 3 8,826 0.03% 0.08% 15 720 2.08% 1.12%	1 744 0.13% 0.22% 1 9,128 0.01% 0.07% 5 744 0.67% 1.06%	2 744 0.27% 0.22% 4 9,156 0.04% 0.06% 6 744 0.81% 1.02%	0 720 0.00% 0.20% 0 8,810 0.00% 0.06% 0 720 0.00% 0.91%	2 744 0.27% 0.20% 5 9,048 0.06% 0.06% 27 744 3.63% 1.19%	0 721 0.00% 0.19% 0 8,790 0.00% 0.05% 10 721 1.39% 1.21%	0 744 0.00% 0.17% 0 9,083 0.00% 0.05% 12 744 1.61% 1.24%
Hour Corrections Number of hours with corrections Number of hours % of hours with corrections % of hours with corrections Interval Corrections Number of intervals corrected Number of intervals % of intervals corrected % of intervals corrected Hours Reserved Number of hours reserved Number of hours % of hours reserved % of hours reserved % of hours reserved Days to Correction * Avg. number of days to correction Avg. number of days to correction Days Without Corrections	in the month in the month year-to-date in the month in the month in the month year-to-date in the month year-to-date in the month year-to-date	1 744 0.13% 0.13% 1 9,088 0.01% 0.01% 1 744 0.13% 0.13% 2.00 2.00	4 696 0.57% 0.35% 32 8,460 0.38% 0.19% 14 696 2.01% 1.04%	0 743 0.00% 0.23% 0 9,011 0.00% 0.12% 0 743 0.00% 0.69% 0.00 1.50	3 720 0.42% 0.28% 3 8,776 0.03% 0.10% 10 720 1.39% 0.86% 3.00 2.25	1 744 0.13% 0.25% 2 9,030 0.02% 0.09% 9 744 1.21% 0.93% 3.00 2.40	1 720 0.14% 0.23% 3 8,826 0.03% 0.08% 15 720 2.08% 1.12% 2.00 2.33	1 744 0.13% 0.22% 1 9,128 0.01% 0.07% 5 744 0.67% 1.06% 3.00 2.43	2 744 0.27% 0.22% 4 9,156 0.04% 0.06% 6 744 0.81% 1.02% 3.00 2.56	0 720 0.00% 0.20% 0 8,810 0.00% 0.06% 0 720 0.00% 0.91%	2 744 0.27% 0.20% 5 9,048 0.06% 0.06% 27 744 3.63% 1.19% 3.00 2.64	0 721 0.00% 0.19% 0 8,790 0.00% 0.05% 10 721 1.39% 1.21% 0.00 1.38	0 744 0.00% 0.17% 0 9,083 0.00% 0.05% 12 744 1.61% 1.24% 0.00 2.64
Hour Corrections Number of hours with corrections Number of hours % of hours with corrections % of hours with corrections Interval Corrections Number of intervals corrected Number of intervals % of intervals corrected % of intervals corrected Hours Reserved Number of hours reserved Number of hours % of hours reserved % of hours reserved Days to Correction Avg. number of days to correction	in the month in the month year-to-date in the month in the month in the month year-to-date in the month year-to-date in the month	1 744 0.13% 0.13% 1 9,088 0.01% 0.01% 1 744 0.13% 0.13%	4 696 0.57% 0.35% 32 8,460 0.38% 0.19% 14 696 2.01% 1.04%	0 743 0.00% 0.23% 0 9,011 0.00% 0.12% 0 743 0.00% 0.69%	3 720 0.42% 0.28% 3 8,776 0.03% 0.10% 10 720 1.39% 0.86% 3.00	1 744 0.13% 0.25% 2 9,030 0.02% 0.09% 9 744 1.21% 0.93%	1 720 0.14% 0.23% 3 8,826 0.03% 0.08% 15 720 2.08% 1.12%	1 744 0.13% 0.22% 1 9,128 0.01% 0.07% 5 744 0.67% 1.06%	2 744 0.27% 0.22% 4 9,156 0.04% 0.06% 6 744 0.81% 1.02% 3.00	0 720 0.00% 0.20% 0 8,810 0.00% 0.06% 0 720 0.00% 0.91%	2 744 0.27% 0.20% 5 9,048 0.06% 0.06% 27 744 3.63% 1.19% 3.00	0 721 0.00% 0.19% 0 8,790 0.00% 0.05% 10 721 1.39% 1.21%	0 744 0.00% 0.17% 0 9,083 0.00% 0.05% 12 744 1.61% 1.24%

^{*}Calendar days from reservation date; for June 2018 forward, business days from market date







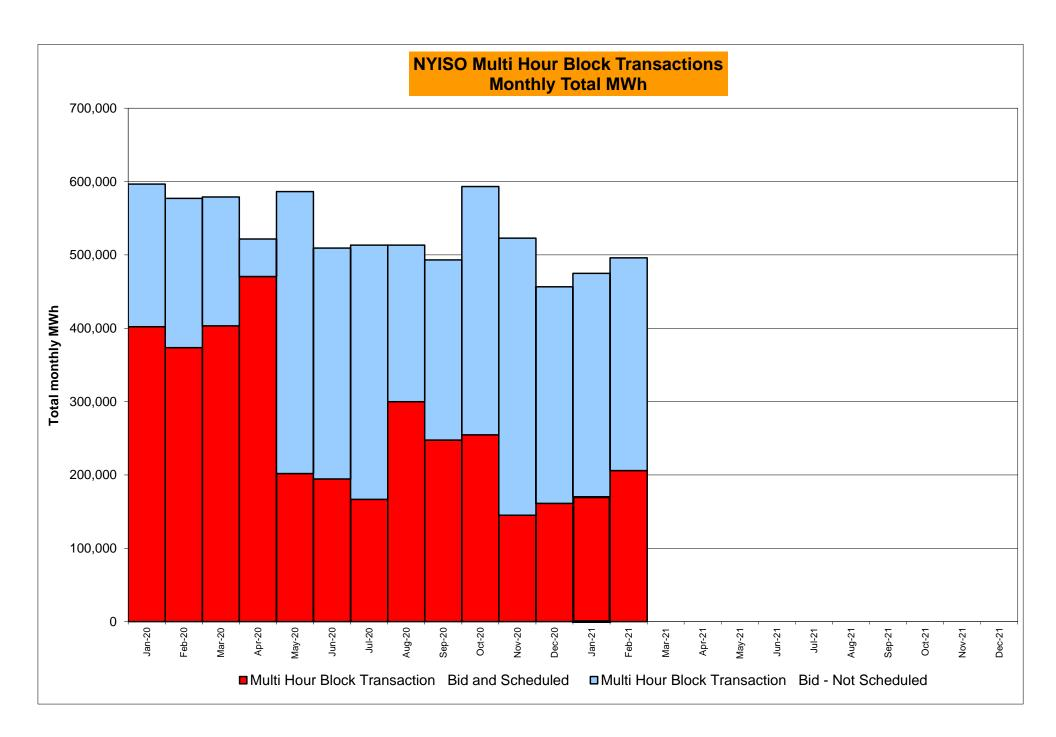


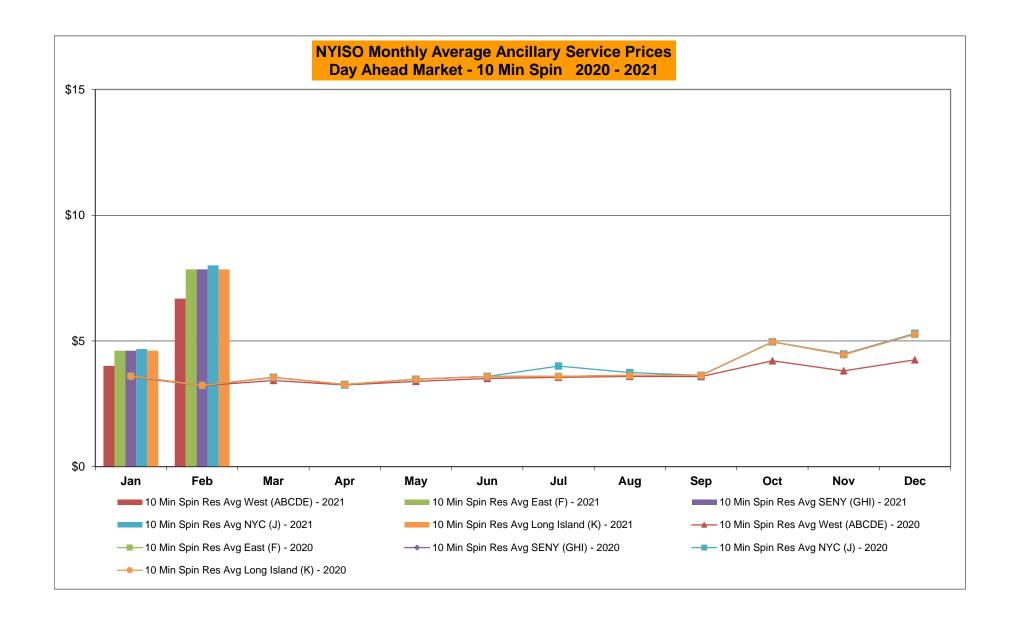
Virtual Load and Supply Zonal Statistics (Average MWh/day) - 2021 **Virtual Supply Bid Virtual Load Bid Virtual Supply Bid Virtual Load Bid Virtual Supply Bid Virtual Load Bid** Not Not Not Not Not Not Zone Date Scheduled Scheduled Scheduled Scheduled Zone Date Scheduled Scheduled Scheduled Scheduled Zone Date Scheduled Scheduled Scheduled Scheduled DUNWOD WEST MHK VL 6,262 2,018 1,076 Jan-21 Jan-21 1,881 2,339 2,000 Jan-21 1,726 1,537 548 1,967 531 475 2,015 Feb-21 4,588 1,544 1,842 959 Feb-21 1,031 584 2,081 392 Feb-21 912 1,806 568 Mar-21 Mar-21 Mar-21 Apr-21 Apr-21 Apr-21 May-21 May-21 May-21 Jun-21 Jun-21 Jun-21 Jul-21 Jul-21 Jul-21 Aug-21 Aug-21 Aug-21 Sep-21 Sep-21 Sep-21 Oct-21 Oct-21 Oct-21 Nov-21 Nov-21 Nov-21 Dec-21 Dec-21 Dec-21 GENESE 329 853 CAPITL Jan-21 2,207 792 N.Y.C. Jan-21 2,580 2,503 Jan-21 1,117 1,085 3,046 1,995 3,486 679 Feb-21 390 1,310 617 Feb-21 2.483 2,065 Feb-21 1.983 2,475 2,275 678 857 1,967 535 Mar-21 Mar-21 Mar-21 Apr-21 Apr-21 Apr-21 May-21 May-21 May-21 Jun-21 Jun-21 Jun-21 Jul-21 Jul-21 Jul-21 Aug-21 Aug-21 Aug-21 Sep-21 Sep-21 Sep-21 Oct-21 Oct-21 Oct-21 Nov-21 Nov-21 Nov-21 Dec-21 Dec-21 Dec-21 NORTH 830 498 3,280 HUD VL 7,429 LONGIL 4,976 Jan-21 1,220 Jan-21 1,666 1,215 5,917 Jan-21 4,341 3,261 686 Feb-21 405 410 2,654 1,258 Feb-21 1,685 1,148 4,967 2,247 Feb-21 3,899 3,560 1,758 862 Mar-21 Mar-21 Mar-21 Apr-21 Apr-21 Apr-21 May-21 May-21 May-21 Jun-21 Jun-21 Jun-21 Jul-21 Jul-21 Jul-21 Aug-21 Aug-21 Aug-21 Sep-21 Sep-21 Sep-21 Oct-21 Oct-21 Oct-21 Nov-21 Nov-21 Nov-21 Dec-21 Dec-21 Dec-21 CENTRL Jan-21 2,124 938 28,034 1,094 MILLWD Jan-21 1,368 672 1,820 139 NYISO Jan-21 27,659 17,816 54,093 14,973 Feb-21 1.357 1,102 27,531 954 Feb-21 530 541 1,463 115 Feb-21 19,732 15,526 49,963 9,186 Mar-21 Mar-21 Mar-21 Apr-21 Apr-21 Apr-21 May-21 May-21 May-21 Jun-21 Jun-21 Jun-21 Jul-21 Jul-21 Jul-21 Aug-21 Aug-21 Aug-21 Sep-21 Sep-21 Sep-21 Oct-21 Oct-21 Oct-21 Nov-21 Nov-21 Nov-21

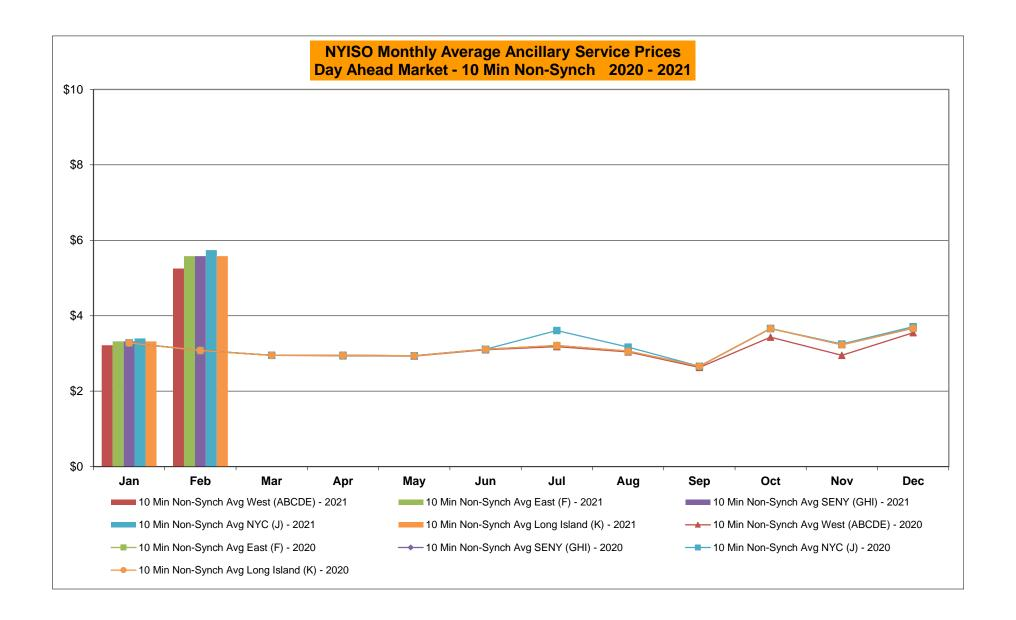
Dec-21

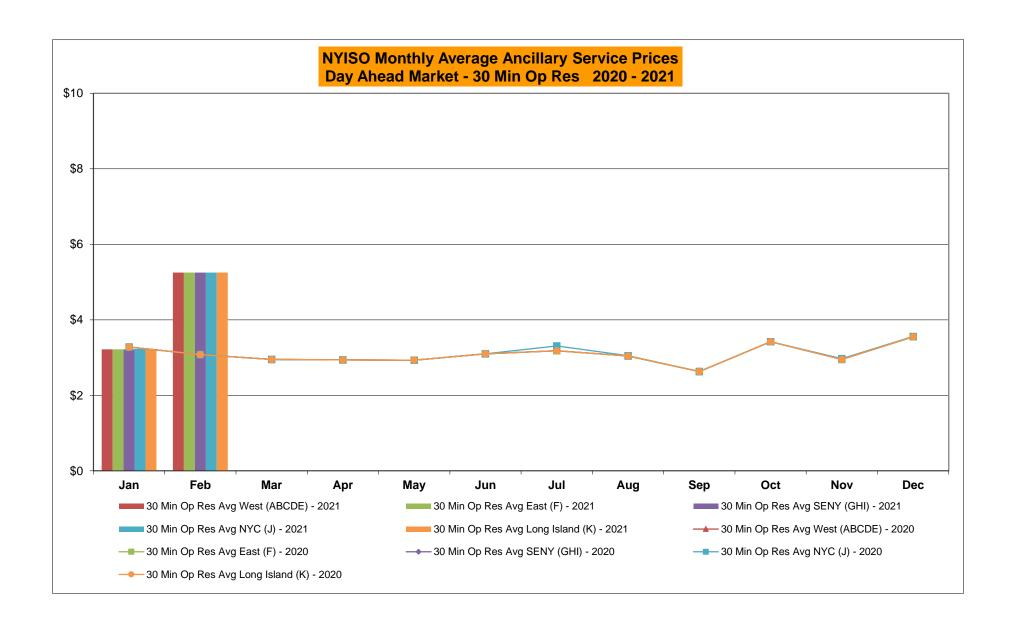
Dec-21

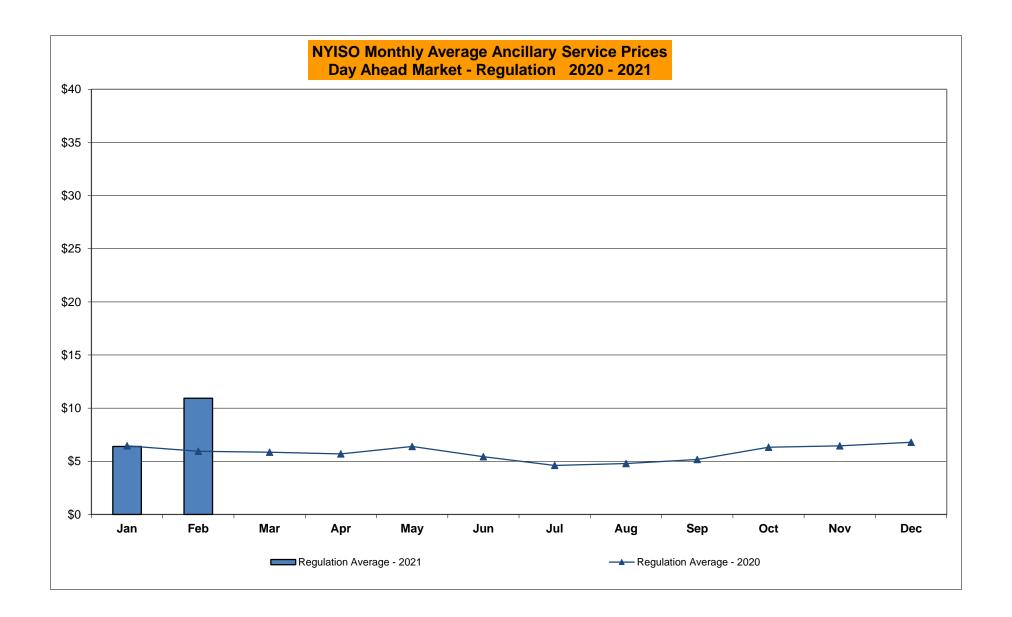
Dec-21

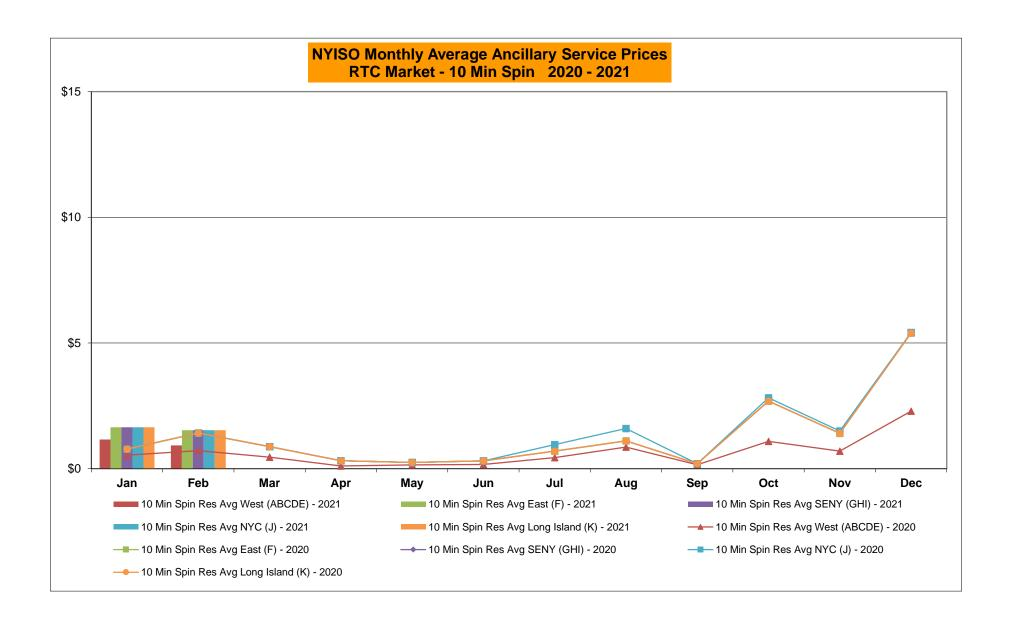


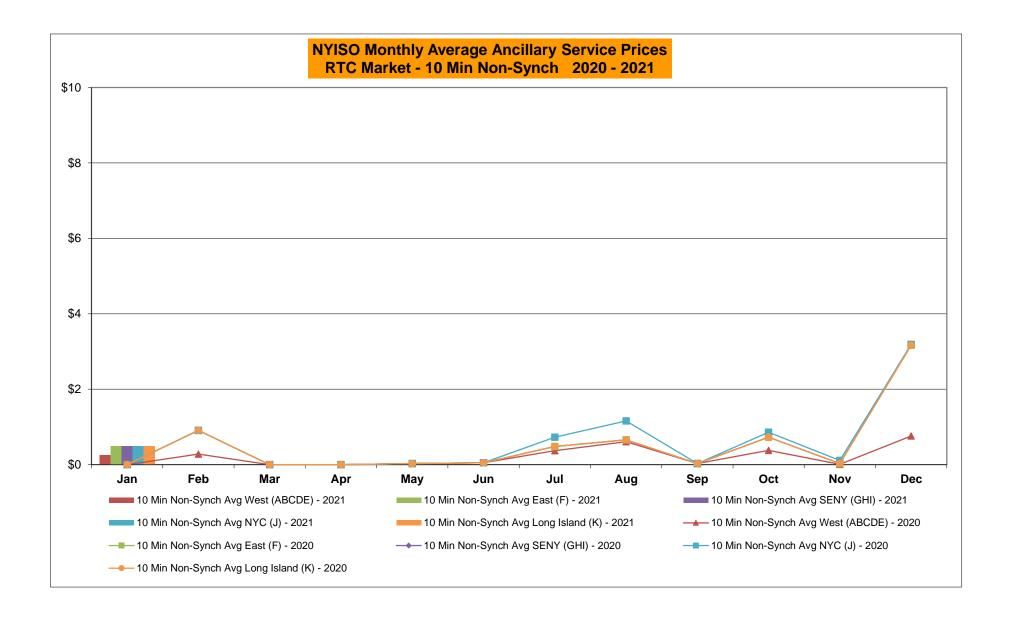


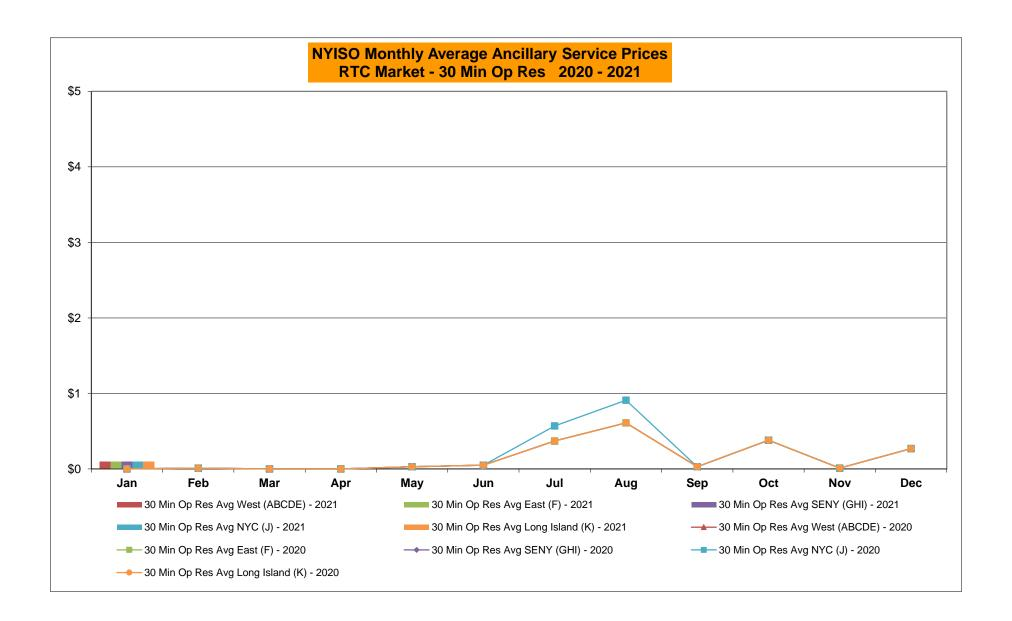


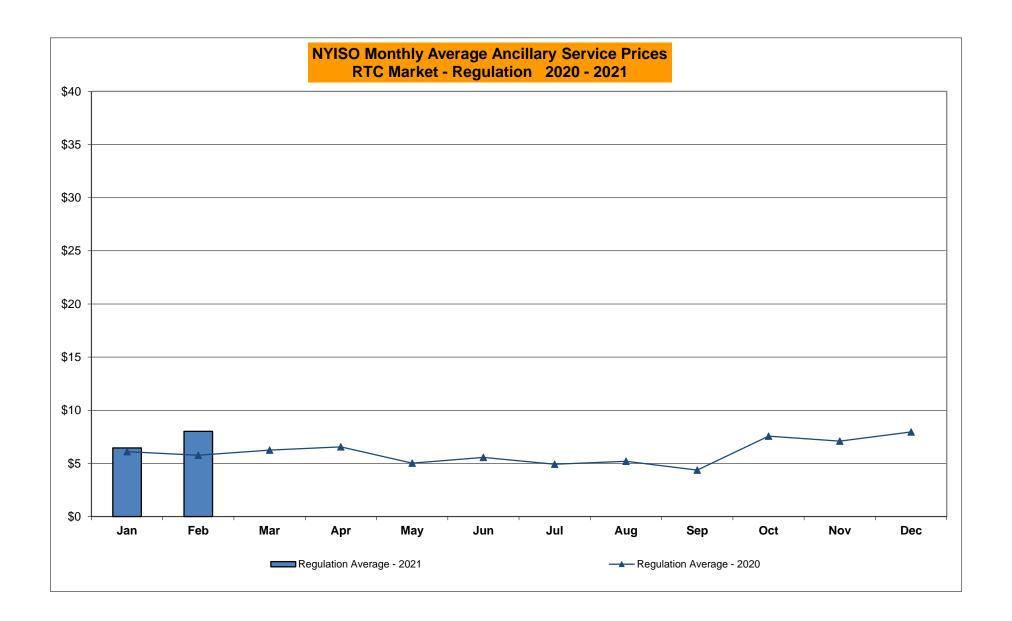


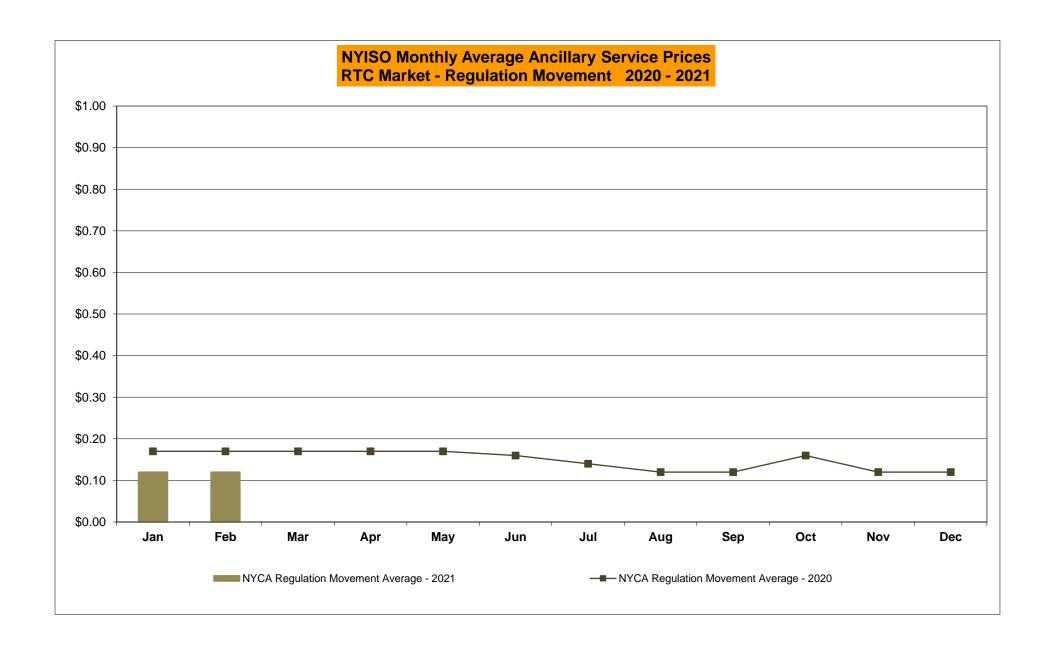


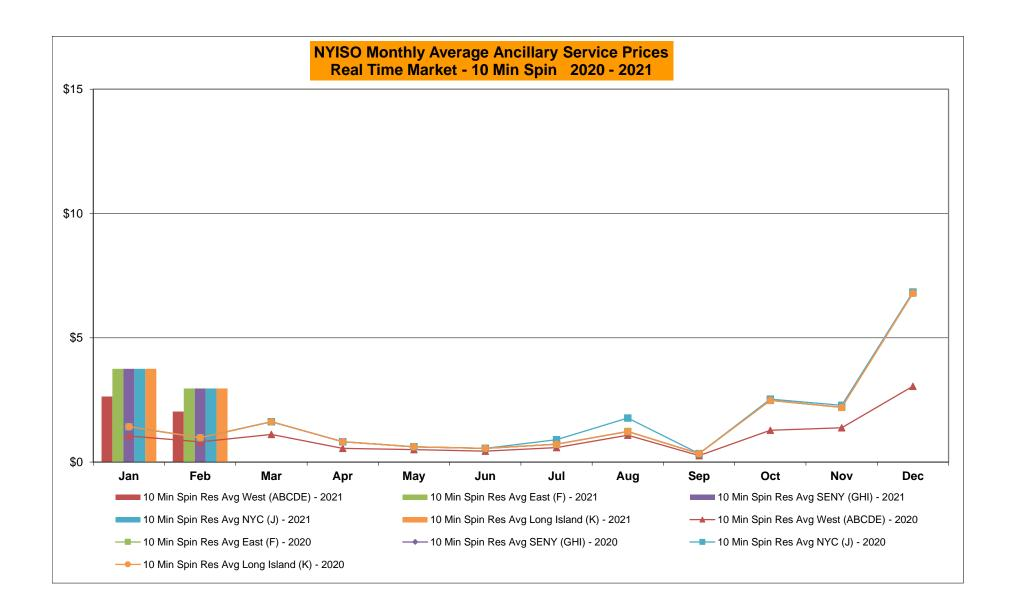


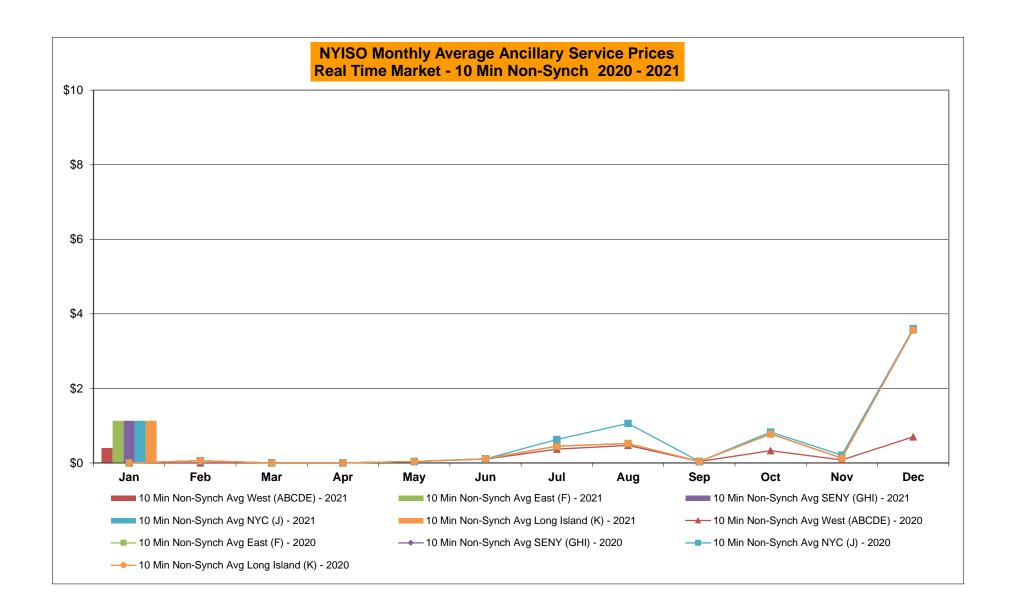


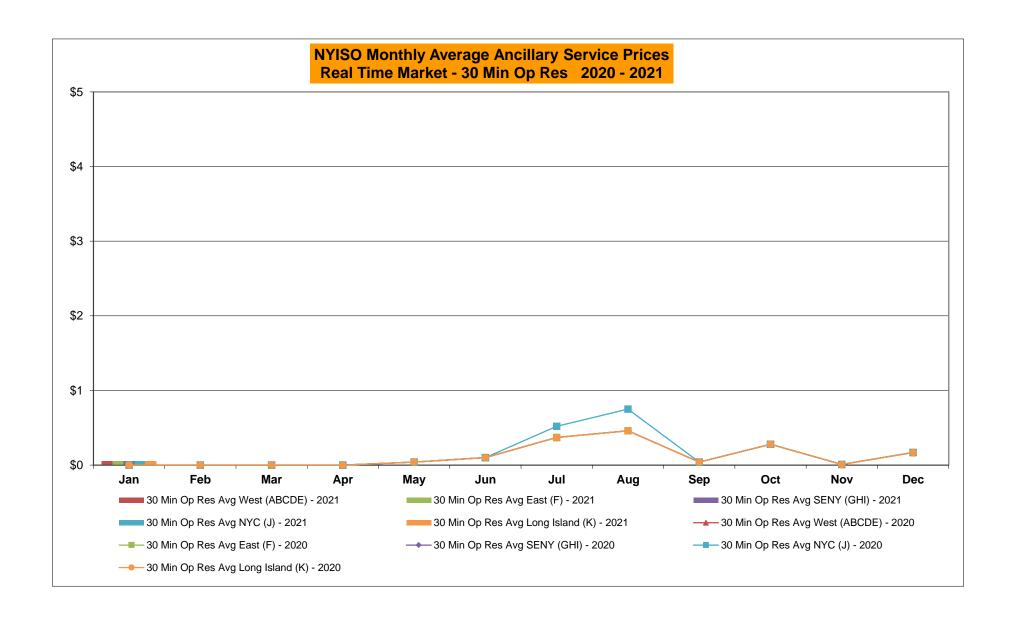


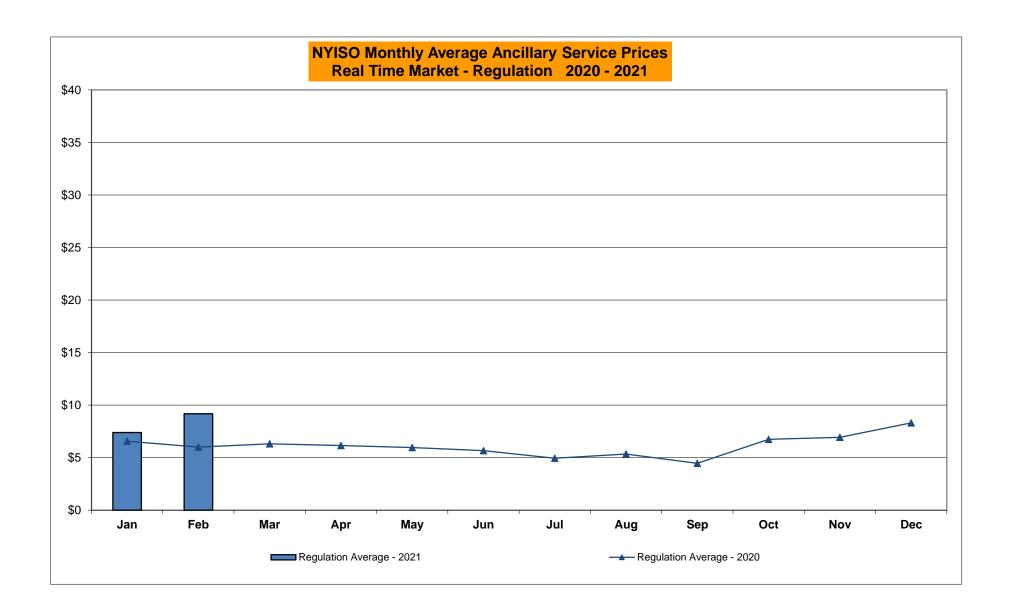


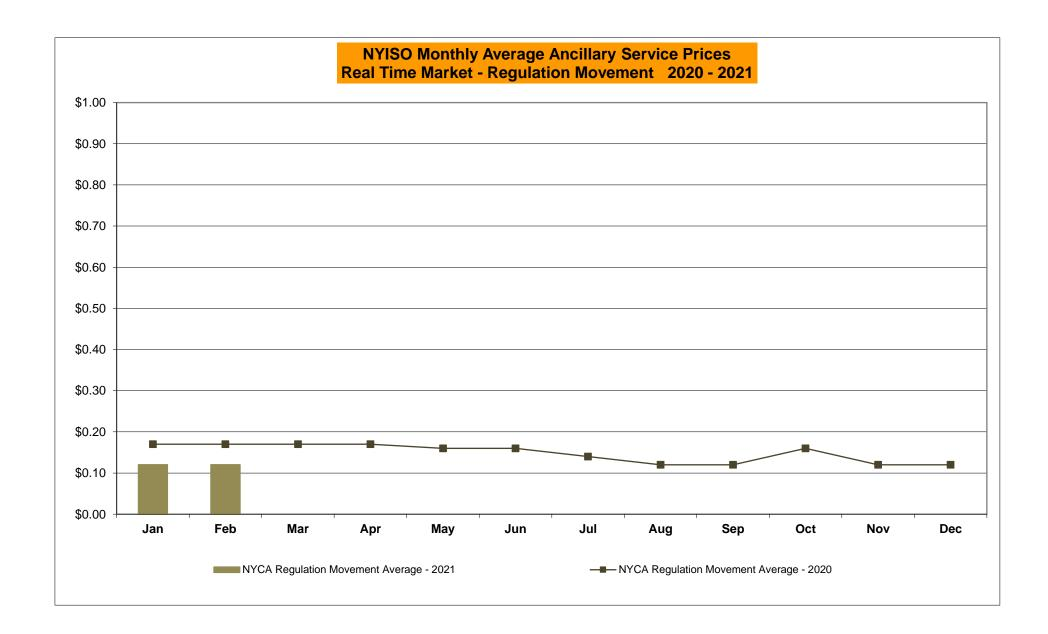












NYISO Markets Ancillary Services Statistics - Unweighted Price (\$/MWH) - DAM

2021	<u>January</u>	<u>February</u>	<u>March</u>	<u>April</u>	<u>May</u>	<u>June</u>	<u>July</u>	<u>August</u>	September	<u>October</u>	November	<u>December</u>
<u>Day Ahead Market</u> 10 Min Spin Long Island (K)	4.61	7.85										
10 Min Spin NYC (J)	4.68	8.01										
10 Min Spin SENY (GHI)	4.61	7.85										
10 Min Spin East (F)	4.61	7.85										
10 Min Spin West (ABCDE)	4.01	6.68										
10 Min Non Synch Long Island (K)	3.32	5.58										
10 Min Non Synch NYC (J)	3.40	5.74										
10 Min Non Synch SENY (GHI)	3.32	5.58										
10 Min Non Synch East (F)	3.32	5.58										
10 Min Non Synch West (ABCDE)	3.22	5.25										
30 Min Long Island (K)	3.22	5.25										
30 Min NYC (J)	3.23	5.25										
30 Min SENY (GHI)	3.22	5.25										
30 Min East (F)	3.22	5.25										
30 Min West (ABCDE)	3.22	5.25										
Regulation	6.40	10.93										
<u>2020</u>	<u>January</u>	<u>February</u>	<u>March</u>	<u>April</u>	<u>May</u>	<u>June</u>	<u>July</u>	<u>August</u>	<u>September</u>	<u>October</u>	<u>November</u>	<u>December</u>
2020 Day Ahead Market	<u>January</u>	<u>February</u>	<u>March</u>	<u>April</u>	<u>May</u>	<u>June</u>	<u>July</u>	<u>August</u>	<u>September</u>	<u>October</u>	November	<u>December</u>
	<u>January</u> 3.60	February 3.23	<u>March</u> 3.55	<u>April</u> 3.27	<u>May</u> 3.48	<u>June</u> 3.59	<u>July</u> 3.59	<u>August</u> 3.63	September 3.63	October 4.96	November 4.46	<u>December</u> 5.27
Day Ahead Market								_				
<u>Day Ahead Market</u> 10 Min Spin Long Island (K)	3.60	3.23	3.55	3.27	3.48	3.59	3.59	3.63	3.63	4.96	4.46	5.27
Day Ahead Market 10 Min Spin Long Island (K) 10 Min Spin NYC (J)	3.60 3.60	3.23 3.23	3.55 3.55	3.27 3.27	3.48 3.48	3.59 3.64	3.59 4.00	3.63 3.74	3.63 3.63	4.96 4.96	4.46 4.48	5.27 5.30
Day Ahead Market 10 Min Spin Long Island (K) 10 Min Spin NYC (J) 10 Min Spin SENY (GHI) 10 Min Spin East (F) 10 Min Spin West (ABCDE)	3.60 3.60 3.60	3.23 3.23 3.23 3.23 3.22	3.55 3.55 3.55	3.27 3.27 3.27 3.27 3.25	3.48 3.48 3.48	3.59 3.64 3.59 3.59 3.51	3.59 4.00 3.59	3.63 3.74 3.63 3.63 3.59	3.63 3.63 3.63	4.96 4.96 4.96	4.46 4.48 4.46 4.46 3.81	5.27 5.30 5.27
Day Ahead Market 10 Min Spin Long Island (K) 10 Min Spin NYC (J) 10 Min Spin SENY (GHI) 10 Min Spin East (F) 10 Min Spin West (ABCDE) 10 Min Non Synch Long Island (K)	3.60 3.60 3.60 3.60 3.57 3.28	3.23 3.23 3.23 3.23 3.22 3.08	3.55 3.55 3.55 3.55 3.43 2.95	3.27 3.27 3.27 3.27 3.25 2.95	3.48 3.48 3.48 3.48 3.39 2.94	3.59 3.64 3.59 3.59 3.51 3.11	3.59 4.00 3.59 3.59 3.55 3.21	3.63 3.74 3.63 3.63 3.59 3.06	3.63 3.63 3.63 3.58 2.66	4.96 4.96 4.96 4.21 3.66	4.46 4.48 4.46 4.46 3.81 3.23	5.27 5.30 5.27 5.27 4.25 3.67
Day Ahead Market 10 Min Spin Long Island (K) 10 Min Spin NYC (J) 10 Min Spin SENY (GHI) 10 Min Spin East (F) 10 Min Spin West (ABCDE) 10 Min Non Synch Long Island (K) 10 Min Non Synch NYC (J)	3.60 3.60 3.60 3.57 3.28 3.28	3.23 3.23 3.23 3.23 3.22 3.08 3.08	3.55 3.55 3.55 3.55 3.43 2.95 2.95	3.27 3.27 3.27 3.27 3.25 2.95 2.95	3.48 3.48 3.48 3.48 3.39 2.94 2.94	3.59 3.64 3.59 3.59 3.51 3.11 3.17	3.59 4.00 3.59 3.59 3.55 3.21 3.61	3.63 3.74 3.63 3.63 3.59 3.06 3.17	3.63 3.63 3.63 3.58 2.66 2.66	4.96 4.96 4.96 4.21 3.66 3.66	4.46 4.48 4.46 4.46 3.81 3.23 3.25	5.27 5.30 5.27 5.27 4.25 3.67 3.71
Day Ahead Market 10 Min Spin Long Island (K) 10 Min Spin NYC (J) 10 Min Spin SENY (GHI) 10 Min Spin East (F) 10 Min Spin West (ABCDE) 10 Min Non Synch Long Island (K) 10 Min Non Synch NYC (J) 10 Min Non Synch SENY (GHI)	3.60 3.60 3.60 3.57 3.28 3.28 3.28	3.23 3.23 3.23 3.23 3.22 3.08 3.08 3.08	3.55 3.55 3.55 3.55 3.43 2.95 2.95 2.95	3.27 3.27 3.27 3.27 3.25 2.95 2.95 2.95	3.48 3.48 3.48 3.39 2.94 2.94 2.94	3.59 3.64 3.59 3.59 3.51 3.11 3.17 3.11	3.59 4.00 3.59 3.59 3.55 3.21 3.61 3.21	3.63 3.74 3.63 3.63 3.59 3.06 3.17 3.06	3.63 3.63 3.63 3.58 2.66 2.66	4.96 4.96 4.96 4.21 3.66 3.66 3.66	4.46 4.48 4.46 4.46 3.81 3.23 3.25 3.25	5.27 5.30 5.27 5.27 4.25 3.67 3.71 3.67
Day Ahead Market 10 Min Spin Long Island (K) 10 Min Spin NYC (J) 10 Min Spin SENY (GHI) 10 Min Spin East (F) 10 Min Spin West (ABCDE) 10 Min Non Synch Long Island (K) 10 Min Non Synch NYC (J) 10 Min Non Synch SENY (GHI) 10 Min Non Synch East (F)	3.60 3.60 3.60 3.57 3.28 3.28 3.28 3.28	3.23 3.23 3.23 3.23 3.22 3.08 3.08 3.08 3.08	3.55 3.55 3.55 3.55 3.43 2.95 2.95 2.95 2.95	3.27 3.27 3.27 3.27 3.25 2.95 2.95 2.95 2.95	3.48 3.48 3.48 3.48 3.39 2.94 2.94 2.94	3.59 3.64 3.59 3.59 3.51 3.11 3.17 3.11	3.59 4.00 3.59 3.59 3.55 3.21 3.61 3.21 3.21	3.63 3.74 3.63 3.63 3.59 3.06 3.17 3.06 3.06	3.63 3.63 3.63 3.58 2.66 2.66 2.66 2.66	4.96 4.96 4.96 4.21 3.66 3.66 3.66 3.66	4.46 4.48 4.46 4.46 3.81 3.23 3.25 3.23 3.23	5.27 5.30 5.27 5.27 4.25 3.67 3.71 3.67 3.67
Day Ahead Market 10 Min Spin Long Island (K) 10 Min Spin NYC (J) 10 Min Spin SENY (GHI) 10 Min Spin East (F) 10 Min Spin West (ABCDE) 10 Min Non Synch Long Island (K) 10 Min Non Synch NYC (J) 10 Min Non Synch SENY (GHI) 10 Min Non Synch East (F) 10 Min Non Synch West (ABCDE)	3.60 3.60 3.60 3.57 3.28 3.28 3.28 3.28 3.28	3.23 3.23 3.23 3.23 3.22 3.08 3.08 3.08 3.08 3.08	3.55 3.55 3.55 3.55 3.43 2.95 2.95 2.95 2.95 2.95	3.27 3.27 3.27 3.27 3.25 2.95 2.95 2.95 2.95 2.95	3.48 3.48 3.48 3.39 2.94 2.94 2.94 2.94 2.94 2.93	3.59 3.64 3.59 3.59 3.51 3.11 3.17 3.11 3.11	3.59 4.00 3.59 3.55 3.21 3.61 3.21 3.21 3.18	3.63 3.74 3.63 3.63 3.59 3.06 3.17 3.06 3.06 3.04	3.63 3.63 3.63 3.58 2.66 2.66 2.66 2.66 2.66	4.96 4.96 4.96 4.21 3.66 3.66 3.66 3.43	4.46 4.48 4.46 4.46 3.81 3.23 3.25 3.23 3.23 2.95	5.27 5.30 5.27 5.27 4.25 3.67 3.71 3.67 3.67 3.55
Day Ahead Market 10 Min Spin Long Island (K) 10 Min Spin NYC (J) 10 Min Spin SENY (GHI) 10 Min Spin East (F) 10 Min Spin West (ABCDE) 10 Min Non Synch Long Island (K) 10 Min Non Synch NYC (J) 10 Min Non Synch SENY (GHI) 10 Min Non Synch East (F) 10 Min Non Synch West (ABCDE) 30 Min Long Island (K)	3.60 3.60 3.60 3.57 3.28 3.28 3.28 3.28 3.28 3.28	3.23 3.23 3.23 3.22 3.08 3.08 3.08 3.08 3.08 3.08	3.55 3.55 3.55 3.55 3.43 2.95 2.95 2.95 2.95 2.95 2.95	3.27 3.27 3.27 3.27 3.25 2.95 2.95 2.95 2.95 2.94 2.94	3.48 3.48 3.48 3.39 2.94 2.94 2.94 2.94 2.93 2.93	3.59 3.64 3.59 3.51 3.11 3.17 3.11 3.11 3.10 3.10	3.59 4.00 3.59 3.59 3.55 3.21 3.61 3.21 3.21 3.18 3.18	3.63 3.74 3.63 3.63 3.59 3.06 3.17 3.06 3.06 3.04 3.04	3.63 3.63 3.63 3.58 2.66 2.66 2.66 2.66 2.63 2.63	4.96 4.96 4.96 4.21 3.66 3.66 3.66 3.43 3.42	4.46 4.48 4.46 4.46 3.81 3.23 3.25 3.23 3.23 2.95 2.95	5.27 5.30 5.27 5.27 4.25 3.67 3.71 3.67 3.55 3.55
Day Ahead Market 10 Min Spin Long Island (K) 10 Min Spin NYC (J) 10 Min Spin SENY (GHI) 10 Min Spin East (F) 10 Min Spin West (ABCDE) 10 Min Non Synch Long Island (K) 10 Min Non Synch NYC (J) 10 Min Non Synch SENY (GHI) 10 Min Non Synch East (F) 10 Min Non Synch West (ABCDE) 30 Min Long Island (K) 30 Min NYC (J)	3.60 3.60 3.60 3.57 3.28 3.28 3.28 3.28 3.28 3.28 3.28	3.23 3.23 3.23 3.23 3.22 3.08 3.08 3.08 3.08 3.08 3.08 3.08	3.55 3.55 3.55 3.55 3.43 2.95 2.95 2.95 2.95 2.95 2.95 2.95	3.27 3.27 3.27 3.27 3.25 2.95 2.95 2.95 2.95 2.94 2.94 2.94	3.48 3.48 3.48 3.39 2.94 2.94 2.94 2.94 2.93 2.93 2.93	3.59 3.64 3.59 3.59 3.51 3.11 3.17 3.11 3.10 3.10 3.10	3.59 4.00 3.59 3.59 3.55 3.21 3.61 3.21 3.21 3.18 3.18 3.31	3.63 3.74 3.63 3.63 3.59 3.06 3.17 3.06 3.06 3.04 3.04 3.04	3.63 3.63 3.63 3.58 2.66 2.66 2.66 2.66 2.63 2.63	4.96 4.96 4.96 4.21 3.66 3.66 3.66 3.43 3.42 3.42	4.46 4.48 4.46 4.46 3.81 3.23 3.25 3.23 2.95 2.95 2.95 2.97	5.27 5.30 5.27 5.27 4.25 3.67 3.71 3.67 3.57 3.55 3.55
Day Ahead Market 10 Min Spin Long Island (K) 10 Min Spin NYC (J) 10 Min Spin SENY (GHI) 10 Min Spin East (F) 10 Min Spin West (ABCDE) 10 Min Non Synch Long Island (K) 10 Min Non Synch NYC (J) 10 Min Non Synch SENY (GHI) 10 Min Non Synch East (F) 10 Min Non Synch West (ABCDE) 30 Min Long Island (K) 30 Min Long Island (K) 30 Min SENY (GHI)	3.60 3.60 3.60 3.57 3.28 3.28 3.28 3.28 3.28 3.28 3.28 3.28	3.23 3.23 3.23 3.23 3.22 3.08 3.08 3.08 3.08 3.08 3.08 3.08 3.08	3.55 3.55 3.55 3.55 3.43 2.95 2.95 2.95 2.95 2.95 2.95 2.95 2.95	3.27 3.27 3.27 3.27 3.25 2.95 2.95 2.95 2.95 2.94 2.94 2.94 2.94	3.48 3.48 3.48 3.39 2.94 2.94 2.94 2.94 2.93 2.93 2.93 2.93	3.59 3.64 3.59 3.59 3.51 3.11 3.17 3.11 3.10 3.10 3.10 3.10	3.59 4.00 3.59 3.59 3.55 3.21 3.61 3.21 3.21 3.18 3.18 3.31 3.18	3.63 3.74 3.63 3.63 3.59 3.06 3.17 3.06 3.04 3.04 3.04 3.05 3.04	3.63 3.63 3.63 3.58 2.66 2.66 2.66 2.66 2.63 2.63 2.63 2.63	4.96 4.96 4.96 4.21 3.66 3.66 3.66 3.43 3.42 3.42 3.42	4.46 4.48 4.46 4.46 3.81 3.23 3.25 3.23 2.95 2.95 2.97 2.95	5.27 5.30 5.27 5.27 4.25 3.67 3.71 3.67 3.57 3.55 3.55 3.55
Day Ahead Market 10 Min Spin Long Island (K) 10 Min Spin NYC (J) 10 Min Spin SENY (GHI) 10 Min Spin East (F) 10 Min Spin West (ABCDE) 10 Min Non Synch Long Island (K) 10 Min Non Synch NYC (J) 10 Min Non Synch SENY (GHI) 10 Min Non Synch East (F) 10 Min Non Synch West (ABCDE) 30 Min Non Synch West (ABCDE) 30 Min Long Island (K) 30 Min NYC (J) 30 Min SENY (GHI) 30 Min East (F)	3.60 3.60 3.60 3.57 3.28 3.28 3.28 3.28 3.28 3.28 3.28 3.28	3.23 3.23 3.23 3.22 3.08 3.08 3.08 3.08 3.08 3.08 3.08 3.08	3.55 3.55 3.55 3.55 3.43 2.95 2.95 2.95 2.95 2.95 2.95 2.95 2.95	3.27 3.27 3.27 3.27 3.25 2.95 2.95 2.95 2.95 2.94 2.94 2.94 2.94 2.94	3.48 3.48 3.48 3.39 2.94 2.94 2.94 2.94 2.93 2.93 2.93 2.93 2.93	3.59 3.64 3.59 3.59 3.51 3.11 3.17 3.11 3.10 3.10 3.10 3.10 3.10	3.59 4.00 3.59 3.59 3.55 3.21 3.61 3.21 3.18 3.18 3.18 3.18 3.18	3.63 3.74 3.63 3.63 3.59 3.06 3.17 3.06 3.04 3.04 3.04 3.04 3.04 3.04	3.63 3.63 3.63 3.58 2.66 2.66 2.66 2.63 2.63 2.63 2.63 2.63	4.96 4.96 4.96 4.21 3.66 3.66 3.66 3.43 3.42 3.42 3.42 3.42	4.46 4.48 4.46 4.46 3.81 3.23 3.25 3.23 2.95 2.95 2.95 2.97 2.95 2.95	5.27 5.30 5.27 5.27 4.25 3.67 3.67 3.67 3.55 3.55 3.55 3.55
Day Ahead Market 10 Min Spin Long Island (K) 10 Min Spin NYC (J) 10 Min Spin SENY (GHI) 10 Min Spin East (F) 10 Min Spin West (ABCDE) 10 Min Non Synch Long Island (K) 10 Min Non Synch NYC (J) 10 Min Non Synch SENY (GHI) 10 Min Non Synch East (F) 10 Min Non Synch West (ABCDE) 30 Min Long Island (K) 30 Min Long Island (K) 30 Min SENY (GHI)	3.60 3.60 3.60 3.57 3.28 3.28 3.28 3.28 3.28 3.28 3.28 3.28	3.23 3.23 3.23 3.23 3.22 3.08 3.08 3.08 3.08 3.08 3.08 3.08 3.08	3.55 3.55 3.55 3.55 3.43 2.95 2.95 2.95 2.95 2.95 2.95 2.95 2.95	3.27 3.27 3.27 3.27 3.25 2.95 2.95 2.95 2.95 2.94 2.94 2.94 2.94	3.48 3.48 3.48 3.39 2.94 2.94 2.94 2.94 2.93 2.93 2.93 2.93	3.59 3.64 3.59 3.59 3.51 3.11 3.17 3.11 3.10 3.10 3.10 3.10	3.59 4.00 3.59 3.59 3.55 3.21 3.61 3.21 3.21 3.18 3.18 3.31 3.18	3.63 3.74 3.63 3.63 3.59 3.06 3.17 3.06 3.04 3.04 3.04 3.05 3.04	3.63 3.63 3.63 3.58 2.66 2.66 2.66 2.66 2.63 2.63 2.63 2.63	4.96 4.96 4.96 4.21 3.66 3.66 3.66 3.43 3.42 3.42 3.42	4.46 4.48 4.46 4.46 3.81 3.23 3.25 3.23 2.95 2.95 2.97 2.95	5.27 5.30 5.27 5.27 4.25 3.67 3.71 3.67 3.57 3.55 3.55 3.55

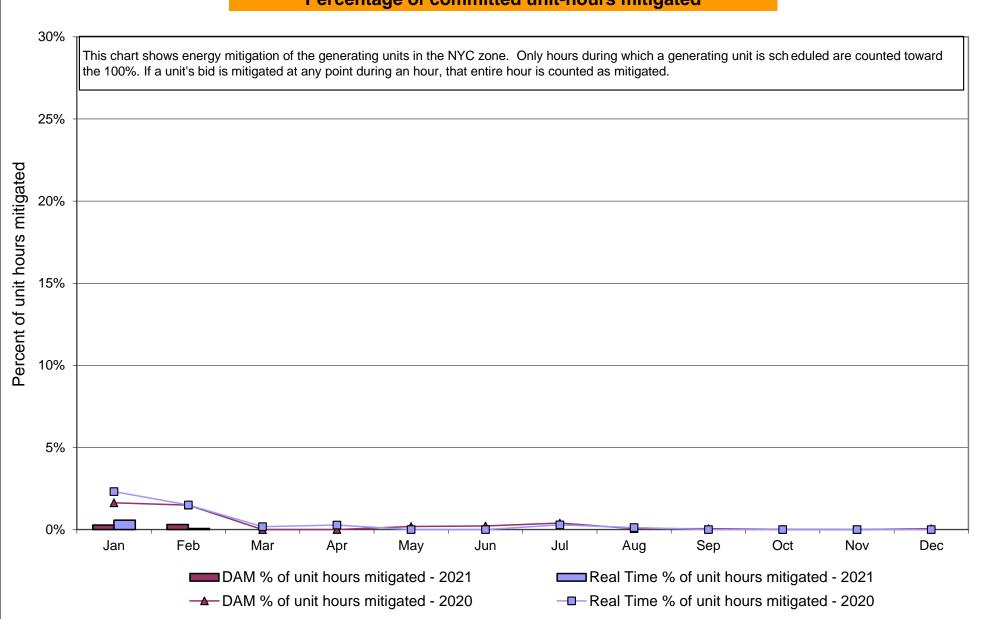
NYISO Markets Ancillary Services Statistics - Unweighted Price (\$/MWH) - RTC

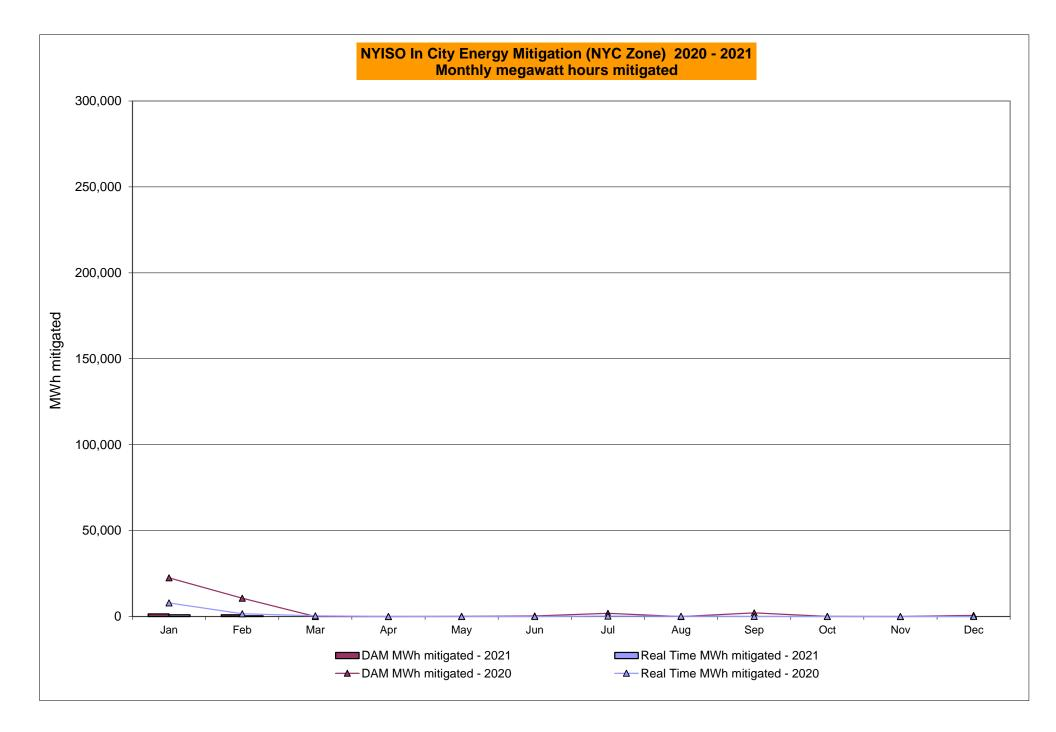
2021	<u>January</u>	<u>February</u>	<u>March</u>	<u>April</u>	<u>May</u>	<u>June</u>	<u>July</u>	<u>August</u>	<u>September</u>	<u>October</u>	November	December
RTC Market	4.05	4.50										
10 Min Spin Long Island (K)	1.65	1.53										
10 Min Spin NYC (J)	1.65	1.53										
10 Min Spin SENY (GHI)	1.65	1.53										
10 Min Spin East (F)	1.65	1.53										
10 Min Spin West (ABCDE)	1.16	0.93										
10 Min Non Synch Long Island (K)	0.49	0.00										
10 Min Non Synch NYC (J)	0.49	0.00										
10 Min Non Synch SENY (GHI)	0.49	0.00										
10 Min Non Synch East (F)	0.49	0.00										
10 Min Non Synch West (ABCDE)	0.26	0.00										
30 Min Long Island (K)	0.10	0.00										
30 Min NYC (J)	0.10	0.00										
30 Min SENY (GHI)	0.10	0.00										
30 Min East (F)	0.10	0.00										
30 Min West (ABCDE)	0.10	0.00										
Regulation	6.46	8.02										
NYCA Regulation Movement	0.12	0.12										
2020	<u>January</u>	<u>February</u>	<u>March</u>	<u>April</u>	<u>May</u>	<u>June</u>	<u>July</u>	<u>August</u>	<u>September</u>	<u>October</u>	<u>November</u>	<u>December</u>
RTC Market									•			
RTC Market 10 Min Spin Long Island (K)	0.78	1.42	0.88	0.32	0.25	0.31	0.70	1.11	0.20	2.69	1.41	5.40
RTC Market 10 Min Spin Long Island (K) 10 Min Spin NYC (J)	0.78 0.78	1.42 1.46	0.88 0.88	0.32 0.32	0.25 0.26	0.31 0.31	0.70 0.96	1.11 1.60	0.20 0.20	2.69 2.82	1.41 1.50	5.40 5.42
RTC Market 10 Min Spin Long Island (K) 10 Min Spin NYC (J) 10 Min Spin SENY (GHI)	0.78 0.78 0.78	1.42 1.46 1.42	0.88 0.88 0.88	0.32 0.32 0.32	0.25 0.26 0.25	0.31 0.31 0.31	0.70 0.96 0.70	1.11 1.60 1.11	0.20 0.20 0.20	2.69 2.82 2.69	1.41 1.50 1.41	5.40 5.42 5.40
RTC Market 10 Min Spin Long Island (K) 10 Min Spin NYC (J) 10 Min Spin SENY (GHI) 10 Min Spin East (F)	0.78 0.78 0.78 0.78	1.42 1.46 1.42 1.42	0.88 0.88	0.32 0.32 0.32 0.32	0.25 0.26 0.25 0.25	0.31 0.31 0.31 0.31	0.70 0.96 0.70 0.70	1.11 1.60 1.11 1.11	0.20 0.20 0.20 0.20	2.69 2.82 2.69 2.69	1.41 1.50 1.41 1.41	5.40 5.42 5.40 5.40
RTC Market 10 Min Spin Long Island (K) 10 Min Spin NYC (J) 10 Min Spin SENY (GHI)	0.78 0.78 0.78	1.42 1.46 1.42	0.88 0.88 0.88	0.32 0.32 0.32	0.25 0.26 0.25	0.31 0.31 0.31	0.70 0.96 0.70	1.11 1.60 1.11	0.20 0.20 0.20	2.69 2.82 2.69	1.41 1.50 1.41	5.40 5.42 5.40 5.40 2.29
RTC Market 10 Min Spin Long Island (K) 10 Min Spin NYC (J) 10 Min Spin SENY (GHI) 10 Min Spin East (F)	0.78 0.78 0.78 0.78	1.42 1.46 1.42 1.42	0.88 0.88 0.88 0.88	0.32 0.32 0.32 0.32	0.25 0.26 0.25 0.25	0.31 0.31 0.31 0.31	0.70 0.96 0.70 0.70	1.11 1.60 1.11 1.11	0.20 0.20 0.20 0.20	2.69 2.82 2.69 2.69	1.41 1.50 1.41 1.41	5.40 5.42 5.40 5.40 2.29 3.17
RTC Market 10 Min Spin Long Island (K) 10 Min Spin NYC (J) 10 Min Spin SENY (GHI) 10 Min Spin East (F) 10 Min Spin West (ABCDE)	0.78 0.78 0.78 0.78 0.54	1.42 1.46 1.42 1.42 0.72	0.88 0.88 0.88 0.88 0.46	0.32 0.32 0.32 0.32 0.11	0.25 0.26 0.25 0.25 0.15	0.31 0.31 0.31 0.31 0.17	0.70 0.96 0.70 0.70 0.44	1.11 1.60 1.11 1.11 0.86	0.20 0.20 0.20 0.20 0.20 0.16	2.69 2.82 2.69 2.69 1.09	1.41 1.50 1.41 1.41 0.70	5.40 5.42 5.40 5.40 2.29
RTC Market 10 Min Spin Long Island (K) 10 Min Spin NYC (J) 10 Min Spin SENY (GHI) 10 Min Spin East (F) 10 Min Spin West (ABCDE) 10 Min Non Synch Long Island (K)	0.78 0.78 0.78 0.78 0.54 0.00	1.42 1.46 1.42 1.42 0.72 0.91	0.88 0.88 0.88 0.88 0.46 0.00	0.32 0.32 0.32 0.32 0.11 0.00	0.25 0.26 0.25 0.25 0.15 0.03	0.31 0.31 0.31 0.31 0.17 0.05	0.70 0.96 0.70 0.70 0.44 0.48	1.11 1.60 1.11 1.11 0.86 0.66	0.20 0.20 0.20 0.20 0.16 0.03	2.69 2.82 2.69 2.69 1.09 0.73	1.41 1.50 1.41 1.41 0.70 0.03	5.40 5.42 5.40 5.40 2.29 3.17
RTC Market 10 Min Spin Long Island (K) 10 Min Spin NYC (J) 10 Min Spin SENY (GHI) 10 Min Spin East (F) 10 Min Spin West (ABCDE) 10 Min Non Synch Long Island (K) 10 Min Non Synch NYC (J)	0.78 0.78 0.78 0.78 0.54 0.00	1.42 1.46 1.42 1.42 0.72 0.91 0.95	0.88 0.88 0.88 0.46 0.00	0.32 0.32 0.32 0.32 0.11 0.00 0.00	0.25 0.26 0.25 0.25 0.15 0.03 0.04	0.31 0.31 0.31 0.31 0.17 0.05 0.06	0.70 0.96 0.70 0.70 0.44 0.48 0.73	1.11 1.60 1.11 1.11 0.86 0.66 1.16	0.20 0.20 0.20 0.20 0.16 0.03 0.03	2.69 2.82 2.69 2.69 1.09 0.73 0.86	1.41 1.50 1.41 1.41 0.70 0.03 0.11	5.40 5.42 5.40 5.40 2.29 3.17 3.19
RTC Market 10 Min Spin Long Island (K) 10 Min Spin NYC (J) 10 Min Spin SENY (GHI) 10 Min Spin East (F) 10 Min Spin West (ABCDE) 10 Min Non Synch Long Island (K) 10 Min Non Synch NYC (J) 10 Min Non Synch SENY (GHI)	0.78 0.78 0.78 0.78 0.54 0.00 0.00	1.42 1.46 1.42 1.42 0.72 0.91 0.95 0.91	0.88 0.88 0.88 0.46 0.00 0.00	0.32 0.32 0.32 0.32 0.11 0.00 0.00	0.25 0.26 0.25 0.25 0.15 0.03 0.04 0.03	0.31 0.31 0.31 0.31 0.17 0.05 0.06 0.05	0.70 0.96 0.70 0.70 0.44 0.48 0.73 0.48	1.11 1.60 1.11 1.11 0.86 0.66 1.16 0.66	0.20 0.20 0.20 0.20 0.16 0.03 0.03	2.69 2.82 2.69 2.69 1.09 0.73 0.86 0.73	1.41 1.50 1.41 1.41 0.70 0.03 0.11 0.03	5.40 5.42 5.40 5.40 2.29 3.17 3.19 3.17
RTC Market 10 Min Spin Long Island (K) 10 Min Spin NYC (J) 10 Min Spin SENY (GHI) 10 Min Spin East (F) 10 Min Spin West (ABCDE) 10 Min Non Synch Long Island (K) 10 Min Non Synch NYC (J) 10 Min Non Synch SENY (GHI) 10 Min Non Synch East (F)	0.78 0.78 0.78 0.78 0.54 0.00 0.00 0.00	1.42 1.46 1.42 1.42 0.72 0.91 0.95 0.91 0.91	0.88 0.88 0.88 0.46 0.00 0.00 0.00	0.32 0.32 0.32 0.32 0.11 0.00 0.00 0.00	0.25 0.26 0.25 0.25 0.15 0.03 0.04 0.03 0.03	0.31 0.31 0.31 0.31 0.17 0.05 0.06 0.05	0.70 0.96 0.70 0.70 0.44 0.48 0.73 0.48	1.11 1.60 1.11 1.11 0.86 0.66 1.16 0.66 0.66	0.20 0.20 0.20 0.20 0.16 0.03 0.03 0.03	2.69 2.82 2.69 2.69 1.09 0.73 0.86 0.73 0.73	1.41 1.50 1.41 1.41 0.70 0.03 0.11 0.03 0.03	5.40 5.42 5.40 5.40 2.29 3.17 3.19 3.17 3.17
RTC Market 10 Min Spin Long Island (K) 10 Min Spin NYC (J) 10 Min Spin SENY (GHI) 10 Min Spin East (F) 10 Min Spin West (ABCDE) 10 Min Non Synch Long Island (K) 10 Min Non Synch NYC (J) 10 Min Non Synch SENY (GHI) 10 Min Non Synch East (F) 10 Min Non Synch West (ABCDE)	0.78 0.78 0.78 0.78 0.54 0.00 0.00 0.00	1.42 1.46 1.42 1.42 0.72 0.91 0.95 0.91 0.91 0.28	0.88 0.88 0.88 0.46 0.00 0.00 0.00 0.00	0.32 0.32 0.32 0.32 0.11 0.00 0.00 0.00 0.00	0.25 0.26 0.25 0.25 0.15 0.03 0.04 0.03 0.03 0.03	0.31 0.31 0.31 0.31 0.17 0.05 0.06 0.05 0.05	0.70 0.96 0.70 0.70 0.44 0.48 0.73 0.48 0.48	1.11 1.60 1.11 1.11 0.86 0.66 1.16 0.66 0.66 0.61	0.20 0.20 0.20 0.20 0.16 0.03 0.03 0.03 0.03	2.69 2.82 2.69 2.69 1.09 0.73 0.86 0.73 0.73 0.38	1.41 1.50 1.41 1.41 0.70 0.03 0.11 0.03 0.03 0.01	5.40 5.42 5.40 5.40 2.29 3.17 3.19 3.17 0.76
RTC Market 10 Min Spin Long Island (K) 10 Min Spin NYC (J) 10 Min Spin SENY (GHI) 10 Min Spin East (F) 10 Min Spin West (ABCDE) 10 Min Non Synch Long Island (K) 10 Min Non Synch NYC (J) 10 Min Non Synch SENY (GHI) 10 Min Non Synch East (F) 10 Min Non Synch West (ABCDE) 30 Min Long Island (K)	0.78 0.78 0.78 0.78 0.54 0.00 0.00 0.00 0.00	1.42 1.46 1.42 1.42 0.72 0.91 0.95 0.91 0.91 0.28 0.01	0.88 0.88 0.88 0.46 0.00 0.00 0.00 0.00	0.32 0.32 0.32 0.32 0.11 0.00 0.00 0.00 0.00 0.00	0.25 0.26 0.25 0.25 0.15 0.03 0.04 0.03 0.03 0.03 0.03	0.31 0.31 0.31 0.37 0.17 0.05 0.06 0.05 0.05 0.05	0.70 0.96 0.70 0.70 0.44 0.48 0.73 0.48 0.48 0.37	1.11 1.60 1.11 1.11 0.86 0.66 1.16 0.66 0.66 0.61	0.20 0.20 0.20 0.20 0.16 0.03 0.03 0.03 0.03 0.03	2.69 2.82 2.69 2.69 1.09 0.73 0.86 0.73 0.73 0.38	1.41 1.50 1.41 1.41 0.70 0.03 0.11 0.03 0.03 0.01 0.01	5.40 5.42 5.40 5.40 2.29 3.17 3.19 3.17 0.76 0.27
RTC Market 10 Min Spin Long Island (K) 10 Min Spin NYC (J) 10 Min Spin SENY (GHI) 10 Min Spin East (F) 10 Min Spin West (ABCDE) 10 Min Non Synch Long Island (K) 10 Min Non Synch NYC (J) 10 Min Non Synch SENY (GHI) 10 Min Non Synch East (F) 10 Min Non Synch West (ABCDE) 30 Min Long Island (K) 30 Min NYC (J)	0.78 0.78 0.78 0.78 0.54 0.00 0.00 0.00 0.00 0.00 0.00	1.42 1.46 1.42 1.42 0.72 0.91 0.95 0.91 0.91 0.28 0.01 0.01	0.88 0.88 0.88 0.46 0.00 0.00 0.00 0.00 0.00	0.32 0.32 0.32 0.32 0.11 0.00 0.00 0.00 0.00 0.00 0.00	0.25 0.26 0.25 0.25 0.15 0.03 0.04 0.03 0.03 0.03 0.03 0.03	0.31 0.31 0.31 0.37 0.17 0.05 0.06 0.05 0.05 0.05 0.05	0.70 0.96 0.70 0.70 0.44 0.48 0.73 0.48 0.48 0.37 0.37	1.11 1.60 1.11 1.11 0.86 0.66 1.16 0.66 0.66 0.61 0.61	0.20 0.20 0.20 0.20 0.16 0.03 0.03 0.03 0.03 0.03	2.69 2.82 2.69 2.69 1.09 0.73 0.86 0.73 0.73 0.38 0.38	1.41 1.50 1.41 1.41 0.70 0.03 0.11 0.03 0.03 0.01 0.01	5.40 5.42 5.40 5.40 2.29 3.17 3.19 3.17 0.76 0.27 0.27
RTC Market 10 Min Spin Long Island (K) 10 Min Spin NYC (J) 10 Min Spin SENY (GHI) 10 Min Spin East (F) 10 Min Spin West (ABCDE) 10 Min Non Synch Long Island (K) 10 Min Non Synch NYC (J) 10 Min Non Synch SENY (GHI) 10 Min Non Synch East (F) 10 Min Non Synch West (ABCDE) 30 Min Non Synch West (ABCDE) 30 Min Long Island (K) 30 Min NYC (J) 30 Min SENY (GHI) 30 Min East (F)	0.78 0.78 0.78 0.78 0.54 0.00 0.00 0.00 0.00 0.00 0.00 0.00 0.00	1.42 1.46 1.42 1.42 0.72 0.91 0.95 0.91 0.91 0.28 0.01 0.01	0.88 0.88 0.88 0.46 0.00 0.00 0.00 0.00 0.00 0.00	0.32 0.32 0.32 0.32 0.11 0.00 0.00 0.00 0.00 0.00 0.00 0.0	0.25 0.26 0.25 0.25 0.15 0.03 0.04 0.03 0.03 0.03 0.03 0.03 0.03	0.31 0.31 0.31 0.17 0.05 0.06 0.05 0.05 0.05 0.05 0.05 0.05	0.70 0.96 0.70 0.70 0.44 0.48 0.73 0.48 0.48 0.37 0.37 0.57	1.11 1.60 1.11 1.11 0.86 0.66 1.16 0.66 0.66 0.61 0.61	0.20 0.20 0.20 0.20 0.16 0.03 0.03 0.03 0.03 0.03 0.03	2.69 2.82 2.69 2.69 1.09 0.73 0.86 0.73 0.73 0.38 0.38	1.41 1.50 1.41 1.41 0.70 0.03 0.11 0.03 0.03 0.01 0.01 0.01	5.40 5.42 5.40 5.40 2.29 3.17 3.19 3.17 0.76 0.27 0.27 0.27 0.27
RTC Market 10 Min Spin Long Island (K) 10 Min Spin NYC (J) 10 Min Spin SENY (GHI) 10 Min Spin East (F) 10 Min Spin West (ABCDE) 10 Min Non Synch Long Island (K) 10 Min Non Synch NYC (J) 10 Min Non Synch SENY (GHI) 10 Min Non Synch East (F) 10 Min Non Synch West (ABCDE) 30 Min Long Island (K) 30 Min NYC (J) 30 Min SENY (GHI)	0.78 0.78 0.78 0.78 0.54 0.00 0.00 0.00 0.00 0.00 0.00 0.00 0.00	1.42 1.46 1.42 1.42 0.72 0.91 0.95 0.91 0.91 0.28 0.01 0.01 0.01	0.88 0.88 0.88 0.46 0.00 0.00 0.00 0.00 0.00 0.00 0.00	0.32 0.32 0.32 0.32 0.11 0.00 0.00 0.00 0.00 0.00 0.00 0.0	0.25 0.26 0.25 0.25 0.15 0.03 0.04 0.03 0.03 0.03 0.03 0.03 0.03	0.31 0.31 0.31 0.37 0.05 0.06 0.05 0.05 0.05 0.05 0.05 0.05	0.70 0.96 0.70 0.70 0.44 0.48 0.73 0.48 0.48 0.37 0.37 0.57	1.11 1.60 1.11 1.11 0.86 0.66 1.16 0.66 0.61 0.61 0.61 0.61	0.20 0.20 0.20 0.20 0.16 0.03 0.03 0.03 0.03 0.03 0.03 0.03	2.69 2.82 2.69 2.69 1.09 0.73 0.86 0.73 0.73 0.38 0.38	1.41 1.50 1.41 1.41 0.70 0.03 0.11 0.03 0.01 0.01 0.01	5.40 5.42 5.40 5.40 2.29 3.17 3.19 3.17 0.76 0.27 0.27 0.27

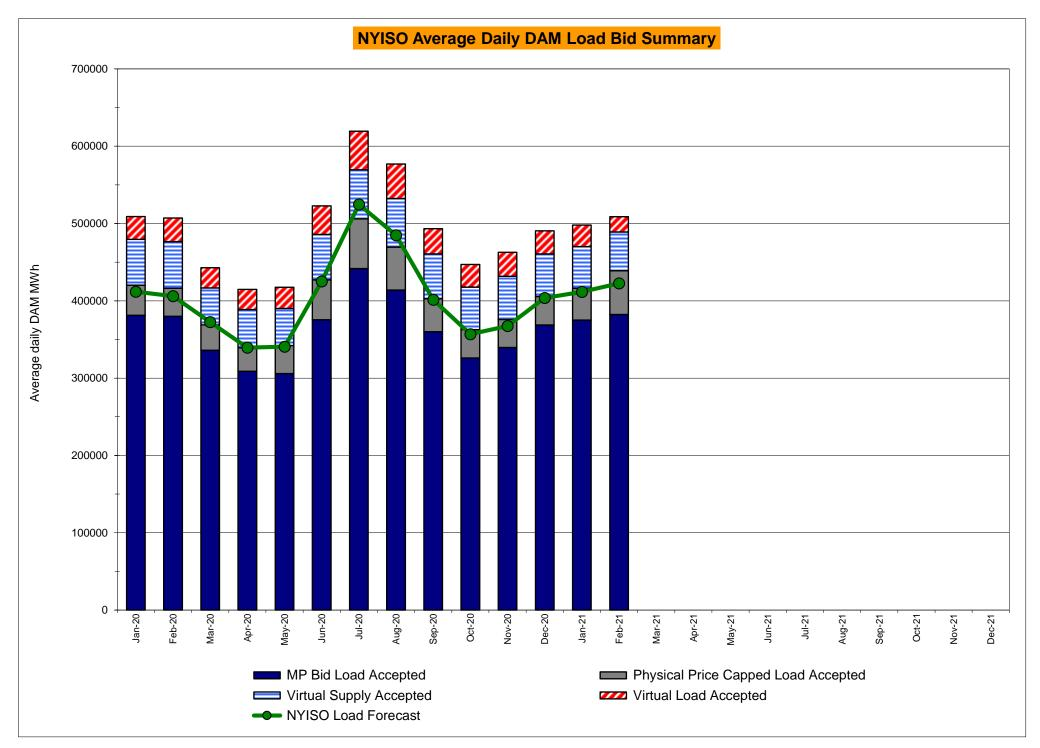
NYISO Markets Ancillary Services Statistics - Unweighted Price (\$/MWH) - RT

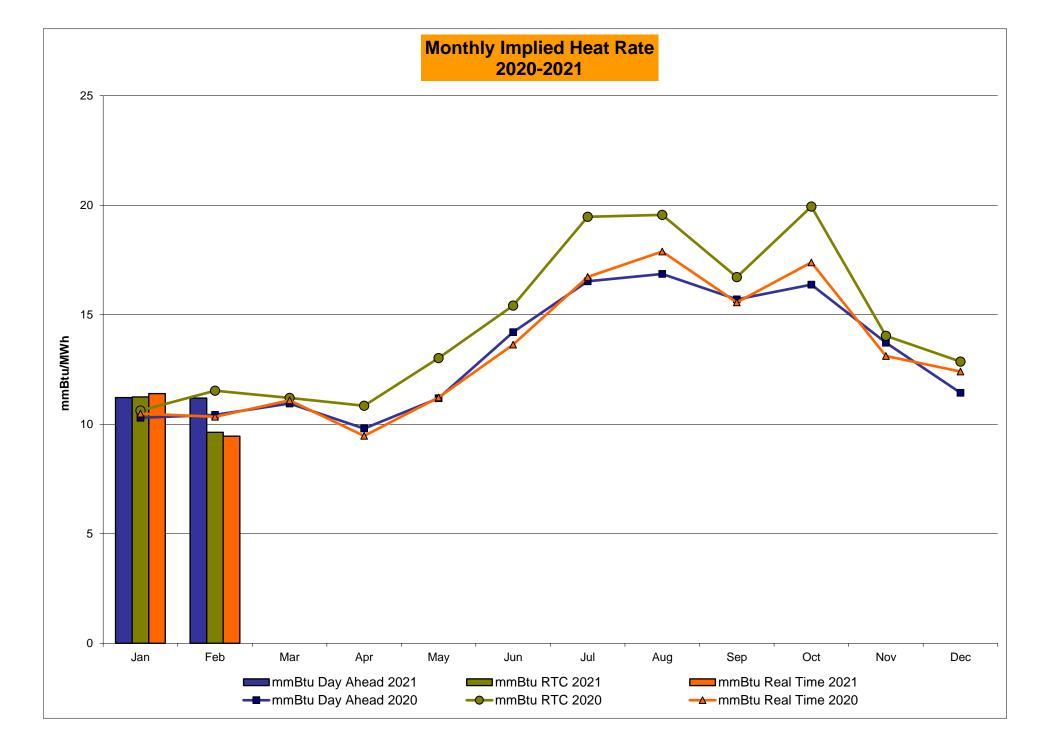
2021 Real Time Market	<u>January</u>	<u>February</u>	<u>March</u>	<u>April</u>	<u>May</u>	<u>June</u>	<u>July</u>	<u>August</u>	September	October	November	December
10 Min Spin Long Island (K)	3.75	2.96										
10 Min Spin NYC (J)	3.75	2.96										
10 Min Spin SENY (GHI)	3.75	2.96										
10 Min Spin East (F)	3.75	2.96										
10 Min Spin West (ABCDE)	2.64	2.03										
10 Min Non Synch Long Island (K)	1.13	0.02										
10 Min Non Synch NYC (J)	1.13	0.02										
10 Min Non Synch SENY (GHI)	1.13	0.02										
10 Min Non Synch East (F)	1.13	0.02										
10 Min Non Synch West (ABCDE)	0.40	0.00										
30 Min Long Island (K)	0.05	0.00										
30 Min NYC (J)	0.05	0.00										
30 Min SENY (GHI)	0.05	0.00										
30 Min East (F)	0.05	0.00										
30 Min West (ABCDE)	0.05	0.00										
Regulation	7.39	9.17										
NYCA Regulation Movement	0.12	0.12										
•												
<u>2020</u>	<u>January</u>	<u>February</u>	<u>March</u>	<u>April</u>	<u>May</u>	<u>June</u>	<u>July</u>	<u>August</u>	<u>September</u>	<u>October</u>	<u>November</u>	<u>December</u>
2020 Real Time Market	·			- -				_	·			
Real Time Market 10 Min Spin Long Island (K)	1.42	0.98	1.62	0.82	0.61	0.55	0.72	1.23	0.34	2.48	2.20	6.80
Real Time Market 10 Min Spin Long Island (K) 10 Min Spin NYC (J)	1.42 1.42	0.98 0.98	1.62 1.62	0.82 0.82	0.61 0.63	0.55 0.56	0.72 0.90	1.23 1.77	0.34 0.34	2.48 2.53	2.20 2.28	6.80 6.84
Real Time Market 10 Min Spin Long Island (K) 10 Min Spin NYC (J) 10 Min Spin SENY (GHI)	1.42 1.42 1.42	0.98 0.98 0.98	1.62 1.62 1.62	0.82 0.82 0.82	0.61 0.63 0.61	0.55 0.56 0.55	0.72 0.90 0.72	1.23 1.77 1.23	0.34 0.34 0.34	2.48 2.53 2.48	2.20 2.28 2.20	6.80 6.84 6.80
Real Time Market 10 Min Spin Long Island (K) 10 Min Spin NYC (J) 10 Min Spin SENY (GHI) 10 Min Spin East (F)	1.42 1.42 1.42 1.42	0.98 0.98 0.98 0.98	1.62 1.62 1.62 1.62	0.82 0.82 0.82 0.82	0.61 0.63 0.61 0.61	0.55 0.56 0.55 0.55	0.72 0.90 0.72 0.72	1.23 1.77 1.23 1.23	0.34 0.34 0.34 0.34	2.48 2.53 2.48 2.48	2.20 2.28 2.20 2.20	6.80 6.84 6.80 6.80
Real Time Market 10 Min Spin Long Island (K) 10 Min Spin NYC (J) 10 Min Spin SENY (GHI) 10 Min Spin East (F) 10 Min Spin West (ABCDE)	1.42 1.42 1.42 1.42 1.05	0.98 0.98 0.98 0.98 0.81	1.62 1.62 1.62 1.62 1.11	0.82 0.82 0.82 0.82 0.55	0.61 0.63 0.61 0.61 0.50	0.55 0.56 0.55 0.55 0.44	0.72 0.90 0.72 0.72 0.58	1.23 1.77 1.23 1.23 1.08	0.34 0.34 0.34 0.34 0.26	2.48 2.53 2.48 2.48 1.28	2.20 2.28 2.20 2.20 1.38	6.80 6.84 6.80 6.80 3.05
Real Time Market 10 Min Spin Long Island (K) 10 Min Spin NYC (J) 10 Min Spin SENY (GHI) 10 Min Spin East (F) 10 Min Spin West (ABCDE) 10 Min Non Synch Long Island (K)	1.42 1.42 1.42 1.42 1.05 0.00	0.98 0.98 0.98 0.98 0.81 0.06	1.62 1.62 1.62 1.62 1.11 0.00	0.82 0.82 0.82 0.82 0.55 0.00	0.61 0.63 0.61 0.61 0.50 0.04	0.55 0.56 0.55 0.55 0.44 0.11	0.72 0.90 0.72 0.72 0.58 0.45	1.23 1.77 1.23 1.23 1.08 0.52	0.34 0.34 0.34 0.34 0.26 0.04	2.48 2.53 2.48 2.48 1.28 0.78	2.20 2.28 2.20 2.20 1.38 0.13	6.80 6.84 6.80 6.80 3.05 3.57
Real Time Market 10 Min Spin Long Island (K) 10 Min Spin NYC (J) 10 Min Spin SENY (GHI) 10 Min Spin East (F) 10 Min Spin West (ABCDE) 10 Min Non Synch Long Island (K) 10 Min Non Synch NYC (J)	1.42 1.42 1.42 1.42 1.05 0.00 0.00	0.98 0.98 0.98 0.98 0.81 0.06	1.62 1.62 1.62 1.62 1.11 0.00 0.00	0.82 0.82 0.82 0.82 0.55 0.00	0.61 0.63 0.61 0.61 0.50 0.04	0.55 0.56 0.55 0.55 0.44 0.11	0.72 0.90 0.72 0.72 0.58 0.45 0.63	1.23 1.77 1.23 1.23 1.08 0.52 1.06	0.34 0.34 0.34 0.34 0.26 0.04	2.48 2.53 2.48 2.48 1.28 0.78 0.83	2.20 2.28 2.20 2.20 1.38 0.13 0.21	6.80 6.84 6.80 6.80 3.05 3.57 3.60
Real Time Market 10 Min Spin Long Island (K) 10 Min Spin NYC (J) 10 Min Spin SENY (GHI) 10 Min Spin East (F) 10 Min Spin West (ABCDE) 10 Min Non Synch Long Island (K) 10 Min Non Synch NYC (J) 10 Min Non Synch SENY (GHI)	1.42 1.42 1.42 1.42 1.05 0.00 0.00	0.98 0.98 0.98 0.98 0.81 0.06 0.06	1.62 1.62 1.62 1.62 1.11 0.00 0.00 0.00	0.82 0.82 0.82 0.82 0.55 0.00 0.00	0.61 0.63 0.61 0.61 0.50 0.04 0.07	0.55 0.56 0.55 0.55 0.44 0.11 0.12	0.72 0.90 0.72 0.72 0.58 0.45 0.63 0.45	1.23 1.77 1.23 1.23 1.08 0.52 1.06 0.52	0.34 0.34 0.34 0.34 0.26 0.04 0.04	2.48 2.53 2.48 2.48 1.28 0.78 0.83 0.78	2.20 2.28 2.20 2.20 1.38 0.13 0.21 0.13	6.80 6.84 6.80 6.80 3.05 3.57 3.60 3.57
Real Time Market 10 Min Spin Long Island (K) 10 Min Spin NYC (J) 10 Min Spin SENY (GHI) 10 Min Spin East (F) 10 Min Spin West (ABCDE) 10 Min Non Synch Long Island (K) 10 Min Non Synch NYC (J) 10 Min Non Synch SENY (GHI) 10 Min Non Synch East (F)	1.42 1.42 1.42 1.42 1.05 0.00 0.00 0.00	0.98 0.98 0.98 0.98 0.81 0.06 0.06 0.06	1.62 1.62 1.62 1.62 1.11 0.00 0.00 0.00	0.82 0.82 0.82 0.82 0.55 0.00 0.00 0.00	0.61 0.63 0.61 0.61 0.50 0.04 0.07 0.04	0.55 0.56 0.55 0.55 0.44 0.11 0.12 0.11	0.72 0.90 0.72 0.72 0.58 0.45 0.63 0.45	1.23 1.77 1.23 1.23 1.08 0.52 1.06 0.52 0.52	0.34 0.34 0.34 0.34 0.26 0.04 0.04	2.48 2.53 2.48 2.48 1.28 0.78 0.83 0.78 0.78	2.20 2.28 2.20 2.20 1.38 0.13 0.21 0.13 0.13	6.80 6.84 6.80 6.80 3.05 3.57 3.60 3.57
Real Time Market 10 Min Spin Long Island (K) 10 Min Spin NYC (J) 10 Min Spin SENY (GHI) 10 Min Spin East (F) 10 Min Spin West (ABCDE) 10 Min Non Synch Long Island (K) 10 Min Non Synch NYC (J) 10 Min Non Synch SENY (GHI) 10 Min Non Synch East (F) 10 Min Non Synch West (ABCDE)	1.42 1.42 1.42 1.42 1.05 0.00 0.00 0.00 0.00	0.98 0.98 0.98 0.98 0.81 0.06 0.06 0.06 0.06	1.62 1.62 1.62 1.62 1.11 0.00 0.00 0.00 0.00	0.82 0.82 0.82 0.82 0.55 0.00 0.00 0.00 0.00	0.61 0.63 0.61 0.61 0.50 0.04 0.07 0.04 0.04	0.55 0.56 0.55 0.55 0.44 0.11 0.12 0.11 0.11	0.72 0.90 0.72 0.72 0.58 0.45 0.63 0.45 0.45 0.37	1.23 1.77 1.23 1.23 1.08 0.52 1.06 0.52 0.52 0.47	0.34 0.34 0.34 0.34 0.26 0.04 0.04 0.04	2.48 2.53 2.48 2.48 1.28 0.78 0.83 0.78 0.78 0.33	2.20 2.28 2.20 2.20 1.38 0.13 0.21 0.13 0.13 0.08	6.80 6.84 6.80 6.80 3.05 3.57 3.60 3.57 3.57
Real Time Market 10 Min Spin Long Island (K) 10 Min Spin NYC (J) 10 Min Spin SENY (GHI) 10 Min Spin East (F) 10 Min Spin West (ABCDE) 10 Min Non Synch Long Island (K) 10 Min Non Synch NYC (J) 10 Min Non Synch SENY (GHI) 10 Min Non Synch East (F) 10 Min Non Synch West (ABCDE) 30 Min Long Island (K)	1.42 1.42 1.42 1.42 1.05 0.00 0.00 0.00 0.00 0.00	0.98 0.98 0.98 0.98 0.81 0.06 0.06 0.06 0.06	1.62 1.62 1.62 1.62 1.11 0.00 0.00 0.00 0.00 0.00 0.00	0.82 0.82 0.82 0.82 0.55 0.00 0.00 0.00 0.00 0.00	0.61 0.63 0.61 0.61 0.50 0.04 0.07 0.04 0.04 0.04	0.55 0.56 0.55 0.55 0.44 0.11 0.12 0.11 0.11 0.10 0.10	0.72 0.90 0.72 0.72 0.58 0.45 0.63 0.45 0.45 0.37	1.23 1.77 1.23 1.23 1.08 0.52 1.06 0.52 0.52 0.47 0.46	0.34 0.34 0.34 0.26 0.04 0.04 0.04 0.04 0.04	2.48 2.53 2.48 2.48 1.28 0.78 0.83 0.78 0.78 0.33 0.28	2.20 2.28 2.20 2.20 1.38 0.13 0.21 0.13 0.013 0.08 0.01	6.80 6.84 6.80 6.80 3.05 3.57 3.60 3.57 0.70 0.17
Real Time Market 10 Min Spin Long Island (K) 10 Min Spin NYC (J) 10 Min Spin SENY (GHI) 10 Min Spin East (F) 10 Min Spin West (ABCDE) 10 Min Non Synch Long Island (K) 10 Min Non Synch NYC (J) 10 Min Non Synch SENY (GHI) 10 Min Non Synch East (F) 10 Min Non Synch West (ABCDE) 30 Min Long Island (K) 30 Min NYC (J)	1.42 1.42 1.42 1.42 1.05 0.00 0.00 0.00 0.00 0.00 0.00	0.98 0.98 0.98 0.98 0.81 0.06 0.06 0.06 0.06 0.00	1.62 1.62 1.62 1.62 1.11 0.00 0.00 0.00 0.00 0.00 0.00 0.0	0.82 0.82 0.82 0.82 0.55 0.00 0.00 0.00 0.00 0.00 0.00	0.61 0.63 0.61 0.61 0.50 0.04 0.07 0.04 0.04 0.04 0.04	0.55 0.56 0.55 0.55 0.44 0.11 0.12 0.11 0.11 0.10 0.10	0.72 0.90 0.72 0.72 0.58 0.45 0.63 0.45 0.45 0.37 0.37	1.23 1.77 1.23 1.23 1.08 0.52 1.06 0.52 0.52 0.47 0.46 0.75	0.34 0.34 0.34 0.26 0.04 0.04 0.04 0.04 0.04 0.04	2.48 2.53 2.48 2.48 1.28 0.78 0.83 0.78 0.78 0.33 0.28	2.20 2.28 2.20 2.20 1.38 0.13 0.21 0.13 0.13 0.08 0.01	6.80 6.84 6.80 6.80 3.05 3.57 3.60 3.57 0.70 0.17
Real Time Market 10 Min Spin Long Island (K) 10 Min Spin NYC (J) 10 Min Spin SENY (GHI) 10 Min Spin East (F) 10 Min Spin West (ABCDE) 10 Min Non Synch Long Island (K) 10 Min Non Synch NYC (J) 10 Min Non Synch SENY (GHI) 10 Min Non Synch East (F) 10 Min Non Synch West (ABCDE) 30 Min Non Synch West (ABCDE) 30 Min Long Island (K) 30 Min NYC (J) 30 Min SENY (GHI)	1.42 1.42 1.42 1.42 1.05 0.00 0.00 0.00 0.00 0.00 0.00 0.00	0.98 0.98 0.98 0.98 0.81 0.06 0.06 0.06 0.06 0.00 0.00	1.62 1.62 1.62 1.62 1.11 0.00 0.00 0.00 0.00 0.00 0.00 0.0	0.82 0.82 0.82 0.82 0.55 0.00 0.00 0.00 0.00 0.00 0.00 0.0	0.61 0.63 0.61 0.61 0.50 0.04 0.07 0.04 0.04 0.04 0.04 0.04 0.0	0.55 0.56 0.55 0.55 0.44 0.11 0.12 0.11 0.11 0.10 0.10 0.10	0.72 0.90 0.72 0.72 0.58 0.45 0.63 0.45 0.45 0.37 0.37 0.52 0.37	1.23 1.77 1.23 1.23 1.08 0.52 1.06 0.52 0.52 0.47 0.46 0.75 0.46	0.34 0.34 0.34 0.34 0.26 0.04 0.04 0.04 0.04 0.04 0.04 0.04	2.48 2.53 2.48 2.48 1.28 0.78 0.83 0.78 0.78 0.33 0.28 0.28	2.20 2.28 2.20 2.20 1.38 0.13 0.21 0.13 0.13 0.08 0.01 0.01	6.80 6.84 6.80 6.80 3.05 3.57 3.60 3.57 0.70 0.17 0.17
Real Time Market 10 Min Spin Long Island (K) 10 Min Spin NYC (J) 10 Min Spin SENY (GHI) 10 Min Spin East (F) 10 Min Spin West (ABCDE) 10 Min Non Synch Long Island (K) 10 Min Non Synch NYC (J) 10 Min Non Synch SENY (GHI) 10 Min Non Synch East (F) 10 Min Non Synch West (ABCDE) 30 Min Non Synch West (ABCDE) 30 Min Seny (GHI) 30 Min SENY (GHI)	1.42 1.42 1.42 1.42 1.05 0.00 0.00 0.00 0.00 0.00 0.00 0.00	0.98 0.98 0.98 0.98 0.81 0.06 0.06 0.06 0.06 0.00 0.00 0.00	1.62 1.62 1.62 1.62 1.11 0.00 0.00 0.00 0.00 0.00 0.00 0.0	0.82 0.82 0.82 0.82 0.55 0.00 0.00 0.00 0.00 0.00 0.00 0.0	0.61 0.63 0.61 0.61 0.50 0.04 0.07 0.04 0.04 0.04 0.04 0.04 0.04 0.04	0.55 0.56 0.55 0.55 0.44 0.11 0.12 0.11 0.11 0.10 0.10 0.10	0.72 0.90 0.72 0.72 0.58 0.45 0.63 0.45 0.45 0.37 0.37 0.52 0.37	1.23 1.77 1.23 1.23 1.08 0.52 1.06 0.52 0.52 0.47 0.46 0.75 0.46 0.46	0.34 0.34 0.34 0.26 0.04 0.04 0.04 0.04 0.04 0.04 0.04 0.04 0.04	2.48 2.53 2.48 2.48 1.28 0.78 0.83 0.78 0.78 0.33 0.28 0.28	2.20 2.28 2.20 2.20 1.38 0.13 0.21 0.13 0.08 0.01 0.01 0.01	6.80 6.84 6.80 6.80 3.05 3.57 3.60 3.57 0.70 0.17 0.17
Real Time Market 10 Min Spin Long Island (K) 10 Min Spin NYC (J) 10 Min Spin SENY (GHI) 10 Min Spin East (F) 10 Min Spin West (ABCDE) 10 Min Non Synch Long Island (K) 10 Min Non Synch NYC (J) 10 Min Non Synch SENY (GHI) 10 Min Non Synch East (F) 10 Min Non Synch West (ABCDE) 30 Min Non Synch West (ABCDE) 30 Min Long Island (K) 30 Min NYC (J) 30 Min SENY (GHI) 30 Min East (F) 30 Min West (ABCDE)	1.42 1.42 1.42 1.42 1.05 0.00 0.00 0.00 0.00 0.00 0.00 0.00	0.98 0.98 0.98 0.98 0.81 0.06 0.06 0.06 0.00 0.00 0.00 0.00	1.62 1.62 1.62 1.62 1.11 0.00 0.00 0.00 0.00 0.00 0.00 0.0	0.82 0.82 0.82 0.82 0.55 0.00 0.00 0.00 0.00 0.00 0.00 0.0	0.61 0.63 0.61 0.61 0.50 0.04 0.07 0.04 0.04 0.04 0.04 0.04 0.0	0.55 0.56 0.55 0.55 0.44 0.11 0.12 0.11 0.11 0.10 0.10 0.10 0.10	0.72 0.90 0.72 0.72 0.58 0.45 0.63 0.45 0.37 0.37 0.37 0.37	1.23 1.77 1.23 1.23 1.08 0.52 1.06 0.52 0.52 0.47 0.46 0.75 0.46 0.46	0.34 0.34 0.34 0.26 0.04 0.04 0.04 0.04 0.04 0.04 0.04 0.04 0.04 0.04	2.48 2.53 2.48 2.48 1.28 0.78 0.83 0.78 0.33 0.28 0.28 0.28 0.28 0.28 0.28	2.20 2.28 2.20 2.20 1.38 0.13 0.21 0.13 0.08 0.01 0.01 0.01 0.01	6.80 6.84 6.80 6.80 3.05 3.57 3.60 3.57 0.70 0.17 0.17 0.17
Real Time Market 10 Min Spin Long Island (K) 10 Min Spin NYC (J) 10 Min Spin SENY (GHI) 10 Min Spin East (F) 10 Min Spin West (ABCDE) 10 Min Non Synch Long Island (K) 10 Min Non Synch NYC (J) 10 Min Non Synch SENY (GHI) 10 Min Non Synch East (F) 10 Min Non Synch West (ABCDE) 30 Min Non Synch West (ABCDE) 30 Min Seny (GHI) 30 Min SENY (GHI)	1.42 1.42 1.42 1.42 1.05 0.00 0.00 0.00 0.00 0.00 0.00 0.00	0.98 0.98 0.98 0.98 0.81 0.06 0.06 0.06 0.06 0.00 0.00 0.00	1.62 1.62 1.62 1.62 1.11 0.00 0.00 0.00 0.00 0.00 0.00 0.0	0.82 0.82 0.82 0.82 0.55 0.00 0.00 0.00 0.00 0.00 0.00 0.0	0.61 0.63 0.61 0.61 0.50 0.04 0.07 0.04 0.04 0.04 0.04 0.04 0.04 0.04	0.55 0.56 0.55 0.55 0.44 0.11 0.12 0.11 0.11 0.10 0.10 0.10	0.72 0.90 0.72 0.72 0.58 0.45 0.63 0.45 0.45 0.37 0.37 0.52 0.37	1.23 1.77 1.23 1.23 1.08 0.52 1.06 0.52 0.52 0.47 0.46 0.75 0.46 0.46	0.34 0.34 0.34 0.26 0.04 0.04 0.04 0.04 0.04 0.04 0.04 0.04 0.04	2.48 2.53 2.48 2.48 1.28 0.78 0.83 0.78 0.78 0.33 0.28 0.28	2.20 2.28 2.20 2.20 1.38 0.13 0.21 0.13 0.08 0.01 0.01 0.01	6.80 6.84 6.80 6.80 3.05 3.57 3.60 3.57 0.70 0.17 0.17

NYISO In City Energy Mitigation - AMP (NYC Zone) 2020 - 2021 Percentage of committed unit-hours mitigated

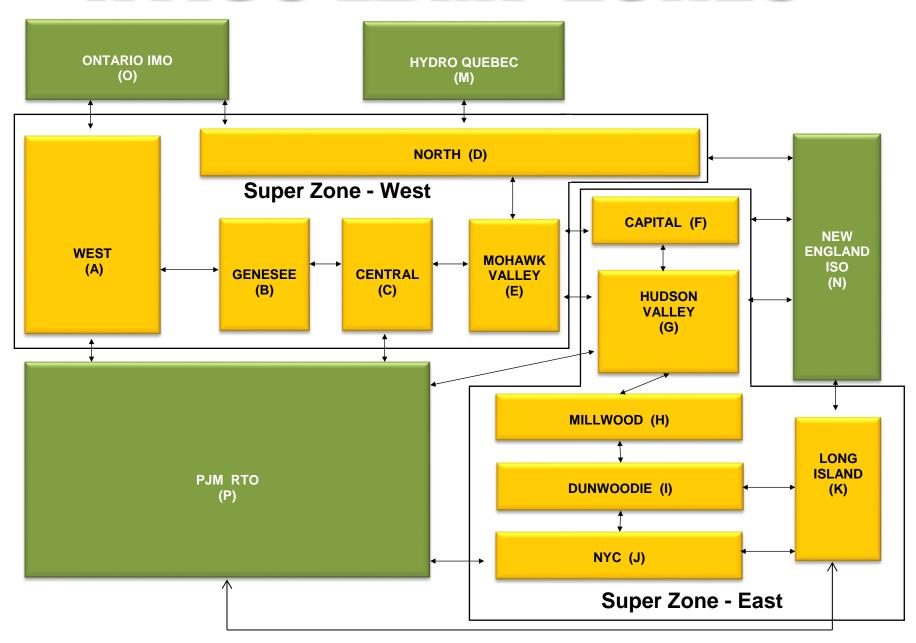








NYISO LBMP ZONES



Market Mitigation and Analysis Prepared: 3/8/2021 12:24 PM

Billing Codes for Chart C

Chart - C Category Name	Billing Code	Billing Category Name
Bid Production Cost Guarantee Balancing	81203	Balancing NYISO Bid Production Cost Guarantee - Internal Units
Bid Production Cost Guarantee Balancing	81204	Balancing NYISO Bid Production Cost Guarantee - External Units
Bid Production Cost Guarantee Balancing	81205	Balancing NYISO Bid Production Cost Guarantee Expenditure due to Curtailed Imports
Bid Production Cost Guarantee Balancing	81208	Balancing NYISO Bid Production Cost Guarantee - Internal Units
Bid Production Cost Guarantee Balancing	81209	Balancing NYISO Bid Production Cost Guarantee - External Units
Bid Production Cost Guarantee Balancing	81213	Balancing NYISO Bid Production Cost Guarantee Expenditure due to Curtailed Imports
Bid Production Cost Guarantee DAM	81201	DAM NYISO Bid Production Cost Guarantee - Internal Units
Bid Production Cost Guarantee DAM	84001	EDRP/SCR Demand Response - Local
Bid Production Cost Guarantee DAM	84101	EDRP/SCR Demand Response - NYISO Wide
Bid Production Cost Guarantee DAM	81401	DAM Price Responsive Load Program
Bid Production Cost Guarantee DAM	81202	DAM NYISO Bid Production Cost Guarantee - External Units
Bid Production Cost Guarantee DAM	81206	DAM NYISO Bid Production Cost Guarantee - Internal Units
Bid Production Cost Guarantee DAM	81207	DAM NYISO Bid Production Cost Guarantee - External Units
Bid Production Cost Guarantee DAM Virtual	81501	DAM Virtual Bid Production Cost Guarantee
DAM Contract Balancing	81315	DAM Contract Balancing
DAM Contract Balancing	81317	DAM Contract Balancing
Local Reliability Balancing	81002	Balancing Local Reliability Bid Production Cost Guarantee
Local Reliability Balancing	83901	Margin Restoration (MOB) Revenue
Local Reliability DAM	81001	DAM Local Reliability Bid Production Cost Guarantee
NYISO Cost of Operations	80901	NYISO Cost Of Operations
NYISO Cost of Operations	80902	NYISO Cost Of Operations
NYISO Cost of Operations	83501	NYISO Cost Of Operations
NYISO Cost of Operations	83502	NYISO Cost Of Operations
Residuals Balancing	81302	Balancing Market Energy Residual
Residuals Balancing	81304	Balancing Market Loss Residual
Residuals Balancing	81305	Balancing Market Congestion Balancing
Residuals Balancing	81306	Emergency Energy Purchases
Residuals Balancing	81307	Emergency Energy Sales
Residuals Balancing	81309	Balancing Market Energy Residual
Residuals Balancing	81311	Balancing Market Loss Residual
Residuals Balancing	81312	Balancing Market Congestion Balancing
Residuals Balancing	81313	Emergency Energy Purchases
Residuals Balancing	81314	Emergency Energy Sales
Residuals DAM	81301	Day Ahead Market Energy Residual
Residuals DAM	81303	Day Ahead Market Loss Residual
Residuals DAM	81308	Day Ahead Market Energy Residual
Residuals DAM	81310	Day Ahead Market Loss Residual

Market Mitigation and Analysis Prepared: 3/8/2021 12:24 PM

Our mission, in collaboration with our stakeholders, is to serve the public interest and provide benefit to consumers by:

- Maintaining and enhancing regional reliability
- Operating open, fair and competitive wholesale electricity markets
- Planning the power system for the future
- Providing factual information to policymakers, stakeholders and investors in the power system



